
2012

Consolidated Annual Performance Evaluation Report



Prepared by:

City of Rapid City
Community Development
Division
300 6th St.
Rapid City, South Dakota 57701
(605) 394-4181
Barbara.garcia@rcgov.org

Table of Contents

Executive Summary	7
CR-05 Goals & Outcomes	10
Table 1: Income of CDBG Beneficiaries	12
Table 2: Annual Action Plan FY2012	13
Assessment on the Use of Funds to Meet Highest Priorities Narrative	16
Table 3: 5 Year Consolidated Plan Priorities Goals 2008-2012	17
CR-10 Racial & Ethnic Composition of Families Assisted	35
Table 4: Racial & Ethnic Status of Families Assisted	36
Table 5: 2008-2012 CDBG Beneficiaries by Racial/Ethnic Category	38
CR-15 Resources & Investments	40
Table 6: Resources Made Available	40
Table 7: Geographic Distribution & Location of Investment	49
Map 1: Corporate Limits of Rapid City	53
Map 2: Geographic Location of Investment	54
Graphic Location Narrative	54
Leverage & Match Narrative	55
Table 8: Total Funds Leveraged FY2012	55
Table 9: Leveraged Funds by Project	56
CR-20 Affordable Housing	57
Overview	57
Table 10: Housing Accomplishments 2008-2012	58
Progress in Providing Section 215 Affordable Housing for Rental/Owner Households	61
Goals, Outcomes & Problems encountered in Meeting Goals	62
Household Accomplishments by Race/Ethnicity	63
Table 11: 2008-2012 CDBG Beneficiaries y Race/Ethnicity Category	63
CR-25 Homeless & Other Special Needs	65
Overview	65
Outreach to Homeless & Assessment of Individual Needs	65
Addressing Emergency Shelter & Transitional Housing Needs of Homeless	65
Homeless Services for Transition to Permanent Housing & Independent Living	65

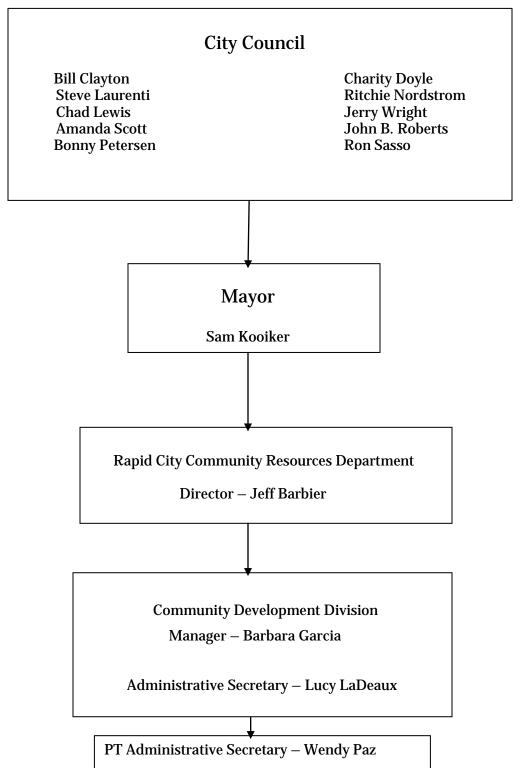
	Shortening Period of Homelessness	66
	Facilitating Access to Affordable Housing	66
	Preventing Repeat Homelessness	67
	Helping Low-Income People Avoid Homelessness	67
	Persons Receiving Public/Private Assistance	69
С	R-30 Public Housing	71
	Actions Taken to Address the Needs of Public Housing	71
	Actions Taken to Encourage Public Housing Residents to Become More Involved in Management Participated in Homeownership	
	Actions Taken to Provide Assistance to Troubled PHA's	71
С	R-35 Other Actions	72
	Barriers to Affordable Housing (SP-55 & AP-75)	72
	Obstacles to Meeting Underserved Needs (AP-85)	78
	Lead-Based Paint Hazards (SP-65 & AP-85)	79
	Anti-Poverty Strategy (SP-70 & AP-85)	79
	Institutional Structure (SP-40 & AP-85)	81
	Enhance Coordination (PR-15 & AP-85)	82
	Fair Housing	83
	Impediments to Fair Housing Choice	83
С	R-40 Monitoring	86
	Monitoring Findings	87
	Minority Business Outreach	88
	Comprehensive Planning Requirements	88
Р	ublic Participation	88
С	R-45 CDBG Grantees	89
	Activities & Strategies Making an Impact	89
	Barriers & Issues - Negative Impact on Progress for Making Changes	89
	Brownfields	91

Appendices

- A. SF 424
- B. Certifications
- C. HUD Reports
- D. SF40 Community Partners Listing Addendum
- E. Citizen Participation Plan
- F. Public Ads & Comments
- G. Council Action
- H. Glossary of Terms

CITY OF RAPID CITY

Community Development Division



Executive Summary

The U.S. Department of Housing and Urban Development's (HUD) Community Development Block Grant Program (CDBG) is a flexible program that provides Rapid City with resources to address a wide range of unique community development needs. The CDBG program is authorized under Title 1 of the Housing and Community Development Act of 1974, Public Law 93-383, as amended; 42 U.S.C.-5301 et seq., and provides annual grants on a formula basis to entitled cities and counties to develop viable urban communities by providing decent housing and a suitable living environment, and by expanding economic opportunities, principally for low-and moderate-income persons. Activities may also be carried out which aid in the prevention or elimination of slums or blight, or certified activities that meet other community development needs having a particular urgency because existing conditions pose a serious and immediate threat to the health or welfare of the community where other financial resources are not available to meet such needs. CDBG funds may not be used for activities that do not meet these broad national objectives. Rapid City, South Dakota has been an entitlement community since 1975.

Fiscal Year 2012 is the fifth year of our five-year Community Development Block Grant Consolidated Plan. Accomplishments reported in this report will include FY 2012, as well as the cumulative results for 2008-2012. The Rapid City Community Development Division, under the supervision of the Community Resources Department, is responsible for preparing the Consolidated Annual Performance and Evaluation Report for the review of the City Council and community.

A training session for CDBG applicants is held in August of each year to review eligible activities, review criteria, HUD requirements for program delivery and City requirements for disbursals, reporting and audits prior to the application period.

Applications are solicited from the Community starting in August and are accepted in the Community Development Division office up to October 1st of each year, unless the 1st falls on a Saturday or Sunday, at which time the deadline is extended to 4 pm on Monday. The City Subsidy Committee meets in October or early November to review applications and forwards their funding recommendations to the City Council. Funding awards are announced in December, public comments are taken for 30 days before going to Council for final approval and submission to HUD by February 15 each year. HUD has 45 days from receipt of the plan for review. Upon approval, HUD notifies the city and funds are usually released by June of the program year. However, Congress often does not release the CDBG approved budget amount until sometime between February and May. Therefore, the City must award funds based on an estimate of our probable award amount. This usually results in the need for the City to execute a major amendment to the plan in order to adjust allocations up or down, depending on the final approved budget. Fiscal year 2012 was no exception. The City based the recommended allocations on an estimate of:

\$430,000.00 in entitlement

- \$ 2,200.00 lease income
- \$ 2,000.00 Revolving Loan Income (from home rehabilitation loan program)
- \$ 52,000.00 Funds reallocated from previous years

Total estimated amount allocated was \$486,200.00.

The final budget approved by Congress for FY 2012 resulted in an 8.4% increase (\$465,934) from the estimated Entitlement amount used in the allocation process submitted to HUD by February 15 of the year. An additional \$4,000 in Revolving Loan Income was received by the City's Neighborhood Restoration Loan program that was available for allocation to that program, increasing the total amount available from all funding sources to \$525,934.00.

The Subsidy Committee determined that the funding increase of \$39,934 should be used to increase the preliminary allocations to the following agencies by:

•	Behavior Management Systems	+\$ 2,871 t	to total \$42,574
•	Volunteers of America – Dakotas	+\$ 1,519 t	to total \$ 6,519
•	Youth & Family Services Counseling	+\$ 1,000 t	to total \$ 5,000
•	Canyon Lake Senior Center	+\$23,358 1	to total \$32,410
•	Neighborhood Restoration Loan Prog.	+\$ 4,000 t	to total \$56,000
•	City Administration	+\$ 7,186 t	to total \$86,800

The plan plus the amendment was approved by City Council and contracts were executed with the Sub-grantees. Programs funded met the high priority goals of the City Five-Year Consolidated Plan and benefited low-to-moderate income people.

PROGRAM AMENDMENTS

Amendment A - A minor amendment to the plan was made to allocate the additional entitlement funds received that exceeded our preliminary estimate. Additional funding was used to increase the funding amount to agencies already identified in the plan. No new projects were added. This minor amendment did not require public comment.

ACCOMPLISHMENTS

FY 2012

The 2012 program year was the final year covered by the 2008-2012 Consolidated Plan goals and the projects' accomplishments helped the City meet or exceed the goals set out in the plan in many of the areas identified as our highest priority needs. HUD requires that at least seventy-one percent (71%) of the persons benefiting from City funded projects utilizing CDBG funds be low-to-moderate income. The City strives to serve no less than ninety percent (90%) low-to-moderate income persons each year. In 2012 almost one hundred percent (97.93%) of FY 2012 expenditures assisted low- and moderate-income persons and households, either directly or on an area basis. Thirty-nine percent (39.33%) of the people assisted, or benefitting from services provided, were minorities, with thirty-two percent (32.4%) being Native American.

Fifty-three (53) households were able to obtain affordable housing. Forty-three percent (43%) of the households were minorities with Native Americans accounting for thirty-eight percent (38%) of those assisted. Eleven (11) households received assistance for purchasing their own

homes; three (3) were moderate income, seven (7) were low-income and one (1) was extremely low-income. Sixteen (16) rental units benefited from rehabilitation that improved energy efficiency and livability for extremely low-income households. Five percent (5%) of the households assisted were Hispanic, with one being of Black/African American descent and the remaining households of Native American/Alaskan Native descent.

FY 2008-2012

In the last three years of the Five Year Consolidated Plan we raised the percentage of extremely low-income people assisted from an average of 20% to over 80%. Over the five years 96% of the CDBG funds went to low-to moderate-income people, with four of the years having 99% of the funding assist only low-to moderate-income people.

Housing

We exceeded our goals in almost all of the housing categories in spite of the housing collapse and economic downturn, which hit our area later than the rest of the country, causing a slow down here for the non-profit housing agencies just in the last two years.

The statistics show that Community Development Block Grant funds were used to help three hundred eighty-eight (388) households secure affordable housing, with seventeen (17), or 4.4% of the households being Hispanic. Thirty-one percent (31%) of the households were minorities with twenty-five percent (25%) being Native American /Alaskan Natives.

Non-housing services

Non-housing services were provided to 244,932 people and 260 households. Native American/Alaskan Natives made up the largest group of minorities seeking assistance (18.2%) out of total minority population served (24%). Hispanics accounted for 1.1% of the population seeking assistance. Minorities make-up a disproportionate number of the people needing assistance.

Homeless

Emergency shelter, transitional housing and case management services were provided to over 9,000 individuals and 11,632 family members.

Leveraging Funds

In 2012, Agencies leveraged a total of \$2,419,517; \$5 from other funding sources for every \$1 of CDBG funds used for CDBG funded activities. The amount of leveraged funds has dropped from previous years due to budget cuts and reduced private donations caused by the economic downturn. Local funds increased, lessening the impact of declining federal and state dollars.

CR-05 Goals and Outcomes

Fiscal Year 2012 is the fifth year of our five-year Community Development Block Grant Consolidated Plan. Accomplishments reported in this report include FY 2012, as well as the cumulative results for 2008-2012.

Community Development Block Grant funds must be used to meet one of HUD's national objectives:

- serving Low-to-moderate income clientele;
- serving Low-to-moderate income census tract;
- serving a presumed low-to-moderate income group;
- eliminating blight, or
- address an urgent disaster, and

address a high priority need of the community, as described in the Consolidated Plan. At least 51% of those served by any activity must be low-to moderate income, with the total grant serving not less than 71% low-to-moderate income.

Rapid City focused its efforts on the following high priority goal areas in FY 2012:

- Affordable Housing
- Sustainable Housing Rehab
- Energy Efficiency
- Transitional Housing
- Homeless Prevention
- Housing and Utility Assistance
- Victims of Domestic Violence
- Mental Health Assistance
- Public Facilities & Improvements
- Removal of Architectural Barriers

- Senior Centers
- General Public Services
- Counseling and Intervention
- Case Management
- Life Skills Training
- 211 Help!Line Referral Service
- Legal Service for Low Income People
- Youth Services

The FY 2012 projects addressed the following specific national objective outcomes:

- DH Decent Housing Sustainability/Affordability/Availability/Accessibility
- SL Suitable Living Environment Availability/Accessibility/sustainability

Specifically, projects benefited low-to-moderate income persons and households by making services or housing available, accessible, and affordable. In addition, projects were undertaken to help people sustain their household or housing.

PROJECTS ACTIVE IN FY 2011

Projects undertaken in FY 2011 included projects carried forward from previous years' unspent funding. Funding for projects included the following program years:

Program Administration	Public Services
FY 2011	FY 2011
FY 2012	FY 2012

Public Facilities and Improvements	Housing
i abiic i aciiitics and improvements	HOUSING

FY 2010	FY 2010
FY 2011	FY 2011
FY 2012	FY 2012

Community Development Block Grant (CDBG) Funded Categories

Community Development Block Grant funds plus program income was allocated in the following categories for a total of \$647,874.71:

• \$107,646.00 Program Administration (*Entitlement and Program Income*)

(HUD caps the amount that may be spent on program administration at 20% of the Entitlement amount plus the program income earned during the program year.);

• \$ 77,093.00 Public Services (Entitlement plus Program Income)

(HUD puts a cap, 15% of the Entitlement amount plus program income from the previous completed year, on the amount of funds that may be used for Public Services); and

•	\$160,000.00	Single Family Owner-Occupied Housing;
•	\$ 57,000.00	Owner-Occupied Rehabilitation (Entitlement + Revolving Loan funds);
•	\$ 6,445.00	Transitional Housing Homeless Youth
•	\$239,690.71	Public Facilities and Improvements (including transitional housing);
•	\$ 0.00	Economic Development.

Funding Sources	
Entitlement	\$465,934.00
Program Income (PI)	\$70,000.00
Revolving Loan Income (RL)	\$56,000.00
Funds from previous years	\$53,640.71
Total Funding Allocated:	\$647,874.71

The City strives to serve no less than ninety percent (90%) low-to-moderate income persons each year with the Community Development Block Grant (CDBG) funds. In 2012 almost one hundred percent (99.61%) of FY 2012 expenditures assisted low- and moderate-income persons and households, either directly or on an area basis.

Over the five year period the City exceeded the 90% goal in all but one year, providing funds to those most in need:

Table # 1 - Income of CDBG Beneficiaries

Income Level (HUD Area Median Income)	2008 %	2009 %	2010 %	2011	2012 %
Extremely Low Income (<=30% AMI)	17.3	23.42	68.20	97.3	77.15
Low Income (30-50% AMI)	11.55	30.49	6.86	2.41	9.10
Moderate Income (50%-80% AMI)	70.76	45.19	10.11	.26	11.69
Total Low and Moderate Income (<=80% AMI)	99.61	99.09	85.17	99.98	97.93
Non-Low and Moderate Income (>80% AMI)	0.39	.91	14.83	.02	2.07

^{*}Note- Additional funds may have been available from prior years.

The Entitlement the City receives, while not a large sum, is allocated to reach and serve as many people as possible, as cost effectively as possible.

The table below shows the projects and activities funded in FY 2012.

TABLE #2 Annual Action Plan for FY 2012

Project Name	Target Area	Goals Supported	Needs Addressed	Funding		
ADMINISTRATION						
Administration and Planning	Rapid City	Acquisition for Housing	21 - CDBG Administration	Total Funded:		
	Corporate Limits	Rehabilitation - Existing Housing	and Planning	\$107,646		
		Public Facilities				
		Legal Assistance		CDBG:		
		Counseling Services		\$91,346		
		Housing First -				
		Rent/Utilities/Deposit Assistance		Program		
		Homeless Prevention		Income:		
		Mental Health Treatment and		\$16,300		
		Services				
		Emergency Shelter				
HOUSING						
City of Rapid City Neighborhood	Rapid City	Rehabilitation - Existing Housing	Housing Rehabilitation	CDBG:		
Restoration Loan Program –	Corporate Limits		Handicap Services and	\$1,000		
Owner Occupied home	CT 102 City Center		Modifications			
rehabilitation	CT 103 - Silver St &			Revolving Loan		
	N. Haines area			Income:		
	CT 104 Knollwood			\$56,000		
	CT 105 - E. North St					
	to St. Pat					
	CT 106 Elm to					
	Cambell & St. Pat to					
	Fairmont					
	CT - 111 Sioux Park					
	/Old Canyon Lake					
	CT 114 North of					
	190					

Project Name	Target Area	Goals Supported	Needs Addressed	Funding
	CT -107 Old			
	Robbinsdale			
Black Hills Area Habitat for	Rapid City	Acquisition for Housing	Property Acquisition for	CDBG: \$35,000
Humanity	Corporate Limits		Benefit of LMI Persons	
Dakota Land Trust	Rapid City	Acquisition/Assistance for Housing	Property Acquisition for	CDBG: \$55,000
	Corporate Limits		Benefit of LMI Persons	
Lutheran Social Services - Stepping	Rapid City	Rehabilitation - Existing Housing	Rehabilitation Multi-	CDBG: \$6,445
Stones Program	Corporate Limits		Family Rentals- Fire	
	CT 102 City Center		Alarm Systems	
Rapid City Community	Rapid City	Acquisition/Assistance for Housing	Property Acquisition for	CDBG: \$35,000
Development Corporation	Corporate Limits		Benefit of LMI Persons	
Teton Coalition, Inc.	Rapid City	Acquisition/Assistance for Housing	Property Acquisition for	CDBG: \$35,000
	Corporate Limits		Benefit of LMI Persons	
			Assistance for	
			Homeownership	
PUBLIC FACILITIES AND IMPROVEM	IENTS			
Canyon Lake Senior Center	Rapid City	Public Facilities – Rehabilitation	Public Facilities - Senior	CDBG: \$50,000
	Corporate Limits		Facilities	
Cornerstone Rescue Mission –	Rapid City	Public Facilities – Rehabilitation	Public Facilities –	CDBG:
Men's Mission	Corporate Limits		Emergency Shelter	\$112,690.71
Goodwill Industries – Wall Street	Rapid City	Public Facilities – Rehabilitation	Public Facilities –	CDBG: \$5,000
Mission	Corporate Limits;		Removal Architectural	
	CTs 102, 103, 104,		Barriers	
	105			
Minneluzahan Senior Center	Rapid City	Public Facilities – Rehabilitation	Public Facilities – Energy	CDBG: \$70,000
(Amendment to Plan)	Corporate Limits;		Efficiency	
•	CTs 102, 103, 104,		·	
	105			
Rural America Initiatives – Head	Rapid City	Public Facilities	Public Facilities – Land	CDBG: \$ 60,000

Project Name	Target Area	Goals Supported	Needs Addressed	Funding
Start Program CANCELLED	Corporate Limits CT - 111 Sioux Park		Acquisition for new facility	
Working Against Violence, Inc.	Rapid City Corporate Limits	Public Facility – Emergency Shelter	Public Facility - Rehabilitation	CDBG: \$2,000
PUBLIC SERVICES	·		•	
Behavior Management Systems	Rapid City Corporate Limits	Mental Health Treatment and Services	Case Management and Client Assistance	CDBG: \$42,574
Dakota Plains Legal Services	Rapid City Corporate Limits	Legal Assistance	Legal Services	CDBG: \$5,000
Help!Line Center 211	Rapid City Corporate Limits	211 Phone Referral System to Services for Presumed Low Income Categories	Outreach and Referrals to Services	CDBG: \$5,000
The Salvation Army	Rapid City Corporate Limits	Homeless Prevention	Housing First Assistance Homeless Prevention	CDBG: \$8,000
Volunteer of America, Dakotas	Rapid City Corporate Limits	Housing First - Rent/Utilities/Deposit Assistance	Housing First Assistance	Total Funded: \$6,519
				CDBG: \$1,688.36
				Program Income (PI): \$4,830.64
Working Against Violence, Inc.	Rapid City Corporate Limits	Emergency Shelter	Safe Haven Emergency Shelter Domestic Violence Assistance	CDBG: \$5,000
Youth & Family Service - Counseling Center	Rapid City Corporate Limits	Counseling Services	Counseling Services Youth Programs and Services	CDBG: \$5,000

Assessment on the Use of Funds to Meet Highest Priorities Narrative

All funding allocations were required to meet a high priority need in the Consolidated Plan adopted by the City for FY 2008-2012. Emphasis is placed on projects that target persons in the lowest income levels and benefit the highest percentage of low income persons and minorities. The 2012 program year was the final year covered by the 2008-2012 Consolidated Plan goals and the projects' accomplishments helped the City meet or exceed the goals set out in the plan in many of the areas identified as our highest priority needs. One hundred percent (100%) of the expenditures assisted low- and moderate-income persons and households either directly or on an area basis. Thirty-five percent (35%) of the people assisted or benefitting from services provided were minorities, with eighty-nine percent (89%) of the minorities being Native American.

Fifty-three (53) households were able to obtain affordable housing. Forty-three percent (43%) of the households were minorities with Native Americans accounting for thirty-eight percent (38%) of those assisted. Eleven (11) households received assistance for purchasing their own homes; three (3) were moderate income, seven (7) were low-income and one (1) was extremely low-income. Sixteen (16) rental units benefited from rehabilitation that improved energy efficiency and livability for extremely low-income households.

Table 3: Five Year Consolidated Plan Priorities and Goals – 2008-2012

DESCRIPTION	NEED	DOLLARS NEEDED	PRIORITY	5 YEAR GOAL	2008 Accomplishments	2009 Accomplishments	2010 Accomplishments	2011 Accomplishments	2012 Accomplishments	Total Accomplishments
PROGRAM ADMINISTRATION					\$ 99,029.00	\$ 100,435.00	\$ 102,988.00	\$ 90,337.00	\$ 93,986.00	\$486,775
HOUSING				\$26,850,000						
Owner Occupied Housing - Rehab				30 Homes	4 homes / \$44,904	12 homes / \$52,231	2 homes / \$22,016	7 homes / \$12,586	7 homes / \$37,409	32 homes / \$169,146
Extremely low income (<30% Med Income)	233 Households					*WRDI - 4 rehab/ \$16,031 pd in 2010		*WRDI - 1 rehab completed/ \$5,911	RCNRP - 3 rehab completed/ \$12,670	WRDI - 5 rehabs/ \$21,942 RCNRP - 3 rehabs/ \$12,670
Very low income (<50% Med Income)	162 Households	\$4,200,000	HIGH	30 homes	RCNRP - 3 rehab/\$36,690	RCNRP -7 rehabs/ \$24,200	RCNRP - 1 / \$4,100	*WRDI - 1 rehab completed/ \$2,673; RCNRP -1/\$148	RCNRP - 3 rehab completed/ \$20,139	RCNRP - 15 rehabs/ \$85,277 WRDI - 1 rehab/ \$2,673
Low income home owners and mobile home owners (<80% Med. Income)	100 Households				RCNRP - 1 rehab/ \$8,214	RCNRP -1 rehabs/ / \$12,000	RCNRP - 1 / \$17,916	RCNRP - 4 rehabs completed/ \$3,854 (FY10)	RCNRP - 1 rehab completed/ \$4,600	RCNRP - 8 rehabs/ \$46,584

Table 3: Five Year Consolidated Plan Priorities and Goals – 2008-2012

DESCRIPTION	NEED	DOLLARS NEEDED	PRIORITY	5 YEAR GOAL	2008 Accomplishments	2009 Accomplishments	2010 Accomplishments	2011 Accomplishments	2012 Accomplishments	Total Accomplishments
Home Ownership – Acquisition				10 Homes	2 Lots	5 Lots	3 Lots	4 homes sold 5 lots purchased	2 lots purchased	4 Home Sold 17 lots purchased
Extremely low income (<30% Med Income)	25 Households									
Very low income (<50% Med Income)	25 Households	\$3,000,000	HIGH	10 homes	Habitat - 2/ \$30,528	Habitat - 3 lots purchased/ \$44,799 RCCDC - 1 lot \$21,555.89		Habitat - 1 home closed/ 3 purchased/ \$44,000 (FY11)/ non-CDBG - 2 homes closed	RCCDC/ 1 Lot-Champion \$25,000 (FY 09) Habitat - 1 lot/ \$23,937	Habitat – 3 homes sold; 9 lots purchased/ \$143,264 RCCDC – 1 lot purchased/ \$25,000
Low income (<80% Med. Income)	50 Households					Habitat – 1	RCCDC/2 lots purchased-/ \$56,494; Habitat 1/ \$45,082	RCCDC - 1 home closed/ 2 lots purchased \$48,586 (FY10)		RCCDC – 1 home Sold; 4 lots purchased/ \$105,080 Habitat – 1 lot purchased/ \$45,082
Home Ownership - Acquisition Cost Assistance (Down Payment Closing Cost)				50 homes	19 homes / \$116,899	12 homes / \$120,566	10 homes / \$37,921	6 homes / \$96,568	9 homes / \$94,612	56 homes / \$466,566
Extremely low income (<30% Med Income)	50 Households	\$1,000,000	HIGH			Teton - 1 buyer		Teton - 2 homes closed / \$38,000 (FY10, FY11)	Teton Coalition - 1 homes closed/ \$10,000; RCCDC - 1 home closed/	Teton – 4 RCCCD - 1

Table 3: Five Year Consolidated Plan Priorities and Goals – 2008-2012

DESCRIPTION	NEED	DOLLARS NEEDED	PRIORITY	5 YEAR GOAL	2008 Accomplishments	2009 Accomplishments	2010 Accomplishments	2011 Accomplishments	2012 Accomplishments	Total Accomplishments
Very low income (<50% Med Income)				40 homes	Teton - 10 / \$50,900 RCCDC - 2	Teton - 3 buyers / \$37,905 (FY10) RCCDC - 3 buyers		Teton - 4 homes closed / \$58,568 (FY11)	Teton Coalition - 3 homes closed/ \$5,312 RCCDC - 1 home closed/	Teton Total = 20 homes sold; \$150,685 RCCDC Total = 6 homes sold
Low income (<80% Med. Income)					RCCDC 7/ \$65,999	RCCDC – 3 homes/ \$55,378 Teton - 2/ \$27,283	Teton - 8 Buyers/ \$17,921 RCCDC - 2 Buyers/ \$20,000		RCCDC - 3 homes closed/ \$79,300 total all 5	Teton Total = 10 homes sold; \$45,204; RCCDC Total = 15 homes sold; \$220,0677
Home Ownership - Land Purchase for Scattered Site Land Trust				250 homes		1 lot / \$29,866			3 lots / \$92,522	4 lots / \$122,388
Low income (<80% Med. Income)	400	\$12,000,000	HIGH	50 homes		*RCCDC – 1/ \$29,866			DLT - 3 lots purchased/ 92,522	4 lots purchased
Home Ownership - Acquisition Rehab				10 homes				2 homes		2 homes
Extremely low income (<30% Med Income)	10									
Very low income (<50% Med Income)	20	\$1,250,000	HIGH	3 homes				Habitat - Non-CDBG/ 2 homes closed		2 homes
Low income (<80% Med. Income)	20									

Table 3: Five Year Consolidated Plan Priorities and Goals – 2008-2012

DESCRIPTION	NEED	DOLLARS NEEDED	PRIORITY	5 YEAR GOAL	2008 Accomplishments	2009 Accomplishments	2010 Accomplishments	2011 Accomplishments	2012 Accomplishments	Total Accomplishments
Special Populations - Handicap Accessibility Modifications				40 homes	8 units	5 units		33 units 3-CDBG; 30 other funds		47 units
Handicap accessibility modifications - Owner occupied homes	35 units			20 homes	*1-RCNRP	*WRDI - 3		*WRDI - 31 rehabs completed/ CDBG - 2 completed \$18,264 (FY11) 29 non-CDBG completed		36 units
Handicap accessibility modifications - Rental Units	40 units	\$375,000	HIGH	20 apartments	WRDI- 7 units/\$27,006	*WRDI – 2 unit		*WRDI 2 rehabs completed/ CDBG-1 unit completed @ \$3,294 (FY11) 1 completed non- CDBG funds		11 units
Rental Units - Subsidized Apartments				20 apartments	30 units		25 units	10 units		65 units
Low Income Rentals for Single Persons - Efficiency Apartments	20 units	\$3,150,000	HIGH	20 apartments						

Table 3: Five Year Consolidated Plan Priorities and Goals – 2008-2012

DESCRIPTION	NEED	DOLLARS NEEDED	PRIORITY	5 YEAR GOAL	2008 Accomplishments	2009 Accomplishments	2010 Accomplishments	2011 Accomplishments	2012 Accomplishments	Total Accomplishments
Low Income Rentals for Single Persons - One Bedroom Apartments	30 units				Pennington County Housing & Redevelopment Commission - 30 units Capital Improvements (non CDBG funds)			Pennington County Housing & Redevelopment Commission-10 new construction completed (Non- CDBG Funds)		
Grants for Construction, Acquisition or Rehab costs	300 units						CDBG-R Funds Rehab – BMS 515 North 1 st Apartments –Insulation for 17 units/144 People Rehab – BMS 304- 306 Anamosa Apts windows 8 units/72 people			
Small Related -		•					, , , ,			
Extremely low income (<30% Med Income)	12 units			10 apartments						
Very low income (<60% Med Income)	22 units	\$918,000	HIGH							
Large Related -										
Extremely low income (<30% Med Income)	8 units	\$432,000	HIGH	8 apartments						
Very low income (<60% Med Income)	8 units	ψ.σ <u>=</u> ,σσσ		- spa.iii.o.no						
Elderly -										
Extremely low income (<30% Med Income)			HIGH							

Table 3: Five Year Consolidated Plan Priorities and Goals – 2008-2012

DESCRIPTION	NEED	DOLLARS NEEDED	PRIORITY	5 YEAR GOAL	2008 Accomplishments	2009 Accomplishments	2010 Accomplishments	2011 Accomplishments	2012 Accomplishments	Total Accomplishments
Very low income (<60% Med Income)										
Other/Special -										
Extremely low income (<30% Med Income)	35 units									
Very low income (<60% Med Income)		\$525,000	HIGH	8 apartments						
Low Income (<80% Med Income)										
Housing - Rehab Affordable Rental Units					30 units	1 unit / \$3,136	25 units / \$7,912			56 units / \$ 11,048
Small Related -										
Extremely low income (<30% Med Income)			LOW		Pennington County Housing & Redevelopment Commission - 30 units Capital Improvements (non- CDBG funds)	*WRDI - 1/ \$3,136				<public 30%="" 40%="" 80%="" admissions="" ami.="" are="" at="" below="" designated="" elderly="" handicapped.<="" housing="" income="" least="" limits="" new="" not="" of="" or="" regulations="" require="" td="" that="" the="" they="" units.=""></public>
Very low income (<60% Med Income)		1								
Large Related -										

Table 3: Five Year Consolidated Plan Priorities and Goals – 2008-2012

DESCRIPTION	NEED	DOLLARS NEEDED	PRIORITY	5 YEAR GOAL	2008 Accomplishments	2009 Accomplishments	2010 Accomplishments	2011 Accomplishments	2012 Accomplishments	Total Accomplishments
Extremely low income (<30% Med Income)										
Very low income (<60% Med Income)			LOW							
Elderly -										
Extremely low income (<30% Med Income)										
Very low income (<60% Med Income)			LOW							
Other/Special -		•								
Extremely low income (<30% Med Income)							Mental Illness/Addictions			
Very low income (<60% Med Income)							CDBG-R Funds Rehab – BMS 515 North 1 st Apartments			
Low Income (<80% Med Income)			LOW				-Insulation for 17 units/144 People - \$4,251 Rehab – BMS 304- 306 Anamosa Apts. - windows 8 units/72 people – \$3,661			
Housing - Individual Deposit Accounts (IDAs)										
Extremely low income (<30% Med Income)			Шен							
Very low income (<60% Med Income)			HIGH							

Table 3: Five Year Consolidated Plan Priorities and Goals – 2008-2012

DESCRIPTION	NEED	DOLLARS NEEDED	PRIORITY	5 YEAR GOAL	2008 Accomplishments	2009 Accomplishments	2010 Accomplishments	2011 Accomplishments	2012 Accomplishments	Total Accomplishments
Low Income (<80% Med Income)										
HOMELESSNESS & SPECIA	L NEEDS POPUL	.ATION		\$4,610,000						
Homelessness – Individuals					14 beds/ 127 benefited	1,134 benefited/ \$5,000		1,513 benefited/ \$5,000	1,743 benefited/ \$5,000	14 Beds – 4,567 benefited
Emergency Shelter - Beds or Units						*WAVI - 1,134/ \$5,000		*WAVI - 1,513 benefited/ \$5,000 (FY11)	WAVI - 1,920 benefited/ \$5,000	WAVI Total = 4,567 benefited/ \$15,000
Transitional Housing - Beds or Units	50 Beds	\$1,070,000	HIGH	12 beds	LSS - 14 beds					LSS Total = 14 Beds
Case Management - Supportive Service	100 people	\$50,000		100 people	LSS - 127 youth					LSS Total = 127 Youth
Life Skills Training - Supportive Service										
Homelessness - Families				24 beds/ 150 people		1,134 benefited/ \$5,000	1,441 benefited/ \$5,000	12 units/ 1,513 benefited \$31,089	1,743 benefited/ \$5,000	12 units/ 5801 benefited/ \$20,000
Emergency Shelter - Beds or Units			HIGH			*WAVI - 1,134/ \$5,000	*WAVI - 1441/ \$5,000	*WAVI - 1,513 benefited/\$5,000 (FY11)	WAVI - 1,743 benefited/ \$5,000	WAVI Total = 5,801 benefited/ \$20,000

Table 3: Five Year Consolidated Plan Priorities and Goals – 2008-2012

DESCRIPTION	NEED	DOLLARS NEEDED	PRIORITY	5 YEAR GOAL	2008 Accomplishments	2009 Accomplishments	2010 Accomplishments	2011 Accomplishments	2012 Accomplishments	Total Accomplishments
Transitional Housing - Beds or Units	50 beds	\$50,000		12 beds			Cornerstone Apartments	LSS Stepping Stones - 12 units completed/ \$26,089 (FY11)		8 units - \$23,624 windows/ 4 units - \$2,465 AC = \$26,089 total
Case Management - Supportive Service	100 people	\$50,000		100 people						
Life Skills Training - Supportive Service	50 people	\$90,000		50 people						
Permanent Housing				61 units						
Beds or Units	25 beds									
Chronic Substance Abusers			HIGH	25 beds						
Dually Diagnosed			111011							
Victims of Domestic Violence	36 beds	\$3,200,000		36 beds						
Homelessness and Special I with Children	Needs Population	n - Families		123 units/ 200 people	4,656 benefited/ \$4,908	1,134 benefited/ \$5,000	1,441 benefited/ \$5,000	1,534 benefited/ \$9,234	1,927 benefited/ \$11,322	10,692 benefited/ \$35,464

Table 3: Five Year Consolidated Plan Priorities and Goals – 2008-2012

DESCRIPTION	NEED	DOLLARS NEEDED	PRIORITY	5 YEAR GOAL	2008 Accomplishments	2009 Accomplishments	2010 Accomplishments	2011 Accomplishments	2012 Accomplishments	Total Accomplishments
Emergency Shelter - Beds or Units	75 beds			10 beds	WAVI – 4,656/ \$4,908	*WAVI – 1,134/ \$5,000	*WAVI — 1,441/ \$5,000	*WAVI – 1,513 benefited/ \$5,000 Corner Stone Rescue Mission – 21 benefited/ \$4,234 (FY10)	WAVI – 1,920 benefited/ \$5,000	WAVI – 10,664 benefited/ \$24,908 Cornerstone – 21 benefited /\$4,234
Transitional Housing - Beds or Units	24 units			12 units						
Case Management - Supportive Service	200 people	\$100,000	HIGH	200 people			*WAVI – 1441/ \$5,000		Volunteers of America Dakotas - Utility Assistance 7 benefited/ \$6,322 WAVI – 1,743 benefited/ \$5,000	Volunteers of America Dakotas – 7 benefited/ \$6,322
Life Skills Training - Supportive Service										
Permanent Housing - Assisted Living Chronically Mentally III	24 units			24 units						
Homelessness - Support Services for Outreach & Referrals		•	HIGH							

Table 3: Five Year Consolidated Plan Priorities and Goals – 2008-2012

DESCRIPTION	NEED	DOLLARS NEEDED	PRIORITY	5 YEAR GOAL	2008 Accomplishments	2009 Accomplishments	2010 Accomplishments	2011 Accomplishments	2012 Accomplishments	Total Accomplishments
NON-HOUSING COMMUNIT	Y DEVELOPMEN	г					\$620,000			
Economic Development										
Individual Deposit Accounts - Start Business	5 savings accounts	\$35,000	HIGH	\$35,000						
Microenterprise loans	10 loans		1							
Infrastructure	•								1,743 benefited/ \$2,000	1,743 benefited/ \$2,000
Lot purchase for drainage basin Water/Sewer Improvements Street Improvements			HIGH						WAVI – Drainage repair for structure foundation	
Removal of Architectural Barriers					1,292 benefited/ \$30,000		240 benefited/ \$6,443		71 benefited/ \$5,000	1,603 benefited/ \$41,443
Rehabilitation Projects	20 homes/ bldgs	\$100,000	HIGH		*YFS - \$30,000		Rural America Initiatives (CDBG-R funding) Emergency exits; Handicap ramp		Goodwill – Handicap Accessible Door - \$5,000	
Public Facilities & Improvements - General					2,132 benefited/ \$41,500	53 benefited/ \$3,661	780 benefited / \$71,641	2,658 benefited/ \$98,345	10,455 benefitted/ \$119,136	16,078 benefited/ \$334,283

Table 3: Five Year Consolidated Plan Priorities and Goals – 2008-2012

DESCRIPTION	NEED	DOLLARS NEEDED	PRIORITY	5 YEAR GOAL	2008 Accomplishments	2009 Accomplishments	2010 Accomplishments	2011 Accomplishments	2012 Accomplishments	Total Accomplishments
Youth Serving Facilities		\$500,000	HIGH		*YFS - 1,292 people/\$29,200 *Oglala Community College - 334 students		**Bethel/ Living Hope Center CDBG-R Windows - 8 /\$4,231 **RAI roof # 612 Crazy Horse - 540/\$17,757 CDBG-R **RAI exits and ramp @ 3200 Canyon Lake Dr 240 CDBG-R -\$6443	Wellspring/Activity Rooms Wall Rehab Completed - 115 youth benefited/\$21,945 (FY10) Bethel/North Point Childcare Center CDBG-R \$3,697 – 1 PTE added/61 youth Bethel/Living Hope Academy Windows/ Electrical CDBG-R \$9,903 12 youth Bethel Playground Equipment 630/ \$30,000	Lutheran Social Services Stepping Stone Apts 60 benefited/ \$6,445	
Homeless Serving Facilities			HIGH				Cornerstone Rescue Mission Men's Shelter - Lift Pump 700/\$21,710	RC First United Methodist Church Renovation for activity rooms completed - 2,511/\$50,000 (FY10)	Cornerstone Rescue Mission - Kitchen Remodel 10,395 benefited/\$112,691	

Table 3: Five Year Consolidated Plan Priorities and Goals – 2008-2012

DESCRIPTION	NEED	DOLLARS NEEDED	PRIORITY	5 YEAR GOAL	2008 Accomplishments	2009 Accomplishments	2010 Accomplishments	2011 Accomplishments	2012 Accomplishments	Total Accomplishments
Supportive Services Facilities Serving People with Mental Health or Substance Abuse Issues			HIGH		BMS - 506 people/\$12,300 *YFS - 1,292 people/\$29,200 *Oglala Community College - 334 students	BMS Windows - completed in 2009 CDBG-R year; 53/ \$3,661	**BMS 350 Elk St. Lighting - CDBG-R 7621/\$12,650 **BMS Roof AC - CDBG-R 4553/\$4,599 **BMS Insulation - CDBG-R 144/\$4,251			
Public Facilities & Improvements - Seniors Centers					28,081 benefited/ \$49,311		6,976 benefited/ \$18,000		2,181 benefited/ \$120,000	37,238 benefited/ \$187,311
Rehabilitation/Energy Efficiency Modifications to Senior Centers		\$100,000	HIGH		CLSC - \$49,311/ 28,081 people		Canyon Lake Senior Center - Windows \$18,000/ 6,976 people		Canyon Lake Senior Center - Lighting/Doors 1,351 benefited/\$50,000 Minneluzahan Senior Center - Air Conditioning/ Heating Unit 830 benefited/\$70,000	Canyon Lake Senior Center - \$117,311 Minneluzahan Senior Center - 830 benefited/\$70,000

Neighborhood Facilities							6,919 benefited/ \$271,836	10,466 benefited /\$117,690.71	17,385 benefited/ \$389,526.71	
		\$100,000	HIGH					Western SD CAP Sprinkler System - 6,919 benefited /\$71,834.92 (FY10) Community Health Center of the BH - Land Acquisition \$200,000	Cornerstone Rescue Mission - Kitchen Remodel 10,395/ \$112,691 Goodwill Industries - Handicap Accessible Door - 71 benefited/ \$5,000	
Parks & Recreational Facilities										
North Rapid - safe trails & an over the interstate ped/bike skywalk		\$300,000	HIGH							
PUBLIC SERVICES										
General				\$1,535,050 Total	4,116 benefited/ \$58,647	14,755 benefited/ \$58,511	10,084 benefited/ \$61,973	8,877 Benefited/ \$64,114	7,405 benefited/ \$73,218	TOTALS 37,247 benefited/ \$341,161
Counseling services low income people	1669	\$236,000	HIGH			* YFS - 592/ \$5,000	*YFS 46/ \$4,582	*YFS - 21 benefited/ \$5,106 (FY10, FY11)	YFS Counseling - 23 benefited/ \$5,000	YFS Total = \$19,688/ 682 benefited

Deposits, rent & mortgage payments, utility hook-ups, car repairs	1,705 people	\$173,700		Salvation Army - 343/ \$21,568	Salvation Army - 380/ \$15,000	Salvation Army - 284/ \$13,312	Salvation Army - 47 benefited/ \$4,586.82 (FY10, FY11) PCHHS 3 benefited/ \$4,697 (FY10)	Salvation Army - Utility Assistance 62 benefited/ \$8,000 Volunteers of America Dakotas - Utility Assistance 7 benefited/ \$6,322	Salvation Army Total = \$62,466.82/1,116 benefited Volunteers of America Total = \$6,322/7 Pennington County HHS Total = \$4,697/ 3 benefited
Outreach - 211 Help!Line Center				Help!Line - 3,266 calls referred \$5,000	Help!Line - 9,238/ \$5,000	Help!Line - 8130/ \$5,000	Help!Line - 8,378 benefited/ \$5,000 (FY11)	Help!Line - 6,558 benefited/ \$5,000	Help!Line - 35,570 benefited/ \$25,000
People at risk	769 people	\$88,350			*Club for Boys - 364/ \$1,591	*Club for Boys 261/ \$700 PCHHS - 6/ \$1753 Benji's House - 28/ \$2500	*PCHHS - \$2,550 (FY10)	Volunteers of America Dakotas - Utility Assistance 7 benefited/ \$6,322	
Medication program	520 people	\$30,000		BMS - 506/ \$32,079	BMS - 530 / \$29,427	BMS 457/ \$29,854 *PCHHS 6/ \$1,753	*PCHHS - \$2,550 (FY10) BMS - 417/ \$34,003 (FY10, FY11)	BMS - 748 benefited/ \$42,574	BMS 2658 receiving prescriptions, Total value \$167,937 PCHHS - Value \$4,303
Recreational Programs		\$10,000			*Club for Boys - 364/ \$1,591	*Club for Boys 261/ \$700			

IDA Program - Education	205 people	\$500,000			CCCS - 1 acct.	CCCS -1 acct paid out/ \$902; 3 new accts.	CCCS - 3 accts paid out/ \$6926	CCCS - final draw \$8,172 (FY07)		***CCCS - draw is for same 4 people (FY11)
Advocates- 4 positions	200 people	\$36,000								
Mental Health Services	2,776 people	\$461,000								
Education				\$53,100					•	
Financial Education (budget, credit, bankruptcy)	485	\$29,100	HIGH							
Homebuyers education	600	\$24,000								
Handicap Services										
			HIGH							
Legal Services						139 benefited / \$5,000	167 benefited / \$5,000	145 benefited / \$5,000	111 benefited/ \$5,000	562 benefited/ \$20,000
Legal services for low income, elderly, victims domestic violence and housing issues	2,000 people	\$100,000	HIGH			Dakota Plains Legal Services - 139/ \$5,000	Dakota Plains Legal Services - 167/ \$5,000	Dakota Plains Legal Services - 145/ \$5,000 (FY11)	Dakota Plains Legal Services - 111 benefited/ \$5,000	Dakota Plains Legal Services - total 562 benefited/ \$20,000
Transportation Services			\$488,100 Total							
Passes	12,100 passes	\$12,100	HIGH							
Buses – 3	3 buses	\$135,000								
Transportation costs	10,000 youth	\$275,000								

		1			1		T	I	T	
Advocate Pick-up truck	1 truck	\$28,000								
Advocate Van	1 van	\$24,000								
Transpiration Expenses Maintenance - Insurance – Gas	2,400 youth	\$14,000								
Substance Abuse			\$50,000							
Services	1			\$50,000			1		1	
Adult outpatient Treatment Group	613	\$78,000	HIGH							
Senior Programs										
Senior Programs - Services			HIGH							
Senior Programs - Senior Centers				-						
Youth Programs					316 youth/ \$4,908	364 youth/ \$1,591	650 youth/ 1.5 FTE \$162,712		1 PTE/ \$3,697	
Youth Centers	300 children	\$150,000	HIGH			*Club for Boys - 364/ \$1,591				
Child Care Centers	300 children	\$3,500,000					Cornerstone Dear Ones 20/ \$136,212 **Bethel Child Care - Employees 1-FTE; 1 PTE 630 youth/ \$26,500		Bethel/North Point –1 PTE job created - \$3,697	
Abused/Neglected Children										
Emotional/Behavioral problems	24 youth	\$145,000			Wellspring - 316 youth/ \$4,908					
Medicaid match	56 youth	\$140,000								

Youth Services				\$125,000	1,101 youth/ \$4,908	956 youth/ \$5,099	46 youth/ \$4,582	21 youth/ \$5,106	23 youth/ \$5,000	2,147 youth/ \$24,695
Suicide Prevention		\$160,900	HIGH							
Youth Services	2,258 youth	\$530,000				*Club for Boys 364/ \$1,458				
Juvenile delinquency	80 youth	\$90,000								
Counseling services	1,150 youth	\$262,000			YFS - 1,101 youth - \$4,908	* YFS - 592/ \$3,641	*YFS 46/ \$4,582	*YFS - 21/ \$5,106 (FY10, FY11)	YFS Counseling - 23 benefited/ \$5,000	
Counseling for incarcerated youth	60 youth	\$30,000								
Health Ed/Advocacy	200 youth	\$300,000								
Mentoring programs	120 youth	\$90,000								
ECONOMIC DEVELOPMENT Micro Enterprise Loans for low income people	50 people	\$350,000	HIGH	20 loans						
lob Training Programs for ow income people	200 people	\$150,000	HIGH	50 people						
Job Creation			HIGH				2 new jobs/ \$26,500		1 new job/ \$3,697	3 jobs/ \$30,197
							CDBG-R Funding Bethel/North Point – 1 FTE & 1 PTE job created - \$26,500		CDBG-R Funding Bethel/North Point –1 PTE job created - \$3,697	
Amounts have been rounded t * - indicates activity that cover ** CDBG - R funding	to nearest \$ red multiple catego	ories				NOTE: Some properties were Some funding from pro	purchased with non-CDE evious years was used to	3G Funding - Only \$ amo purchase properties rep	ounts for CDBG funded projected in these years.	ects shown

CR-10 Racial and Ethnic composition of families assisted

FY 2012

Thirty-nine percent (39.33%) of the people assisted, or benefitting from services provided were minorities, with thirty-two percent (32.4%) being Native American.

Fifty-three (53) households were able to obtain affordable housing. Forty-three percent (43%) of the households were minorities with Native Americans accounting for thirty-eight percent (38%) of those assisted. Eleven (11) households received assistance for purchasing their own homes; three (3) were moderate income, seven (7) were low-income and one (1) was extremely low-income. Sixteen (16) rental units benefited from rehabilitation that improved energy efficiency and livability for extremely low-income households.

Table 4 shows the specific breakdowns for housing and non-housing projects.

FY 2008-2012

Table 5 shows the racial and ethnic breakdown for the five year period of 2008-2012 that is covered by the Consolidated Plan. The statistics show that Community Development Block Grant funds were used to help three hundred eighty-eight (388) households secure affordable housing, with seventeen (17), or 4.4% of the households being Hispanic. Thirty-one percent (31%) of the households were minorities with twenty-five percent (25%) being Native American /Alaskan Natives.

Non-housing services were provided to 244,932 people and 260 households. Native American/Alaskan Natives made up the largest group of minorities seeking assistance (18.2%) out of total minority population served (24%). Hispanics accounted for 1.1% of the population seeking assistance. Minorities make-up a disproportionate number of the people receiving assistance.

Table 4: FY 2012 Racial & Ethnic Status of Families Assisted

Housing-Non Housing	Race	Total Persons	Total Hispanic Persons	Total Households	Total Hispanio Households
Housing	White	0	0	30	0
ŭ	Black/African American	0	0	0	0
	American Indian/Alaskan Native	0	0	16	3
	American Indian/Alaskan Native & White	0	0	3	1
	Black/African American & White	0	0	1	0
	Amer. Indian/Alaskan Native & Black/African Amer.	0	0	1	0
	Other multi-racial	0	0	2	0
	Total Housing	0	0	53	4
lon Housing	White	29,287	196	16	0
V	Black/African American	482	2	2	0
	Asian	293	0	0	0
	American Indian/Alaskan Native	12,773	123	7	0
	Native Hawaiian/Other Pacific Islander	68	0	0	0
	American Indian/Alaskan Native & White	1,014	37	0	0
	Asian & White	52	0	0	0
	Black/African American & White	64	0	0	0
	Amer. Indian/Alaskan Native & Black/African Amer.	26	0	0	0
	Other multi-racial	778	5	3	0
	Total Non Housing	44,837	363	28	0

Housing-Non Housing	Race	Total Persons	Total Hispanic Persons	Total Households	Total Hispanic Households
Grand Total	White	29,287	196	46	0
	Black/African American	482	2	2	0
	Asian	293	0	0	0
	American Indian/Alaskan Native	12,773	123	23	3
	Native Hawaiian/Other Pacific Islander	68	0	0	0
	American Indian/Alaskan Native & White	1,014	37	3	1
	Asian & White	52	0	0	0
	Black/African American & White	64	0	1	0
	Amer. Indian/Alaskan Native & Black/African	26	0	1	0
	Other multi-racial	778	5	5	0
	Other multi-racial	770	5	5	O

TABLE #5 2008 - 2012 CDBG Beneficiaries by Racial/Ethnic Category

FISCAL YEARS 2008 - 2012									
	RACE	Persons	Hispanic Persons	Households	Hispanic Households				
	White	0	0	267	9				
	Black/African American	0	0	1	0				
	Asian	0	0	0	0				
	American Indian/Alaskan Native	0	0	97	6				
	Native Hawaiian/Other Pacific Islander	0	0	0	0				
Housing	American Indian/Alaskan Native & White	0	0	15	2				
Housing	Asian & White	0	0	0	0				
	Black/African American & White Amer. Indian/Alaskan	0	0	2	0				
	Native & Black/African Amer.	0	0	2	0				
	Other multi-racial	0	0	4	0				
	Asian /Pacific Islander	0	0	0	0				
	Hispanic	0	0	0	0				
	Total Housing	0	0	388	17				
	White	186,277	2,065	147	0				
	Black/African American	1,834	36	8	0				
	Asian	1,390	5	0	0				
	American Indian/Alaskan Native	44,673	303	83	0				
	Native Hawaiian/Other Pacific Islander	347	6	0	0				
	American Indian/Alaskan Native & White	5,190	81	0	0				
Non Housing	Asian & White	460	4	0	0				
riousing	Black/African American & White	584	30	0	0				
	Amer. Indian/Alaskan Native & Black/African Amer.	396	9	9	0				
	Other multi-racial	3,663	157	13	0				
	Asian /Pacific Islander	16	0	0	0				
	Hispanic	102	102	0	0				
	Total Non-Housing	244,932	2,798	260	0				

	Race	Persons	Hispanic Persons	Households	Hispanic Households
	White	186,277	2,065	414	9
	Black/African American	1,834	36	9	0
	Asian	1,390	5	0	0
	American Indian/Alaskan Native	44,673	303	180	6
Housing & Non-	Native Hawaiian/Other Pacific Islander	347	6	0	0
Housing 5 Year	American Indian/Alaskan Native & White	5,190	81	15	2
Grand Totals	Asian & White	460	4	0	0
Totals	Black/African American & White	584	30	2	0
	Amer. Indian/Alaskan Native & Black/African Amer.	396	9	11	0
	Other multi-racial	3,663	157	17	0
	Asian /Pacific Islander	16	0	0	0
	Hispanic	102	102	0	0
	Grand Total	244,932	2,798	648	17

CR-15 Resources and Investments

Community Development activities are carried out by the Community Development Division, under the supervision of the Community Resources Department of the City of Rapid City. Administrative costs for supporting these activities are funded with HUD grant dollars and program income. Rapid City utilized the following funds for FY 2012:

Table 6: Resources Made Available

COMMUNITY	ACTIVITY SUMMARY FOR FY 2012 COMMUNITY DEVELOPMENT BLOCK GRANT PROGRAM APRIL 2, 2012 THROUGH MARCH 31, 2013							
Total Allocated Entitlement Funds Carried Forward from FY 2011					\$	179,348.42		
Recovered Funds for Reallocation Un-programmed Funds								
FY 2009 Funds	\$	64,973.65						
FY 2010 Funds	\$	44,043.79						
FY 2011 Public Service Funds recovered for non-public service projects	\$	5,157.61						
FY 2011 Funds	\$	18,560.00	\$	132,735.05	\$	132,735.05		
Total Entitlement Funds Carried Forward to FY 2012					\$	312,083.47		
Program Income Carried Forward								
Revolving Loan Fund Balance (RL)					\$	74,066.07		
Program Income Balance (PI)					\$	0.00		
Rehab Escrow In Process					\$	6,936.00		
Total City Held Funds Carried Forward to FY 2012					\$	393,085.54		
Sub-Recipient Held Funds								
Program Income (RE)					\$	37,335.38		
Grant Account Payable Balance					\$	10,231.81		
Total Balance of All Funds Carried Forward to FY 2012					\$	440,652.73		

	ı	Y 2012 ACTIVIT	ΓΥ			
Total Balance of All Funds Carried						4
Forward to FY 2012						\$440,652.73
FY 2012 CDBG Entitlement Grant						
Received						\$465,934.00
						, ,,,,,,,,,,,,,,,,,,,,,,,,,,,,,,,,,,,,,
TOTAL FUNDS AVAILABLE						
FOR FY 2012						\$906,586.73
Program Income Earned in FY 2012						
City Held Program Income (PI) Earned in FY 2012						
Program Income (PI)						
Reimbursement of Expenses	\$	255.00				
Sale of Structures/Land	\$	70,000.00				
Lease Income	\$	2,349.95	\$	72,604.95		
Revolving Loan Income (RL)	\$	15,609.11	\$	15,609.11	\$	88,214.06
Revolving Loan Income (RL)	Y	13,003.11	Y	13,003.11	Ÿ	00,214.00
Subrecipient Held Program Income (RE) Earned in FY 2012						
Rapid City Community Development						
Corporation (RCCDC)	\$	22,837.59	4		4	
Teton Coalition, Inc.	\$	1,702.54	\$	24,540.13	\$	24,540.13
TOTAL FUNDS AVAILABLE IN FY 2012					\$	1,019,340.92
Expenditures						
Experialitates						
CDBG Program Entitlement Funds						
Expended 5V 2010	\$	(27,164.73)				
FY 2010	\$	(139,046.31)				
FY 2011	\$	(427,785.10)	\$	(593,996.14)	\$	(593,996.14)
FY 2012	Y	(427,700.10)	7	(333,330.14)	Ψ	(555,550.14)
City Held Program Income Expended						
(PI) Program Income Expended – Admin.	\$	(15,629.80)				
(PI) Program Income Expended - VOA	\$	(4,830.64)	\$	(20,460.44)		

Revolving Loan Income Expended						
(RL) Revolving Loan Income Expended – NRP						
FY 2010	\$	(22,653.64)				
FY 2012	\$	(23,179.06)	\$	(45,832.70)	\$	(66,293.14)
Sub-recipient Held Program Income Funds Expenditures						
Expenditures from Program Income						
Rapid City Community Development Corporation (RCCDC)	\$	(60,147.12)				
RCCDC	\$	(507.46)				
Teton Coalition, Inc.	\$	(1,702.54)	\$	(62,356.92)	\$	(62,356.92)
Expenditures from Grant Account Payable Balance						
Rapid City Community Development Corporation (RCCDC)	\$	(10,231.81)	\$	(10,231.81)	\$	(10,231.81)
(Neede)	Ė	(-, ,		(-, ,	-	(-, ,
TOTAL EXPENDITURES FOR FY 2012					\$	(732,968.01)
TOTAL FUNDS REMAINING AT END OF Y	EAR	CARRIED FORWARD				
TO FY 13					\$	286,372.91
Less Sub-recipient Held Program Income					\$	(26.05)
TOTAL FUNDS HELD BY CITY (CAR	RIED FORWARI	от о	FY 2013	\$	286,346.86

TOTAL PROGRAM	INCON	IE (RE) FUNDS	HELD	BY SUB-RECIPI	ENTS	
RAPID CITY COMMUNITY DEVELOPMEN	IT CORP	ORATION (RCCDC	<u>:)</u>			
Program Income (RE)						
FY 2011 Program Income Carried						
Forward						
Program Income	\$	37,335.38				
Grant Account Payable Balance	\$	10,231.81			\$	47,567.19
FY 2012 Activity						
Program Income Received 4/18/13	\$	22,500.00				
Program Income Received 1/31/13	\$	337.59			\$	22,837.59
Grant Account Payable Expenditures			\$	(10,231.81)		
Program Income Expenditures			\$	(59,809.33)		
Program Income Expenditure			\$	(337.59)	\$	(70,378.73)
RCCDC Balance for 2012	\$	70,404.78	\$	(70,378.73)	\$	26.05
TETON COALITION, INC.	1					
Program Income (RE)						
FY 2011 Program Income Carried Forward					\$	0.00
FY 2012 Activity						
Program Income Received 3/21/13	\$	1,702.54			\$	1,702.54
Program Income Expenditures			\$	(1,702.54)	\$	(1,702.54)
Teton Coalition Balance Program						
Income Carried Forward to 2012	\$	1,702.54	\$	(1,702.54)	\$	0.00
Black Hills Area Habitat for Humanity						
Program Income (RE)						
FY 2011 Program Income Carried Forward					\$	0.00
FY 2012 Activity						
Program Income Received	\$	0.00			\$	0.00
Program Income Expenditure			\$	(0.00)	\$	(0.00)
BHA Habitat for Humanity Balance Program Income Carried Forward to 2012	\$	0.00	\$	(0.00)	\$	0.00

Carried Forward from FY 2011 \$ 37,335.38 Grant Account Payable Balance \$ 10,231.81 Total All Program Income (RE) \$ 24,540.13 Total All Program Income (RE) \$ 25,00 Program Income Carried Forward \$ 72,107.32 \$ 72,081.24 Program Income Earned in FY 2012 \$ 255.00 Lease payment income Expended - Admin. \$ 15,609.11 (PI) Program Income Expended - Admin. \$ (15,609.11) (PI) Program Income Expended - YOA \$ (4,830.64) \$ 20,439.75 City Held Program Income (RL) \$ 72,618.45 \$ (20,460.44) \$ 52,165.00 Revolving Loan Income Carried Forward to FY 2011 \$ 74,066.07 City Revolving Loan Income (RL) \$ 15,609.11 \$ 15,609.11 Revolving Loan Income Expended from FY 2012 \$ 15,609.11 \$ 15,609.11 Revolving Loan Income Expended from FY 2010 \$ 15,609.11 \$ 15,609.11 Revolving Loan Income Expended from FY 2010 \$ 15,609.11 \$ 15,609.11 Revolving Loan Income Expended from FY 2010 \$ 15,609.11 \$ 15,609.11 Revolving Loan Income Expended from FY 2010 \$ 15,609.11 \$ 15,609.11 Revolving Loan Income Expended from FY 2010 \$ 22,179.06 \$ 43,842.48 Balance of Revolving Loan (RL) Funds \$ 15,609.01 \$ 43,842.48 Carried Forward to FY 2013 \$ 15,609.01 \$ 43,842.48 Carried Forward to FY 2013 \$ 15,609.01 \$ 43,842.48 Carried Forward to FY 2013 \$ 15,609.01 \$ 43,842.48 Carried Forward to FY 2013 \$ 15,609.01 \$ 43,842.48 Carried Forward to FY 2013 \$ 15,609.01 \$ 43,842.48 Carried Forward to FY 2013 \$ 15,609.01 \$ 43,842.48 Carried Forward to FY 2013 \$ 15,609.01 \$ 43,842.48 Carried Forward to FY 2	Total All Program Income (RE)						
Grant Account Payable Balance Sarried Forward (RCCDC) Salance Sarried Forward (RCDC) Sarried Forward Sarried		Ś	37 335 38				
Carried Forward (RCCDC) \$ 10,231.81		7	37,333.36				
Same	Carried Forward (RCCDC)	\$	10,231.81				
Total All Program Income (RE) Expenditures in FY 2012 \$ (72,081.24) \$ 26.05		4	24 540 42				
Expenditures in FY 2012 \$ (72,081.24)		>	24,540.13				
Sub-recipients Carried Forward to FY 2013	. ,			\$	(72,081.24)		
CITY HELD PROGRAM INCOME	Total Program Income (RE) Held by						
CITY HELD PROGRAM INCOME Program Income (PI)	Sub-recipients Carried Forward						
Program Income (PI) Program Income Carried Forward Farned in 2012 \$ 0.00	to FY 2013	\$	72,107.32	\$	(72,081.24)	\$	26.05
Program Income (PI) Program Income Carried Forward Farned in 2012 \$ 0.00							
Program Income Carried Forward F	CITY HELD PROGRAM INCOME						
Program Income Carried Forward F	. (21)						
From FY 2011 Carried Forward Earned in 2012 \$ 0.00	, ,						
Program Income Earned in FY 2012 Sale proceeds Friendship House \$ 70,000.00							
Sale proceeds Friendship House \$ 70,000.00 Reimbursement of Expenses – Travel \$ 255.00 Lease payment income \$ 2,349.95 \$ 72,604.95 Program Income Expended in FY 2012	from FY 2011		Carried Forward		Earned in 2012	\$	0.00
Sale proceeds Friendship House \$ 70,000.00 Reimbursement of Expenses – Travel \$ 255.00 Lease payment income \$ 2,349.95 \$ 72,604.95 Program Income Expended in FY 2012	5 1: 5/2042						
Reimbursement of Expenses – Travel \$ 255.00 Lease payment income \$ 2,349.95 \$ 72,604.95 Program Income Expended in FY 2012		<u> </u>	70,000,00				
Lease payment income \$ 2,349.95 \$ 72,604.95							
Program Income Expended in FY 2012 (PI) Program Income Expended — Admin. (PI) Program Income Expended — \$ (15,609.11) (PI) Program Income Expended — \$ (20,439.75) City Held Program Income (PI) Carried Forward to FY 2013 \$ 72,618.45 \$ (20,460.44) \$ 52,165.00 Revolving Loan Income (RL) Revolving Loan Income Carried Forward from FY 2011 \$ 74,066.07 City Revolving Loan Income (RL) Revolving Loan Income from Loan Repayments Earned in FY 2012 \$ 15,609.11 \$ 15,609.11 Revolving Loan Income Expended from FY 2010 funds Revolving Loan Income Expended from FY 2012 \$ (23,179.06) \$ (45,832.70) Balance of Revolving Loan (RL) Funds	· · · · · · · · · · · · · · · · · · ·						
(PI) Program Income Expended — Admin. \$ (15,609.11) (PI) Program Income Expended — VOA \$ (4,830.64) \$ (20,439.75) City Held Program Income (PI) \$ 72,618.45 \$ (20,460.44) \$ 52,165.00 Revolving Loan Income (RL) Revolving Loan Income (RL) City Revolving Loan Income (RL) Revolving Loan Income (RL) Revolving Loan Income from Loan Repayments Earned in FY 2012 \$ 15,609.11 \$ 15,609.11 Revolving Loan Income Expended from FY 2010 funds Revolving Loan Income Expended from FY 2012 \$ (22,653.64) Revolving Loan Income Expended from FY 2012 \$ (23,179.06) \$ (45,832.70) Balance of Revolving Loan (RL) Funds	Lease payment income	\$	2,349.95			\$	72,604.95
(PI) Program Income Expended — Admin. \$ (15,609.11) (PI) Program Income Expended — VOA \$ (4,830.64) \$ (20,439.75) City Held Program Income (PI) \$ 72,618.45 \$ (20,460.44) \$ 52,165.00 Revolving Loan Income (RL) Revolving Loan Income (RL) City Revolving Loan Income (RL) Revolving Loan Income (RL) Revolving Loan Income from Loan Repayments Earned in FY 2012 \$ 15,609.11 \$ 15,609.11 Revolving Loan Income Expended from FY 2010 funds Revolving Loan Income Expended from FY 2012 \$ (22,653.64) Revolving Loan Income Expended from FY 2012 \$ (23,179.06) \$ (45,832.70) Balance of Revolving Loan (RL) Funds	Program Income Evnended in EV 2012						
Admin. \$ (15,609.11) (PI) Program Income Expended - VOA \$ (4,830.64) \$ (20,439.75) City Held Program Income (PI) \$ 72,618.45 \$ (20,460.44) \$ 52,165.00 Revolving Loan Income (RL) Revolving Loan Income Carried Forward from FY 2011 \$ 74,066.07 City Revolving Loan Income (RL) Revolving Loan Income from Loan Repayments Earned in FY 2012 \$ 15,609.11 \$ 15,609.11 Revolving Loan Income Expended from FY 2010 funds \$ (22,653.64) Revolving Loan Income Expended from FY 2012 \$ (23,179.06) \$ (45,832.70) Balance of Revolving Loan (RL) Funds		-					
City Held Program Income (PI) Carried Forward to FY 2013 \$ 72,618.45 \$ (20,460.44) \$ 52,165.00 Revolving Loan Income (RL) Revolving Loan Income Carried Forward from FY 2011 \$ 74,066.07 City Revolving Loan Income (RL) Revolving Loan Income from Loan Repayments Earned in FY 2012 \$ 15,609.11 \$ 15,609.11 Revolving Loan Income Expended from FY 2010 funds Revolving Loan Income Expended from FY 2012 \$ (22,653.64) Revolving Loan Income Expended from FY 2012 \$ (23,179.06) \$ (45,832.70)				\$	(15,609.11)		
City Held Program Income (PI) Carried Forward to FY 2013 \$ 72,618.45 \$ (20,460.44) \$ 52,165.00 Revolving Loan Income (RL) Revolving Loan Income Carried Forward from FY 2011 \$ 74,066.07 City Revolving Loan Income (RL) Revolving Loan Income from Loan Repayments Earned in FY 2012 \$ 15,609.11 \$ 15,609.11 Revolving Loan Income Expended from FY 2010 funds Revolving Loan Income Expended from FY 2012 \$ (22,653.64) Revolving Loan Income Expended from FY 2012 \$ (23,179.06) \$ (45,832.70)	(PI) Program Income Expended -						
Carried Forward to FY 2013 \$ 72,618.45 \$ (20,460.44) \$ 52,165.00 Revolving Loan Income (RL) Revolving Loan Income Carried Forward from FY 2011 \$ 74,066.07 City Revolving Loan Income (RL) Revolving Loan Income from Loan Repayments Earned in FY 2012 \$ 15,609.11 \$ 15,609.11 Revolving Loan Income Expended from FY 2010 funds \$ (22,653.64) Revolving Loan Income Expended from FY 2012 \$ (23,179.06) \$ (45,832.70)		<u> </u>		\$	(4,830.64)	\$	(20,439.75)
Revolving Loan Income (RL) Revolving Loan Income Carried Forward from FY 2011 City Revolving Loan Income (RL) Revolving Loan Income from Loan Repayments Earned in FY 2012 \$ 15,609.11 Revolving Loan Income Expended from FY 2010 funds Revolving Loan Income Expended from FY 2012 \$ (22,653.64) Revolving Loan Income Expended from FY 2012 \$ (23,179.06) \$ (45,832.70)		Ś	72.618.45	Ś	(20.460.44)	Ś	52.165.00
Revolving Loan Income Carried Forward from FY 2011 City Revolving Loan Income (RL) Revolving Loan Income from Loan Repayments Earned in FY 2012 \$ 15,609.11 Revolving Loan Income Expended from FY 2010 funds Revolving Loan Income Expended from FY 2012 \$ (22,653.64) Revolving Loan Income Expended from FY 2012 \$ (23,179.06) \$ (45,832.70)	Carried Forward to F1 2013	Ψ	7 2,020110	Ŧ	(20) 100111,	τ	0-,-00:00
Forward from FY 2011 \$ 74,066.07 City Revolving Loan Income (RL) Revolving Loan Income from Loan Repayments Earned in FY 2012 \$ 15,609.11 Revolving Loan Income Expended from FY 2010 funds Revolving Loan Income Expended from FY 2012 \$ (22,653.64) Revolving Loan Income Expended from FY 2012 \$ (23,179.06) \$ (45,832.70)							
City Revolving Loan Income (RL) Revolving Loan Income from Loan Repayments Earned in FY 2012 \$ 15,609.11 Revolving Loan Income Expended from FY 2010 funds \$ (22,653.64) Revolving Loan Income Expended from FY 2012 \$ (23,179.06) \$ (45,832.70)							74.066.07
Revolving Loan Income from Loan Repayments Earned in FY 2012 \$ 15,609.11 \$ 15,609.11 Revolving Loan Income Expended from FY 2010 funds \$ (22,653.64) Revolving Loan Income Expended from FY 2012 \$ (23,179.06) \$ (45,832.70) Balance of Revolving Loan (RL) Funds	Forward from FY 2011					\$	/4,066.0/
Revolving Loan Income from Loan Repayments Earned in FY 2012 \$ 15,609.11 \$ 15,609.11 Revolving Loan Income Expended from FY 2010 funds \$ (22,653.64) Revolving Loan Income Expended from FY 2012 \$ (23,179.06) \$ (45,832.70) Balance of Revolving Loan (RL) Funds							
Revolving Loan Income Expended from FY 2012 \$ 15,609.11 \$ 15,609.11 Revolving Loan Income Expended from FY 2010 funds \$ (22,653.64) Revolving Loan Income Expended from FY 2012 \$ (23,179.06) \$ (45,832.70)		<u> </u>					
Revolving Loan Income Expended from FY 2010 funds Revolving Loan Income Expended from FY 2012 \$ (22,653.64) \$ (23,179.06) \$ (45,832.70) Balance of Revolving Loan (RL) Funds	_	\$	15 609 11			¢	15 609 11
FY 2010 funds \$ (22,653.64) Revolving Loan Income Expended from FY 2012 \$ (23,179.06) \$ (45,832.70) Balance of Revolving Loan (RL) Funds \$ (23,179.06) \$ (45,832.70)	Repayments Earned III FT 2012	7	13,003.11			Ψ.	13,003.11
FY 2010 funds \$ (22,653.64) Revolving Loan Income Expended from FY 2012 \$ (23,179.06) \$ (45,832.70) Balance of Revolving Loan (RL) Funds \$ (23,179.06) \$ (45,832.70)	Revolving Loan Income Evnended from	\vdash					
Revolving Loan Income Expended from \$ (23,179.06) \$ (45,832.70) Balance of Revolving Loan (RL) Funds				\$	(22,653.64)		
FY 2012 \$ (23,179.06) \$ (45,832.70) Balance of Revolving Loan (RL) Funds					,		
	I			\$	(23,179.06)	\$	(45,832.70)
Carried Forward to FY 2013 \$ 15,609.01 \$ (45,832.70) \$ 43,842.48	Balance of Revolving Loan (RL) Funds						
	Carried Forward to FY 2013	\$	15,609.01	\$	(45,832.70)	\$	43,842.48

Total City Held Program Income			
Carried Forward to FY 2013 (PI, RL)			\$96,007.48
NOTE:			
Funding was recovered from the following	g Public Services for rea	allocation to non-	
Public Service FY- 2012 projects:			
Cornerstone Emergency Funds			
Returned	\$57.61		
City Strengthening Families – AYCE	\$5,000.00		
	\$5,057.61		
Previously accounted for in summary:			
Cornerstone Emergency Funds			
Recovered for Reallocation non-			
Public Service activity	\$100.00		
Youth & Family Services Counseling	\$227.50		
	\$327.50		
Administration funds carried forward			
to 2012	\$46,131.06		
Public Services carried forward to			
2012	\$11,257.75		

Projec	ts Carried Forv	ward t	o FY 2012		
Carried Forward to 2012 Expended in		- 1 11			nce Remaining ed Forward to FY 2013
				_	
\$	21,413.55	\$	(21,413.55)	Ş	0.00
\$	4,855.00	\$	(4,855.00)	\$	0.00
1					
\$	896.18	\$	(896.18)	\$	0.00
\$	27,164.73	\$	(27,164.73)		\$0.00
\$	46,131.06				
<u> </u>		\$	(46.011.70)		
		\$	(119.36)	\$	0.00
Ś	50.000.00	\$	(50,000.00)	\$	0.00
,					
\$	5,703.00	\$	(5,703.00)	\$	0.00
\$	28,330.14	\$	(15,312.12)	\$	13,018.02
		4	(11 557 02)	۲	0.00
\$	11,557.92	Ş	(11,557.92)	Ş	0.00
\$	5,276.42	\$	(5,276.42)	\$	0.00
\$	5,101.40	\$	(5,101.40)	\$	0.00
\$	83.75	\$	(83.75)	\$	0.00
\$	152,108.32	\$	(139,046.31)	\$	13,018.02
		\$	(119.36)		
\$	152,183.69	\$	(139,165.67)	\$	13,018.02
	\$ \$ \$ \$ \$ \$ \$ \$ \$ \$ \$ \$ \$	\$ 21,413.55 \$ 4,855.00 \$ 896.18 \$ 27,164.73 \$ 46,131.06 \$ 50,000.00 \$ 5,703.00 \$ 28,330.14 \$ 11,557.92 \$ 5,276.42 \$ 5,101.40 \$ 83.75	Carried Forward to 2012 \$ 21,413.55 \$ \$ 4,855.00 \$ \$ 496.18 \$ \$ 27,164.73 \$ \$ 46,131.06 \$ \$ 50,000.00 \$ \$ 5,703.00 \$ \$ 28,330.14 \$ \$ 11,557.92 \$ \$ 5,101.40 \$ \$ 83.75 \$ \$ 152,108.32 \$	\$ 21,413.55 \$ (21,413.55) \$ 4,855.00 \$ (4,855.00) \$ 896.18 \$ (896.18) \$ 27,164.73 \$ (27,164.73) \$ 46,131.06 \$ (46,011.70) \$ (119.36) \$ 50,000.00 \$ (50,000.00) \$ 5,703.00 \$ (11,557.92) \$ 11,557.92 \$ (11,557.92) \$ 5,276.42 \$ (5,276.42) \$ 5,101.40 \$ (5,101.40) \$ 83.75 \$ (83.75) \$ (119.36)	Carried Forward to 2012 Expended in FY 2012 \$ 21,413.55 \$ (21,413.55) \$ \$ 4,855.00 \$ (4,855.00) \$ \$ 4,855.00 \$ (27,164.73) \$ 46,131.06 \$ (27,164.73) \$ 46,131.06 \$ (46,011.70) \$ \$ (119.36) \$ \$ 50,000.00 \$ (50,000.00) \$ \$ 5,703.00 \$ (5,703.00) \$ \$ 28,330.14 \$ (15,312.12) \$ \$ 11,557.92 \$ (11,557.92) \$ \$ 5,276.42 \$ (5,276.42) \$ \$ 5,101.40 \$ (5,101.40) \$ \$ 83.75 \$ (83.75) \$ \$ 152,108.32 \$ (139,046.31) \$

FY 2012 Funded Projects									
B-2012-MC-46-0002	FY	12 ALLOCATION	EXP	ENDED IN FY 12	REMA	BALANCE INING CARRIED WARD TO FY13			
Administration AMENDED TO	\$	107,646.00							
\$107,646	\$	91,346.00	\$	(57,696.77)	\$	33,649.23			
Entitlement funds	\$	16,300.00	\$	(15,629.80)	٧	670.20			
Program Income	٦	10,300.00	٦	(13,023.80)		070.20			
Housing									
City Rehabilitation Escrow									
Expense	\$	1,000.00	\$	(0.00)	\$	1,000.00			
Black Hills Area Habitat for				<i>/</i>	4				
Humanity	\$	35,000.00	\$	(23,397.00)	\$	11,603.00			
Dakota Land Trust	\$	55,000.00	\$	(42,522.75)	\$	12,477.25			
Rapid City Community	\$	35,000.00	\$	(5,250.00)	\$	29,750.00			
Development Corporation Teton Coalition	\$	35,000.00	\$	(0.00)	\$	35,000.00			
Teton Coantion	ې	33,000.00	ې	(0.00)	ې	33,000.00			
Public Facilities and Improvements									
Canyon Lake Senior Center	\$	50,000.00	\$	(48,386.51)	\$	1,613.49			
Cornerstone Rescue Mission	\$	112,690.71	\$	(112,690.71)	\$	0.00			
Goodwill	\$	5,000.00	\$	(5,000.00)	\$	0.00			
Minneluzahan Senior Center	\$	70,000.00	\$	(60,183.25)	\$	9,816.75			
Stepping Stones	\$	6,445.00	\$	(6,445.00)	\$	0.00			
Working Against Violence, Inc. (Recovered \$29.36)	\$	2,000.00	\$	(1,970.64)	\$	0.00			
Public Services									
Behavior Management Systems	\$	42,574.00	\$	(34,912.59)	\$	7,661.41			
Dakota Plains Legal Service	\$	5,000.00	\$	(5,000.00)	\$	0.00			
Help!Line Center 211	\$	5,000.00	\$	(4,721.78)	\$	278.22			
Salvation Army	٧	3,000.00	Y	(4,721.70)	Y	270.22			
(Recovered \$80.26)	\$	8,000.00	\$	(7,919.74)	\$	80.26			
Working Against Violence, Inc.	\$	5,000.00	\$	(5,000.00)	\$	0.00			
Youth & Family Services	\$	5,000.00	\$	(5,000.00)	\$	0.00			
Volunteers of America Dakotas	\$	6,519.00			\$	0.00			
Entitlement funds	\$	1,688.36	\$	(1,688.36)	\$	0.00			
Program Income	\$	4,830.64	\$	(4,830.64)	\$	0.00			
. 5				,					
ENTITLEMENT TOTALS FY 2012									
CF/EXPENDED/BAL TO 2013	\$	684,909.07	\$	(427,785.10)	\$	142,929.61			
PROGRAM INCOME TOTALS FY 2012 CF/EXPENDED/BAL TO 2013	\$	21,130.64	\$	(20,460.44)	\$	670.20			
TOTALS FOR FY 2012	\$	591,874.71	\$	(448,245.54)	\$	143,599.81			

DING CA	ARRIED FORWA	ARD TO	2013		
\$	13,018.02				
\$	142,929.61	\$	155,947.63		
\$	6,674.98				
	74,902.46				
\$	4,982.81	\$	86,560.25		
				\$	242,507.88
ć	42 042 20	ć	42 042 20	ć	12 012 10
۶	43,842.38	Ş	43,842.38	Ş	43,842.48
				\$	286,350.36
	0.00				
	26.05				
	0.00				
	26.05				26.05
				\$	286,376.41
	\$ \$ \$	\$ 13,018.02 \$ 142,929.61 \$ 6,674.98 \$ 74,902.46 \$ 4,982.81 \$ 43,842.38 \$ 0.00 26.05 0.00	\$ 13,018.02 \$ 142,929.61 \$ 6,674.98 \$ 74,902.46 \$ 4,982.81 \$ 43,842.38 \$ 0.00 26.05 0.00	\$ 13,018.02 \$ 142,929.61 \$ 155,947.63 \$ 6,674.98 \$ 74,902.46 \$ 4,982.81 \$ 86,560.25 \$ 43,842.38 \$ 43,842.38 0.00 26.05 0.00	\$ 13,018.02 \$ 142,929.61 \$ 155,947.63 \$ 6,674.98 \$ 74,902.46 \$ 4,982.81 \$ 86,560.25 \$ \$ 43,842.38 \$ 43,842.38 \$ \$ \$ \$ \$ \$ \$ \$ \$ \$ \$ \$ \$ \$ \$ \$ \$ \$ \$

Table 7: Geographic Distribution and Location of Investments

Project Name	Target Area	Goals Supported	Needs Addressed	Funding Expended
Administration and Planning	Rapid City Corporate Limits	Acquisition for Housing Rehabilitation - Existing Housing Public Facilities Legal Assistance Counseling Services Housing First - Rent/Utilities/Deposit Assistance	CDBG Administration and Planning	Total Expended: \$119,457.63 CDBG: FY11- \$46,011.70 FY12- \$57,696.77
		Homeless Prevention Mental Health Treatment and Services Emergency Shelter		Program Income: FY11- \$119.36 FY12- \$15,629.80
City of Rapid City Neighborhood Restoration Loan Program	Rapid City Corporate Limits CT 102 City Center	Rehabilitation - Existing Housing	Housing Rehabilitation Handicap Services and Modifications	Total Expended: \$45,832.70 CDBG: \$0.00
	CT 103 - Silver St & N. Haines area CT 104 Knollwood Area CT 114 North of 190 CT -107 Old Robbinsdale			Revolving Loan Fund: FY10- \$22,653.64 FY12- \$23,179.06
Black Hills Habitat for Humanity	Rapid City Corporate Limits	Acquisition for Housing	Property Acquisition for Benefit of LMI Persons	Total Expended: \$23,397.00 CDBG: FY12- \$23,397.00
Dakota Land Trust	Rapid City Corporate Limits	Acquisition for Housing	Property Acquisition for Benefit of LMI Persons	Total Expended: \$92,522.72 CDBG: FY11- \$50,000.00 FY12- \$42,522.75

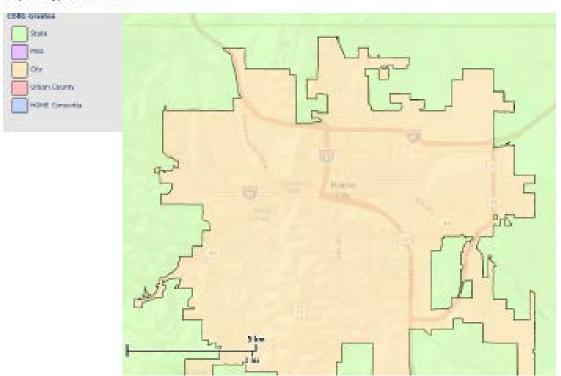
Rapid City Community	Rapid City Corporate	Acquisition for Housing	Property Acquisition for Benefit of LMI Persons	Total Expended: \$97,042.28
Development Corporation	Limits			CDBG FY10-:
Corporation				\$21,413.55
				FY12-
				\$5,250.00
				Program Income(RE): \$70,378.73
Teton Coalition, Inc.	Rapid City Corporate Limits	Acquisition for Housing	Property Acquisition for Benefit of LMI Persons Acquisition Cost Assistance for	Total Expended: \$17,014.66
	Limits		Homeownership	CDBG:
				FY11
				\$15,312.12
				FY12
				\$0.00
				Program Income
				(RE):
				\$1,702.54
Lutheran	Rapid City	Rehabilitation - Existing	Public Facilities - Fire Sprinkler	Total Expended:
Social Services -	Corporate Limits	Housing	Systems	\$12,148.00
Stepping	CT 102			CDBG:
Stones	City			FY11-\$5,703.00
Program	Center			FY12: \$6,445.00
Western	Rapid City	Rehabilitation –	Public Facilities – Handicap	Total Expended:
Resources for Dis-Abled	Corporate Limits	Residential Rental/Ownership	Accessibility	\$11,557.92
Independence	Lillies	Nentally Ownership		CDBG FY11:
				\$11,557.92
Canyon Lake	Rapid City	Public Facilities	Public Facilities - Senior	Total Expended:
Senior Center	Corporate		Facilities	\$48,386.51
	CT - 111			CDBG FY12:
	Sioux			\$48,386.51
	Park/Old			
	Canyon Lake			
Cornerstone	Rapid City	Emergency Shelter	Public Facility – Emergency	Total Expended:
Rescue	Corporate		Shelter	\$112,690.71
Mission	Limits			CDBG FY12:
				\$112,690.71

Goodwill	Rapid City	Public Facilities	Public Facilities – Removal	Total Expended:
Industries	Corporate Limits		Architectural Barriers	\$5,000.00
				CDBG FY12:
				\$5,000.00
Minneluzahan	Rapid City	Public Facilities	Public Facilities - Seniors	Total Expended:
Senior Center	Corporate Limits			\$60,183.25
				CDBG FY12:
14/41//	D 1160	5 Cl II	0.11: 5.33:	\$60,183.25
WAVI	Rapid City Corporate Limits	Emergency Shelter	Public Facilities – Emergency Shelter Domestic Violence	Total Expended: \$1,970.64
				CDBG FY12:
				\$1,970.64
Wellspring,	Rapid City	Public Facilities	Public Facilities - Energy	Total Expended:
Inc.	Corporate Limits		Efficiency Improvements	\$4,855.00
	CT - 111			CDBG FY10:
	Sioux Park/Old			\$4,855.00
	Canyon			
	Lake			
Western	Rapid City	Public Facilities	Public Facilities – General /	Total Expended:
Resources for Dis-Abled	Corporate Limits		Disabilities	\$11,557.92
Independence				CDBG FY11:
				\$11,557.92
Behavior	Rapid City	Public Service: Mental	Medical, Dental, Eye, &	Total Expended:
Management Systems	Corporate Limits	Health Treatment and Services	Medications Case Management	\$40,189.01
				CDBG FY11:
				\$5,276.42 CDBG FY12:
				\$34,912.59
Cornerstone	Rapid City	Public Service:	Emergency Housing Assistance	Total Expended:
Rescue Mission	Corporate Limits	Homeless		\$896.18
				CDBG FY10:
				\$896.18
Dakota Plains	Rapid City	Public Service	Legal Services	Total Expended:
Legal Services	Corporate Limits			\$5,000.00
				CDBG FY12:
				\$5,000.00
Help!Line	Rapid City	Public Service –	Referrals to presumed low	Total Expended:
Center 211	Corporate Limits	General	income services	\$4,721.78
				CDBG FY12:
				\$4,721.78

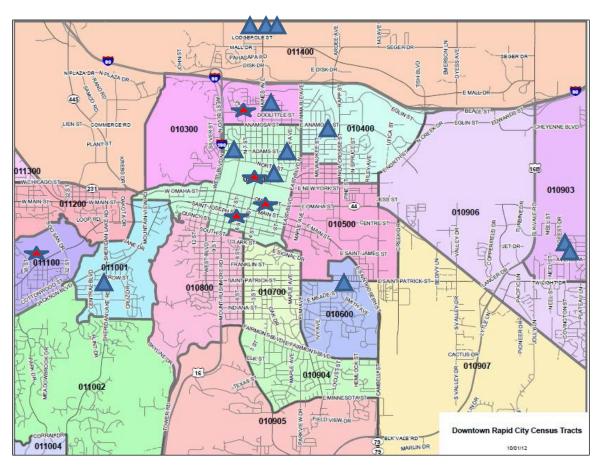
The	Rapid City	Public Service -	Housing First Assistance	Total
Salvation	Corporate	Homeless Prevention	Utility Bills	Expended:
Army	Limits	Tromeress Frevention	Stilley Bills	\$13,021.14
7	Litties			713,021.1 4
				CDBG FY11:
				\$5,101.40
				CDBG FY12:
				\$7,919.74
WAVI	Rapid City	Emergency Shelter	Domestic Violence Shelter &	Total
l WAVI	Corporate	Lineigency Sherter	Counseling	Expended:
	Limits		Counseling	\$5,000.00
	Lillics			\$3,000.00
				CDBG FY12:
				\$5,000.00
Youth and	Rapid City	Public Facilities	Public Facilities - Energy Efficiency	Total
Family	Corporate	Fublic Facilities	Improvements	Expended:
Services,	Limits		Improvements	\$5,083.75
Inc.	LIIIIICS			35,063.75
IIIC.				CDBG FY11:
				\$83.75
				CDBG FY12:
				\$5,000.00
Volunteer	Danid City	Housing First -	Housing First Assistance	\$3,000.00 Total
of	Rapid City	_	Housing First Assistance	
	Corporate	Rent/Utilities/Deposit		Expended:
America, Dakotas	Limits	Assistance		\$6,519.00
Dakotas				CDBG FY12:
				\$1,688.36
				\$1,000.30
				Drogram
				Program Income (PI):
				\$4,830.64
			TOTAL EVERNINES FUNDS	CDBG FY10:
			TOTAL EXPENDED FUNDS	<mark>\$21,164.73</mark>
				CDBG FY11:
			TOTAL EXPENDED FUNDS	\$139,046.31
				φ133)0 10.31
				CDBG FY12:
			TOTAL EXPENDED FUNDS	\$427,785.10
				\$427,765.1U
				Program
			TOTAL EXPENDED FUNDS	Income (PI):
			10 11 12 271 211 22 7 311 23	\$20,579.80
			TOTAL EXPENDED FUNDS	Revolving Loan Income (RL):
			TOTAL EXPENDED FUNDS	
				\$72,081.27
			TOTAL ALL FUNDS EXPENDED IN	4
			FY 2012	\$744,047.80

Map 1: Corporate Limits of Rapid City

CDBG Boundary Area Rapid City, South Dakota



Map 2 Geographic Location of Investments



Public Services – Community Wide
Housing Projects

Public Facilities & Improvements

Geographic Location Narrative

Rapid City is located in Pennington County in western South Dakota. Community Development Block Grant projects must be located within the Corporate Limits of Rapid City.

All projects were located within the corporate limits of the City of Rapid City, or the recipients of the services reside within the corporate limits.

Projects conducted in FY 2012 provided or assisted low-income households in acquiring affordable housing in almost all areas of the city and public service agencies served residents from all areas of the community.

Housing projects carried out by the Dakota Land Trust, Black Hills Area Habitat for Humanity, Teton Coalition, Lutheran Social Services - Stepping Stones and Rapid City Community Development Corporation included single-family housing for ownership and rehabilitation on

rental property that provides transitional housing to homeless youth. The housing projects were well distributed in most areas of town, with the largest percentage in North Rapid, an area of slightly lower housing prices. The projects included new construction and purchase of existing housing in areas north of I-90, North Rapid City, Rapid Valley, south-east Rapid City and west Rapid City. The apartment rehabilitation project was located in the city center area near downtown. Public Facility improvement projects were conducted to improve safety, handicap accessibility, and energy efficiency and functionality for facilities that serve primarily or presumed-to-be low-income people. Facilities included the Canyon Lake Senior Center located on the west side of Rapid City, the Goodwill facility in North Rapid City, and the Cornerstone Rescue Mission, Minneluzahan Senior Center, and Working Against Violence, all located in the city center area.

Leveraging and Match Narrative

Matching funds are not currently required for projects receiving Community Development Block Grant (CDBG) funds. However funding decisions do take into consideration the use of leveraged funds for projects. The City and local agencies are aggressive in pursuing funding sources for needed services.

Local funding sources, agencies and government services have come together to form a very strong collaboration for addressing high priority issues and pursuing grants to address them. The community seeks partnerships for projects rather than duplications of services, and as a result problems are being addressed, goals are being achieved and funds are being leveraged to go even farther. In 2012, Agencies leveraged a total of \$2,419,517; \$5 from other funding sources for every \$1 of CDBG funds used for CDBG funded activities. The amount of leveraged funds has dropped from previous years due to budget cuts and reduced private donations caused by the economic downturn. Local funds increased, lessening the impact of declining federal and state dollars. The activities and funding shown do not include program administration for the grant.

Table 8 shows the total amounts of Federal, State, local, and private dollars leveraged for CDBG funded projects for FY 2012:

TABLE 8 TOTAL FUNDS LEVERAGED - FY 2012								
Source of Funds	Dollar Amount							
CDBG	\$	483,228						
Federal Funds (Other)	\$	688,967						
State Funds	\$	315,640						
Local Funds	\$	949,389						
Private Donations	\$	5,521						
Fees & Interest Income	\$	0.00						
In-Kind	\$	0.00						
United Way	\$	0.00						
Mortgages	\$	0.00						
Total Leveraged Funds	\$	2,419,517						

TABLE 9
FUNDS LEVERAGED BY CDBG PROJECTS for FY 2012

Agency	Pro	eject costs		equested CDBG	Allocated CDBG	Federal Funds	ate Funds	Agency/ Local Funds	Private onations	 es & rest	In Kin	ıd	Uni	ted ay	Mortgage
Behavior Management Systems	\$	42,574	\$	42,574	\$ 42,574	\$ -	\$ -	\$ -	\$ -	\$ _	\$	-	\$	-	\$ -
Black Hills Area Habitat for Humanity	\$	114,527	\$	107,000	\$ 35,000	\$ -	\$ -	\$ 7,527	\$ 40,000	\$ -	\$	-	\$	-	\$ -
Canyon Lake Senior Center	\$	197,247	\$	49,225	\$ 50,000	\$ -	\$ -	\$ 146,022	\$ 2,000	\$ -	\$	-	\$	-	\$ -
Cornerstone Rescue Mission – Men's Mission	\$	200,000	\$	64,000	\$ 112,690	\$ -	\$ -	\$ -	\$ 87,310	\$ -	\$	-	\$	-	\$ -
Dakota Land Trust	\$	303,500	\$	75,000	\$ 55,000	\$ 80,000	\$ 25,000	\$ 14,000	\$ 50,000	\$ -	\$	-	\$	-	\$ -
Dakota Plains Legal Services	\$	110,700	\$	5,000	\$ 5,000	\$ 101,700	\$ -	\$ 19,500	\$ -	\$ _	\$		\$	-	\$ -
Goodwill Industries – Wall Street Mission	\$	52,185	\$	22,025	\$ 5,000	\$ -	\$ -	\$ 30,160	\$ -	\$ -	\$	1	\$	-	\$ -
Help! Line Center	\$	74,386	\$	5,000	\$ 5,000	\$ -	\$ 9,000	\$ 58,786	\$ 16,000	\$ -	\$	-	\$	-	\$ -
Lutheran Social Services	\$	6,445	\$	6,445	\$ 6,445	\$ -	\$ -	\$ -	\$ -	\$ -	\$	-	\$	-	\$ -
Minneluzahan Senior Center	\$	70,000	\$	70,000	\$ 70,000	\$ <u>-</u>	\$ -	\$ -	\$ -	\$ -	\$	-	\$	-	\$ -
Rapid City Community Development Corp (RCCDC)	\$	290,000	\$	100,000	\$ 35,000	\$ _	\$ -	\$ 190,000	\$ -	\$ _	\$	1	\$	_	\$ -
Salvation Army	\$	190,160	\$	12,000	\$ 8,000	\$ -	\$ 85,660	\$ 2,500	\$ 90,000	\$ -	\$	-	\$	-	\$ -
Teton Coalition	\$	207,976	\$	80,000	\$ 35,000	\$ -	\$ -	\$ 123,900	\$ 4,076	\$ -	\$	-	\$	-	\$ -
Volunteers of America - Dakotas	\$	291,914	\$	15,000	\$ 6,519	\$ 255,325	\$ -	\$ -	\$ 21,589	\$ -	\$		\$	_	\$ -
Working Against Violence (WAVI)	\$	2,000	\$	2,000	\$ 2,000	\$ -	\$ -	\$ -	\$ _	\$ 	\$	-	\$	-	\$ -
Working Against Violence (WAVI)	\$	641,980	\$	26,500	\$ 5,000	\$ 251,942	\$ 81,780	\$ 172,758	\$ 109,000	\$ -	\$	-	\$	=	\$ -
Youth and Family Services	\$	348,982	\$	5,000	\$ 5,000	\$ -	\$ 114,200	\$ 184,236	\$ 45,546	\$ -	\$	-	\$	-	\$ -
Total	Leve	raged Fund	s by	Category	\$ 483,228	\$ 688,967	\$ 315,640	\$ 949,389	\$ 465,521	\$ -	\$	-	\$	-	\$ -
	то	TAL FUNDS	LE\	/ERAGED											\$2,419,517

CR-20 Affordable Housing

Overview

Housing needs as identified by the community and in the Consolidated Plan center around 4 key issues:

- Lack of affordable housing
- Substandard housing
- Lack of affordable efficiency apartments and one (1) bedroom units
- Shortage of gap assistance for rent for very low income people

Affordable housing is difficult to address because "affordability" is dependent on each person's situation. Affordability issues stem from wages not high enough for a person's taste in homes, other credit obligations that don't leave enough for the market rents, size of family dictating the space requirements for the household, cost of land in the area a person wants to live, and construction costs due to material shortages or local building requirements.

Typically, affordability is based on a house rent or payment that is 30% of a person's income or less. However, the open market dictates the rent or mortgage payment. Very low income people end up paying a larger percentage of their income in order to secure housing when there is no assistance available. Assistance programs to "bridge the gap" in rents and acquisition costs of housing are needed to help low-to-moderate income people avoid homelessness or secure decent housing at an affordable rate, however they are difficult to sustain as rent costs continue to climb and incomes stay flat.

Land costs, rising construction costs, and tightening of lending regulations have significantly impacted the housing market over the past five years and the ability of low income people to afford their own home, even with the current low interest rates.

Substandard housing affects not only the people living in it, but the neighborhoods around it. The 2006-2010 American Community Survey shows that just over thirty percent (30.6%) of the housing in Rapid City is over fifty (50) years old and over forty-two percent (42.5%) is over 40 years old. At this age, if homes have not been well cared for and maintained, they will require major repairs and upgrades to avoid economic obsolescence. There are three (3) main areas of Rapid City experiencing issues of substandard homes, North Rapid, Robbinsdale Area and the center city area. The estimated number of pre-1970 homes in Rapid City totals 12,625 homes. The study also shows that approximately one hundred fifteen (115) housing units lack complete plumbing facilities and one hundred forty-three (143) lack complete kitchen facilities. One hundred ninety (190) homes indicated they use no heating fuel. Additionally, tenants and emergency personal notify the city of substandard living conditions due to mold, mildew, and structural problems.

Therefore funding in 2012 and the previous 5 years has been targeted at those issues that our limited funding could make an impact on – rehabilitation of existing units for sustainability, handicap modifications for improved access, supporting the Dakota Land Trust to ensure permanent affordability, and providing gap assistance for low-income households so they could obtain homeownership. Table 7 describes the various categories for housing assistance, the goals, and the FY 2012 accomplishments along with accomplishment totals for the 5 year period of the Consolidated Plan from 2008 through 2012.

TABLE 10 Housing Accomplishments FY 2008 - FY 2012										
Category	5 Year Goal	FY 2008	FY 2009	FY 2010	FY 2011	FY 2012	5 Year Total			
		# Units	# Units	# Units	# Units	# Units	YTD # Units			
REHABILITATION OF EXISTING PROPERTIES										
Owner Occupied Rehab	30 homes	4 homes	12 homes	2 homes	7 homes	7 homes	YTD # Homes = 32			
Extremely Low Income	15		4 - *WRDI		1 -*WRDI	3-RC/NRP	8			
Very Low Income	10	3-RC/NRP	7 – RC/NRP	1- RC/NRP	1- RC/NRP; 1 - *WRDI	3-RC/NRP	16			
Low Income	5	1-RC/NRP	1 – RC/NRP	1-RC/NRP	4-RC/NRP	1-RC/NRP	8			
					% of Goal	10	1%			
Special Populations – Handicap Accessibility Modifications	40 homes	8 homes	5 homes	0 homes	34 homes	0 homes	YTD # Homes =			
Modifications							47			
Owner Occupied Homes	20	1	3	0	32	0				
Owner Occupied	20	1 1-RC/NRP	3 3-WRDI	0	32 1-WRDI	0	47			
Owner Occupied Homes	20			0		0	36			
Owner Occupied Homes Extremely Low Income				0	1-WRDI; 30-WRDI	0	47 36 5			

	TABLE 10 Housing Accomplishments FY 2008 - FY 2012										
Category	5 Year Goal	FY 2008	FY 2009	FY 2010	FY 2011	FY 2012	5 Year Total				
		# Units	# Units	# Units	# Units	# Units	YTD # Units				
Rental Units	20	7	2	0	2	0	11				
Extremely Low Income	20	5-WRDI	1-WRDI		1-WRDI		7				
Very Low Income		2-WRDI	1-WRDI		1-WRDI non-CDBG		4				
Low Income							0				
% of Goal						50%					
	А	CQUISITION	REHAB FOR	HOMEOWN	IERSHIP						
Homeownership Acquisition Rehab	3 homes	0 homes	0 homes	0 homes	2 homes	0 homes	YTD # Homes = 2				
Extremely Low Income	1										
Very Low Income	1				2-Habitat non-CDBG		2				
Low Income	1										
					% of Goal	67	7%				
		ı	HOMEOWNE	RSHIP							
Homeownership Acquisition Property	10 homes	2 Properties	5 Properties	3 Properties	5 Properties	2 Properties	YTD # Homes = 17				
Extremely Low Income	1										
Very Low Income	2	1-Habitat	3-Habitat; 1-RCCDC		*3- Habitat	1- *Habitat 1-RCCDC	10				
Low Income	7	1-Habitat	1-Habitat	2 - RCCDC; 1-Habitat	2- RCCDC		7				

	TABLE 10 Housing Accomplishments FY 2008 - FY 2012								
Category	5 Year Goal	FY 2008	FY 2009	FY 2010	FY 2011	FY 2012	5 Year Total		
		# Units	# Units	# Units	# Units	# Units	YTD # Units		
*RC Afford Housing/Habi 2012; 3	itat purchased 5 l 3 construction no		2 sold/closed in		% of Goal	17	0%		
Homeownership Acquisition Cost Assistance	40 homes	19 homes	12 homes	10 homes	6 homes	9 homes	YTD #Homes = 56		
Extremely Low Income			1-Teton		2-Teton	1-Teton; 1-RCCDC	5		
Very Low Income	40	10-Teton; 2-RCCDC	3-Teton: 3-RCCDC		4-Teton	3-Teton; 1-RCCDC	26		
Low Income		7-RCCDC	3-RCCDC; 2-Teton	2-RCCDC; 8-Teton		3-RCCDC	25		
					% of Goal	14	140%		
	Н	OMEOWNERS	SHIP PROPERT	IES FOR LAN	D TRUST				
Acquisition for Homeownership/ Property for Land Trust	10 properties	0 properties	1 properties	0 properties	0 properties	3 properties	YTD # properties = 4		
Extremely Low Income									
Very Low Income									
Low Income	10		1 lot purchased/ RCCDC			3 Lots Purchased- Dakota Land Trust	4		
					% of Goal	4(0%		
			RENTAL PROP	ERTIES					
Purchase Rental Units– Subsidized	46 units	# Units	# Units	# Units	# Units	# Units	YTD # Units = 0		
					% of Goal	9	%		

TABLE 10 Housing Accomplishments FY 2008 - FY 2012									
Category	5 Year Goal	FY 2008	FY 2009	FY 2010	FY 2011	FY 2012	5 Year Total		
		# Units	YTD # Units						
Rehabilitation	60 units						60 units *		
Pennington Co. Housing							60 units *		
Information taken from	* Note - non-CDBG % of Goal dollars used Information taken from direct monthly reporting.								

Progress In Providing Section 215 Affordable Housing For Rental And Owner Households

Section 215 Affordable Housing for rental units and homeownership are defined as:

Rental Housing

A rental housing unit is considered to be an affordable housing unit if it is occupied by a low income household or individual and bears a rent that is the lesser of:

- (1) the Existing Section 8 Fair Market Rent (FMR) for comparable units in the area or,
- (2) 30 percent of the adjusted income of a household whose income equals 65 percent of the median income for the area, except that HUD may establish income ceilings higher or lower than 65 percent of the median because of prevailing levels of construction costs or fair market rents, or unusually high or low family incomes.

Homeownership

- (a) Housing that is for purchase (with or without rehabilitation) qualifies as affordable housing if it:
 - (1) is purchased by a low-income, first-time homebuyer who will make the housing his or her principal residence; and
 - (2) has a sale price which does not exceed the mortgage limit for the type of single family housing for the area under HUD's single family insuring authority under the National Housing Act.
- (b) Housing that is to be rehabilitated, but is already owned by a household when assistance is provided, qualifies as affordable if the housing:
 - (1) is occupied by a low-income household which uses the housing as its principal residence, and
 - (2) has a value, after rehabilitation that does not exceed the mortgage limit for the type of single family housing for the area, as described above.

All CDBG funded housing projects completed in 2012 met the Section 215 definition of affordable housing as defined in 24 CFR 92.252 (rental housing) and 24 CFR 92.254 (homeownership).

Goals, Outcomes and Problems Encountered In Meeting Goals

Rapid City's five year objective was to maintain the existing housing stock, eliminate substandard conditions in homes of low- income households so they can remain in their homes, and provide subsidy for housing to help keep costs low enough to maintain affordability for those in the lowest income categories.

The City exceeded the goals set for rehabilitation of existing owner-occupied housing stock, property acquisition for construction of new housing for low-income households, handicap modifications of homes so people could remain in their homes, and acquisition assistance for low-income homebuyers so they can have stability and begin building assets. Seventy-nine (79) rehab projects were accomplished, with forty-seven (47) providing handicap modifications. Homeownership was made possible for an additional seventy-nine (79) low-income households, with forty-three (43) of those households making less than 50% of the HUD Area Median Income, and five (5) households made less than 30% of the area median income.

One area of difficulty experienced, that is still a problem, is the difficulty for buyers to obtain mortgage loans since the tightening of lending regulations. Housing agencies have struggled to find ready-to-go buyers, even with the assistance they provide, and high land and property costs continue to make it difficult to keep purchase prices affordable to low-income people.

We were not able to meet our goal for placing properties in the Dakota Land Trust within this five (5) year period. The concept of a Land Trust is new in our area, with the Dakota Land Trust being the first one in South Dakota, and it has taken a couple of years to get it established and educate the community and housing agencies on what it is and how it can benefit our community. There is more acceptance of it now and housing agencies are starting to work in partnership with Dakota Land Trust, so we expect to see more participation in the next five (5) years.

An area we were not able to make progress in was in additional affordable apartments for single persons or couples without children. Agencies interested in pursuing such projects had difficulty in accessing financing and being able to have a cash-flow project with the government funding restrictions and lack of additional Section VIII vouchers or other gap assistance for meeting fair market rents. We will continue to pursue this in the coming five years, making it one of the top priorities.

Household Accomplishments by Race and Ethnicity

Rapid City's minority population makes up almost twenty percent (19.6%) of the population with American Indian/Alaska Natives being the largest minority group at 12.4%.

American Indian/Alaska Natives experience a disproportionate higher rate of persons who are homeless and who experience housing problems as listed below for persons making 30% of the Area Median Income (AMI). The four housing problems referenced include: 1) Housing lacking complete plumbing; 2) housing lacking complete kitchen facilities; 3) cost burden paying more than 30% of their gross income for housing; 4) over crowding with more than one person per room.

Emphasis to improve access to affordable housing for minorities, in particular American Indians/Alaska Natives was also a priority in the Consolidated Plan. American Indian/Alaska Natives made up twenty-five percent (25%) of people receiving housing assistance over the 5 years. Table 8 shows the number of persons served by race and ethnicity.

TABLE #11 2008 - 2012 CDBG Beneficiaries by Racial/Ethnic Category

			20	008 - 2012	
	RACE	Persons	Hispanic Persons	Households	Hispanic Households
	White	0	0	267	9
	Black/African American	0	0	1	0
	Asian	0	0	0	0
	American Indian/Alaskan Native	0	0	97	6
	Native Hawaiian/Other Pacific Islander	0	0	0	0
Housing	American Indian/Alaskan Native & White	0	0	15	2
Housing	Asian & White	0	0	0	0
	Black/African American & White	0	0	2	0
	Amer. Indian/Alaskan Native & Black/African Amer.	0	0	2	0
	Other multi-racial	0	0	4	0
	Asian /Pacific Islander	0	0	0	0
	Hispanic	0	0	0	0
	Total Housing	0	0	388	17
	Total Minorities Assisted			120	11
	Total % American Indian/ Alaska Native (only)			25%	35.3%

Impact of Outcomes on Future Annual Action Plans

While we were able to exceed our goals in several areas of the housing plan, it has not been sufficient to meet all the needs, and with further decreases in funding looming, there is a real possibility that the need will increase even more.

Single family homeownership is still a high priority and important part of our plan for raising people out of poverty through asset building. However, with the slow housing market and difficulty in getting financing for projects for both buyers and developers, it probably will not be our primary target in the next Consolidated Plan.

We will focus funding on the greater need for smaller apartments for singles and couples in order to address homeless issues, and emergency shelter rooms for homeless families and youth.

We will also be putting an emphasis on projects that will ensure long term affordability for persons in the lower income levels, such as those that will utilize the land trust or provide deep subsidy to reduce costs for low-income households.

CR-25 Homeless and Other Special Needs

Overview

Rapid City has placed a high priority on addressing the needs of the homeless and supporting non-profit agencies' efforts for moving the homeless to permanent affordable housing with the supportive services needed to stabilize the households.

Outreach to Homeless and Assessment of Individual Needs

The Black Hills Area Homeless Coalition and Community Service Connections joined forces this year to broaden the scope of issues that each deals with and to leverage the strengths of the over forty member agencies to address high priority issues in the community, as described in the 2011 Community Needs Assessment and the Rapid City Consolidated Plan. In FY 2012 the Veterans Administration partnered with them and did outreach to the homeless and veterans by providing a "one-stop" center where veterans and the homeless were able to access information, services, medical check-ups, eye exams, haircuts, employment assistance, clothing vouchers for interview clothing, personal care items and a meal at one convenient location. Agencies providing funding assistance for housing were also present to link people to programs they might be eligible for.

Addressing Emergency Shelter and Transitional Housing Needs of Homeless

Cornerstone Rescue Mission, Cornerstone Women & Children's Home, and Working Against Violence, Inc. (WAVI) provide emergency shelter, counseling and case management to the homeless and victims of domestic violence. Cornerstone Rescue Mission provides 3 meals daily to the homeless and anyone else in the community with food insecurity. Their kitchen was outdated and no longer functional for meeting the needs of the number of people participating in the meal service. Funding was provided to update the kitchen, bringing it into code compliance, while providing a more functional space.

There is still a need for separate quarters to house families, so that the males do not have to be separated from the female family members and emergency shelter for homeless youth. These are a little more difficult, in that supportive services must be provided on site and funding is very limited. These are two high priorities for the next five year consolidated plan.

Homeless Services for Transition to Permanent Housing & Independent Living

Funds were provided to WAVI to provide emergency shelter services and counseling support of homeless women and children who are victims of domestic violence. WAVI assists battered women by providing emergency shelter, counseling, and assistance with transitioning to their own apartment, if needed, through use of other assistance funds or referrals to other agencies.

Dakota Plains Legal Services provided legal advice and representation to the homeless, victims of domestic violence, low-income people and the elderly to resolve civil matters.

Salvation Army received funding to provide assistance for accessing housing through utility deposits or paying off delinquent utility bills.

Lutheran Social Services received funding for renovations to improve energy efficiency and the livability of transitional apartments for homeless youth exiting the foster care or juvenile detention systems. The apartments provide youth with safe affordable housing, supportive services and life skills training for a successful transition to their independence.

Volunteers of America received funding to provide housing assistance to homeless families in the form of short-term housing assistance, up to 3 months, and/or rent deposits to help move the homeless into housing and provide the short-term "safety net" so they could get established and stabile, more successfully achieving self-sufficiency.

The Rapid City Offender Re-Entry Program received funding from the Department of Justice Second Chance Act to provide assistance for temporary, transitional, and permanent housing for homeless offenders as well as supportive services needed for their mental health, substance abuse and living skills stabilization. Services are provided as collaborative effort of city, county, and state agencies, non-profit service providers, medical and mental health facilities, housing providers, family support agencies, the Department of Corrections, and faith-based organizations. The collaboration has developed a program to assist offenders with their reintegration into the community and reduce recidivism. The program receives referrals from the State Department of Corrections and self-referrals of returnees in the community who need assistance.

Shortening Period of Homelessness and Preventing Repeat Homelessness

Rapid City has adopted a Plan to End Chronic Involuntary Homelessness that includes a "housing first" focus. The CDBG funding provided to Salvation Army and Volunteers of America were used to move people quickly into housing.

Pennington County Health and Human Services and Western SD Community Action also made funds available for the homeless to acquire housing with short-term assistance for rent and utilities.

Additionally, the Rapid City Reentry Program provides transitional and permanent housing assistance to move quickly into housing for those meeting the Second Chance Act eligibility requirements.

Assistance provided requires case management services to try to anticipate and deal with difficulties that may affect their ability to maintain and remain in housing.

Facilitating access to affordable housing

Funding was provided to the following agencies to create new affordable housing, ensure

permanent affordability, rehabilitate existing housing for sustainability, or secure affordable housing:

- Neighborhood Restoration Loan Program used funding for rehabilitation of substandard homes or for handicap modifications for low-income homeowners. The program provides assistance through grants and low interest loans for persons making less than 80% of AMI. Loans for those making less than 50% of AMI are deferred 0% interest loans with no monthly payment and for those making between 50% and 80% of AMI he loans are 3% amortized loans with terms from 1-15 years.
- Rapid City Community Development Corporation received funding for acquisition of property for new construction and down payment and closing cost assistance which was provided to low-income homebuyers in the form of deferred 0% interest loans.
- Teton Coalition, Inc. received funding for acquisition of property for new construction and down payment and closing cost assistance which was provided to low-income homebuyers in the form of deferred 0% interest loans. Their program focuses outreach to the American Indian population and all low income households.
- Habitat for Humanity builds homes for persons living in substandard conditions who are
 not able to qualify for traditional financing for homeownership. The received funding
 for property acquisition or rehabilitation on homes. The provide 0% financing to
 homebuyers, making the homes affordable to those in the lowest income levels.
- Stepping Stones Lutheran Social Services received funding to do rehabilitation on transitional housing apartments for homeless youth transitioning out of foster care or the juvenile detention system.

Preventing Repeat Homelessness

Helping Low-Income People Avoid Homelessness

Discharged from mental, health care, foster and corrections facilities

The City had no CDBG funded projects specifically for homeless being discharged from mental, health care, foster and corrections facilities, publicly funded institutions and systems of care for FY 2012 however, local agencies address homeless issues with other funding sources for:

State Department of Corrections Funding

Second Chance Act Grant (SCA) Funds: The Offender reentry program receives funding from the SD Department of Corrections SCA Grant to provide assistance to offenders from state prisons to secure transitional and permanent housing.

County/Private Funding

Pennington County Health and Human Services has two programs providing assistance to help homeless people discharged from jail and other institutions:

Rebound Program, provides assistance for housing, utilities and other needed services for persons discharged from the jail.

New Start Program provides housing and supportive services for the homeless, including those discharged from publicly funded institutions.

State Departments of Health & Human Services, and Social Services & Other Federal Funding Sources

Funding is provided through local agencies and offices for mental health and substance abuse clients' case management upon release from institutions and for help in accessing housing when funding is available.

ELI and families

Non-profit agencies were provided funding for public services to assist the extremely low-, low- and moderate income households and families secure services they need. Funding was provided to the following agencies to serve this population:

- Dakota Plains Legal Services provided legal advice and representation to the homeless, victims of domestic violence, low-income people and the elderly to resolve civil matters.
- Salvation Army received funding to provide assistance for accessing housing through utility deposits or paying off delinquent utility bills.
- Volunteers of America received funding to provide housing assistance to homeless families in the form of short-term housing assistance, up to 3 months, and/or rent deposits to help move the homeless into housing and provide the short-term "safety net" so they could get established and stabile, more successfully achieving self-sufficiency.

- Behavior Management Systems received funding to provide case management services to persons with mental illness who are in need of accessing medications to stabilize so they can maintain housing.
- Help!Line Center 211 received funding to provide referral services to those
 who are in the presumed low-income categories so that they may get connected
 to supportive services.
- Youth and Family Services provided counseling services to youth and families in order to stabilize and improve their interactions and family life.
- Neighborhood Restoration Loan Program received funding for rehabilitation of substandard homes or for handicap modifications for low-income homeowners.
 The program makes it possible for the extremely low- and low-income household to make repairs that affect access, safety, health, and energy efficiency issues so they can remain in their own home.

Persons receiving public/private assistance

See all of the above. People who receive public and private assistance may fall into any of the same categories described above and may utilize any of the services available.

The City works closely with County and State agencies as well as private agencies and funders such as the United Way and John T. Vucurevich Foundation through our many collaborative initiatives and groups to ensure that we are all leveraging our efforts and dollars in the best way possible to address our high priority needs.

Explain implementation of a homeless discharge coordination policy & how ESG funds are being used.

The City does not receive Emergency Solutions Grant (ESG) funds as an entitlement; they are managed by South Dakota Housing Development Authority for the state. Therefore the city does not develop performance standards, evaluate outcomes or develop funding, policies or procedures for the administration of HMIS. However, as an active member of the South Dakota Homeless Consortium and Policy Advisory Board, we are able to provide input on such things to the group.

In 2012, Cornerstone Rescue Mission, the Cornerstone Women & Children's Home and Working Against Violence, Inc. were recipients of Emergency Solutions Grants. Both agencies participate in and lead collaborative groups centered around serving the needs of homeless people. Behavior Management Systems – The Stages program was awarded \$67,248 for 2012 from the

Continuum of Care, but was unable to meet some of the program requirements and was ultimately denied the award.

The City Community Development Manager is very active with the local continuum of care agencies as a funder, an advisor to boards, and through providing technical assistance for program development and implementation. All agencies were invited to participate in listening sessions and public comment sessions for this plan. In addition, the manager attends many agency and community meetings in order to hear public and agencies' concerns, discussions and plans for addressing emergency shelter issues. Funding recommendations based on the information collected locally is shared with the Homeless Consortium for the annual application process.

The HMIS data system is used by the state and local agencies participating in the Emergency Solutions Grant to gather information and evaluate outcomes.

CR-30 Public Housing

The City of Rapid City does not fund public housing improvements or resident initiatives. Pennington County Housing and Redevelopment Commission (PCHRC) receives Public Housing Capital Program funds, Section 8 Tenant Based Assistance Funds, and Shelter Plus Care funds to maintain its properties in safe and sanitary conditions for the residents and fund assistance programs for low-income tenants.

Actions taken to address the needs of public housing

Rapid City has a joint cooperation agreement with PCHRC that provides for collaboration on the development of affordable housing units. The Executive Director of PCHRC works closely with Rapid City's Community Development Specialist in reviewing needs for housing development, public housing tenant needs within the community and jointly working to further additional affordable housing locally. PCHRC/s Agency Plan is on file with Rapid City and the City reviews projects and provides Certifications of Consistency with the Consolidated Plan. PCHRC's Agency Plan is on file with Rapid City. Rapid City will consider requests by PCHRC for Certifications of Consistency with the Consolidated Plan.

At this time, the Authority's inventory includes a sufficient number of units to meet current requirements.

Actions taken to encourage public housing residents to become more involved in management and participate in homeownership

The PCHRC implements and coordinates various programs and services to benefit families, including the elderly. To encourage public housing residents to become more involved in management PCHRC has established an authority-wide Resident Advisory Board made up of residents from the various programs and developments. Appointments are made by the PCHRC Board of Commissioners. The Panel meets with the Executive Director and staff on a monthly basis to provide input on issues with their respective housing areas. Input is sought on all aspects of PCHRC operations. A representative of the Panel attends PCHRC Board meetings. The Resident Advisory Board assists and makes recommendations to the PCHRC in both long range strategic planning and implementation of many policies and procedures specified in the Agency Plan. Additionally, a public housing resident is a member of the public housing authority governing board, which further provides resident input into management. The PCHRC works closely with local law enforcement agencies to provide crime prevention activities at the public housing developments in Rapid City.

Actions taken to provide assistance to troubled PHA's

We have no troubled Public Housing Agencies.

Barriers to Affordable Housing (SP-55 and AP-75) and Fair Housing

Affordable Housing

Affordability of housing is determined, in part, by land acquisition costs, materials costs, construction costs, financing costs, property taxes, and transportation costs to access work and basic human needs from home. Codes, ordinances and regulations can affect some of these factors, driving costs up, such as minimum lot size, living space minimum square footage, occupancy limits, planning application fees, and permit fees, or through exclusionary zoning.

Barriers to affordable housing in Rapid City include:

- Barrier #1 Lack of livable wage jobs or income
- Barrier #2- High housing development costs and fees
- Barrier #3 High cost of land
- Barrier #4 Neighborhood objections (the "Not in My Back Yard" syndrome -NIMBY'ism)
- Barrier #5 Lack of transitional housing units
- Barrier #6 Housing discrimination
- Barrier #7 Lack of affordable homes, apartments and shelter rooms for larger households for more than five people
- Barrier #8 Lack of housing for parolees
- Barrier #9 Lack of smaller unit housing for singles or childless low-income households
- Barrier #10 Lack of additional subsidized housing or Section VIII housing vouchers to meet the need.
- Barrier #11 Lack of a sufficient number of VA case managers to meet the need for the HUD/VA VASH Voucher program.

Actions to address regulatory barriers to affordable housing

Barrier #1 - Lack of livable wage jobs or income/job opportunities

The 2010 American Community Survey estimates 15% of all county residents have income below the poverty level and that 35.3% (4,308) of homeowners and 45.9% (5,533) of renters are cost burdened, paying more than 30% of their household income for their housing expenses. About 92 percent of the cost burdened households in Rapid City have annual incomes at or below 80 percent of the median income. Nearly half of the cost burdened households are extremely low income. Homeownership remains very difficult with the current economic downturn. Requirements for higher credit scores and down payment amounts have significantly reduced the number of low-income households able to qualify for homes. On average, only one in ten mortgage applicants are now able to qualify for a loan, greatly affecting the housing industry in

our area. This situation creates the number one barrier to obtaining affordable housing for most people.

The Rapid City Economic Development Partnership continues to pursue new businesses to locate in the Rapid City area. In January, 2012 they announced that they would focus on diversity into business services, science, medical health care and life sciences, finance and insurance, metalwork manufacturing, processed food manufacturing, engineering, technology, military-related and energy/extractive industry clusters, as they are growth industries that pay higher average wages that have a higher multiplier effect on the economy that will help raise the quality of life for area families. These industries have added over 3,000 jobs since 2006 with average annual earnings ranging from \$36,125 to \$57,200.

The Black Hills Business Development Center provides affordable space for start-ups and businesses with growth potential and a full range of business services either free or at low cost through sharing. In addition, several sources of economic development financing are available.

Additional job training, adult education classes and even requesting on-the-job training is beneficial to increasing incomes for low income residents. Adult basic education classes are available annually through the Rapid City School District and are held in the evenings. The Career Learning Center also provides job skills training and computer classes for low income residents entering the job market. Pell Grants, financial aid and work study programs are available for people seeking to complete their educations.

Barrier #2- High housing development costs and fees

The City has adopted and enforces the Rapid City Municipal Code and:

- International Building Code, 2009 edition, chapters 1-27, 29-35 and Appendices B, C, I and J; adopted for all occupancies except 1- and 2 Family Dwellings;
- International Residential Code for One-and Two-Family Dwellings, 2009 edition; Chapters 1-11, 44, and Appendices E, J, K, & H.
- International Property Maintenance Code, 2009 edition, Chapters 1-8.
- International Existing Building Code, 2009 edition.
- And the ICC/ANSI A117.1-2003 American National Standard for Accessible and Usable Buildings and Facilities.

There are minimum lot size requirements for Low, Medium and High Density Residential housing however the Planned Unit Development (PUD) Ordinance allows a mix of lot sizes and housing product with approval of City Council. The Planned Development Overlay District allows the lot sizes to be reduced with approval of the Planning Commission. Lot sizes can be reduced administratively by 20% by the Director of Community Planning and Development Services, and an additional 20% with the approval of a variance by the Board of Adjustment. Although no reductions in housing development costs or fees have been granted for any housing projects, the City Council has the ability to grant exceptions if they determine it necessary or worthwhile.

In 2012 the Community Planning and Development Services department commenced a complete review and rewrite of codes and ordinances in order to streamline the plan approval process and update them to incorporate the latest strategies for growth management. They are also examining ways Tax Increment Financing could be used to incentivize developers to include more affordable housing in their developments.

Barrier #3 – High cost of land

Land costs continue to be a barrier. The City has provided CDBG funding for acquisition of land and/or properties to non-profit housing agencies to help reduce the cost for homebuyers, however reductions in funding has reduced the amount available and the number of households that we can assist with the funding. The State of South Dakota has passed legislation allowing for the creation of a Housing Trust Fund to make more funding available for affordable housing.

The Mayor and a City Councilman have put together a new Affordable/Safe Housing Task Force to identify new ways that the City can assist with infrastructure, acquisition costs, and funding for affordable and safe housing projects.

Barrier #4 - Neighborhood objections (the "Not in My Back Yard" syndrome - NIMBY'ism)

Neighborhood objections (NIMBY'ism) and housing discrimination exist in many forms. Objections are raised against people of other races, financial status, family size, disability, and age. Objections may also be voiced about different types of housing, commercial development, and locations of those projects.

NIMBY'ism stems from a lack of understanding and fear, and is best overcome through education. The City and non-profit organizations work to educate the community about housing issues, social needs, and development and growth processes. Education is provided in a number of ways and through a number of topics in order to dispel fears and false impressions of low income people. It is also important to provide people with the life skills necessary to be a good neighbor, properly take care of themselves and their homes, and be active in their community.

Programs, projects and educational sessions about disabilities, poverty, homelessness, and offender reentry issues offered as classes, seminars, group sessions, community forums and newsletters are offered by many local non-profit and social service agencies and government departments when requested and as funding allows. The information improves understanding and helps dispel the stereo types and misguided beliefs about different groups that are at the root of most NIMBY'ism. Information is also provided regarding Fair Housing and tenant rights. Programs are offered by Teton Coalition, who also does outreach and advocacy to Native Americans.

However, there have been no requests in the last couple of years for CDBG funds to put on these types of programs. Funding sources across the board have seen significant declines and agencies don't have the discretionary funds or staff to address anything other than direct services. Lower sales tax revenues and the need for food, emergency shelter, housing and other urgent care services have also affected the funds available to the City to provide the programs, even to its own staff to manage the CDBG program. CDBG allocations no longer cover the budget for the CDBG division and may result in layoffs in 2014, depending on the Congressional budget.

The City has seen some improvement in the NIMBY reactions over the past couple of years, in part due to the Poverty Simulations that the City had conducted for agencies and the public. The Simulation has been a powerful tool in showing the public, in particular those who have not experienced poverty or homelessness, the complexity of the problem and how it can affect anyone at any time. The economic downturn also was a great "educator" as people with good paying, long term jobs suddenly become unemployed and worried about losing their home and meeting their needs. A new apartment project for the School of Mines also was educational for the developers on what is affordable housing to those making minimum wage, as they went through the relocation process. We now have more support from the community for addressing these issues.

One process that the City will deliberate on for 2014's CDBG grant offering is to change how the City solicits applications for the community development block grant funds, to specifically direct funds to predetermined highest priority needs.

Barrier #5 – Lack of emergency and transitional housing units

Additional transitional housing units are needed for the homeless, parolees and persons released from prison transitioning back into the community and persons exiting treatment programs. The City provided funding several years ago for the purchase of a transitional eight (8) unit apartment building for homeless youth exiting foster care or detention centers. In FY 2012 funding was provided for rehabilitation on the building to improve energy efficiency and improve livability for the residents.

The City has actively worked with non-profit agencies to identify projects however agencies lack the staff and expertise to pursue the projects. Funding cuts for supportive services and tighter lender financing requirements have made it very difficult to put together the financial package to develop or purchase the housing and provide the necessary supportive services. Without a dedicated staff person to spearhead the project and handle the process of a project from start to finish, projects don't happen.

Local non-profit agencies have developed a proposal requesting funding for a Housing Coordinator position to work with agencies to develop high priority need housing, enlist public/private participation in the projects, identify funding sources, and help overcome NIMBY issues for submission to a local foundation for funding consideration. The creation of this position would effectively serve to address all barriers to affordable housing.

Barrier #6 - Housing discrimination

Housing discrimination is one of the most difficult issues to address, as it is difficult to prove and most often happens without witnesses and becomes a "he said, she said" issue.

The City has a Human Relations Commission that receives complaints for discrimination, along with other issues. If someone is unsure if what happened to them is discrimination, they may contact the Mayor's office at (605) 394-4110 and request that a member of the Commission call to discuss it in order to help them decide whether or not to file a complaint.

If someone believes that they have been the victim of discrimination or unfair treatment because of their race, color, sex, creed, religion, ancestry, disability, familial status, or national origin within the City of Rapid City, they may submit a Complaint Form to the Rapid City Human Relations Commissions at the Mayor's office or the City Finance Office located in the City Administration Building in downtown Rapid City at 300 6th street, the City Attorney's office, at the Public Library or at the Community Development Office located at 333 6th Street. Applications for filing fair housing and discrimination complaints may be also be accessed and filled out on line on the City website: http://www.rcgov.org/Mayors-Office/human-relations-commission.html.

To inform the community of Human Rights the commission:

- maintains a page on the City website;
- aired public service ads on:
 - local television stations;
 - o local radio stations;
 - o the government access channel;
 - o the cable news channels of Midcontinent.
- provided posters and brochures to City offices and community businesses and agencies, and the public;
- > submitted articles to the City newsletter regarding
 - o the Americans with Disabilities Act
 - pregnancy discrimination

Arrangements are made for translators, hearing and sight disabilities when requested.

The Commission will continue to submit articles on other relevant topics. The Commission initiated contact with the Chamber of Commerce to inform them of the Commission and see about distributing HRC pamphlets or posters and educating local businesses about discrimination issues. New officers for the Board are currently being solicited.

In addition to the actions of the Commission, the City adopted an Executive Proclamation in 2010 declaring April as Fair Housing Month in Rapid City to promote fair housing awareness and encourage Rapid City residents to support efforts to put into practice the principles of freedom, justice and equality upon which this great nation was founded. The City seeks to insure that

discrimination does not occur. For FY 2013, the Community Development Division has contracted with a local agency to conduct two community Fair Housing Seminars, one in July, 2013 and one in early December, 2013.

Barrier #7 – Lack of affordable homes, apartments and shelter rooms for larger households for more than five people and housing assistance

Fair market rents are not affordable to persons making minimum wage working less than 2.5 full time jobs in the Rapid City area. This is especially true for single persons, couples without children, parolees, the elderly, and people living on disability. There is also a severe shortage of gap assistance causing a more than two year wait to get a Section VIII voucher or subsidized housing. The current limited funding sources have preferences for the elderly, disabled and families, effectively leaving no funds for single, non-elderly or disabled individuals or couples without children.

The Mayor has assigned staff to a task force to research and bring forward suggestions on how to address our high priority housing needs and a list of stakeholders who will help develop public private partnerships and plans for developing emergency shelter apartments for homeless youth and families, smaller, affordable apartments for single people and childless couples and large low-income households.

The task force will also identify public and private funding sources to make it happen

Barrier #8 – Lack of affordable housing for parolees

See Barrier #7

Barrier #9 - Lack of smaller unit housing for singles or childless low-income households

See Barrier #7

Barrier #10 – Lack of additional subsidized housing or Section VIII housing vouchers to meet the need.

The Section VII Housing Program and Public Housing funding has been experiencing funding cuts, as have all federal programs. There is already over a two year waiting period for a voucher and with 2014 projected cuts it will be longer. The task force is also challenged with finding ways to provide deep subsidy on the front end to make up for a lack of vouchers and the ongoing dependency on those renewals. See Barrier #7.

Barrier #11 – Lack of a sufficient number of VA case managers to meet the need for the HUD/VA VASH Voucher program.

The VA, the City, Pennington County Housing and Redevelopment Commission and Cornerstone Rescue Mission have been meeting over the past year and a half to identify joint housing projects that we can partner on that would benefit both veterans and non-veterans utilizing HUD-VASH vouchers, and public and private funding. One barrier is the high case-load of current VA case managers, making it difficult for them to take on new clients. We are exploring ways to

supplement the VA staff so that more vouchers can be used, and other funding sources to subsidize the not-vet units. Also see Barrier #7.

Barrier #12 – Tightened lending regulations that eliminated no- or low-down payment loans and required a minimum borrower investment of 10% down.

The City funds non-profit housing agencies to provide homebuyer assistance in the form of down payment and closing cost assistance, house renovation/rehabilitation, and land acquisition cost assistance to effectively reduce the price of a home. All programs utilizing CDBG provide free homebuyer education classes to prospective clients through partnerships with counseling agencies. The state provides funding to the counseling agencies for homebuyers and financial education.

Obstacles To Meeting Underserved Needs (AP-85)

The high priority issues not addressed in the plan were primarily due to four things:

- 1) Lack of funding;
- 2) Lack of expertise on the part of agencies to carry out the activities;
- 3) Lack of adequate staffing and funding for overhead costs to take on any new activities;
- 4) Onerous regulations, restrictions and paperwork involved with federal grant programs.

Many agencies have had to lay off people due to budget cuts and lack of funding.

Several agencies have returned funding or said they would not apply again because of the man hours necessary to provide the required reporting and documentation would cost the agency more than the funding amount they would receive.

Several housing projects that had a lot of support could not move forward because there was no agency in a financial position to take on the time and development costs for pursuing it. Minimum square footage requirements and the absence of gap financing for homeless people without jobs or on very limited income prevents the project from being able to show a cash flow.

Changes to Plan

Going forward we will have to narrow our focus and concentrate more money on fewer projects in order to overcome the lack of subsidy. This will hurt other projects, and lessen the number of projects we are able to accomplish, but we will be able to address those that are truly the highest need for those most at risk.

We will also have to look for more creative ways to provide assistance and subsidize projects.

We will work to enlist more private partners on projects.

Lead-Based Paint Hazards (SP65 and AP85)

How many homes made lead free

No homes were made lead free. Due to the limited amount of funding available and the high cost of lead abatement, we are unable to fund projects that require lead abatement at this time. Lead safe practices and certification are required for all projects carried out on homes built prior to 1978.

Discuss Actions Proposed But Not Taken.

We have been working to create some single occupancy apartments for the homeless and veterans, but have been unable to secure adequate financing and operations funding.

We are still working on creating an incentive program for developers to engage in more affordable housing development and the use of Tax Increment Financing as one of those incentives. We are still working on this issue.

Anti-Poverty Strategy (SP70 and AP85)

Estimate # families removed from poverty.

At this point, there is no way for us to estimate the number of families removed from poverty, as it would require tracking employment and income for an extended period of time and no agency is providing services that tracks that kind of information.

There were no projects that provided job skills training, education, or job placement. Although other community programs do provide those services they have not tracked information to show that people have kept jobs and increased income beyond the poverty rate.

Summarize number Section 3 residents and businesses assisted

There were no Section 3 residents or businesses assisted. The projects funded were primarily small jobs that did not require contractors to hire new employees to carry out the work.

The only area where minority companies were employed was for single family housing rehabilitation projects that were under \$7,000 total each. A minority contractor was hired for roofing and some carpentry work.

Explanation for actions proposed in plan but not taken, and how future actions will change based on this year's results.

All activities proposed in the plan were completed.

Additional actions that were focused on an anti-poverty strategy included conducting poverty simulations in the community to raise awareness of poverty and homelessness and issues that contribute to it. That program continues to be very successful. Five poverty simulations were conducted in 2012. We will continue with that program.

The Bank On Rapid City initiative is part of our poverty reduction program. It launched a new incentive program offering a cash incentive for the unbanked to open an account. It was not very successful, only encouraging

Institutional Structure (SP-40 & AP-85)

Summarize specific actions taken during year.

The City continues to utilize the Strengthening Families Platform to promote collaborative efforts to address high priority issues in the community. It has proven to be a powerful mechanism for coordinating and strengthening the institutional structure of the community.

The task force includes local funding sources, state and local government service agencies, non-profit service providers, the school district and elected officials.

The collaboration allows all community groups to partner with the City, United Way and John T. Vucurevich Foundation to conduct one Community Needs Assessment that provides a baseline from which we can quantify accomplishments.

Ten high priority issues were identified and specific goals were set, using an aggressive time line for completion, to keep momentum and involvement high. They include:

- Affordable Housing
- Ending Chronic Homelessness
- Early Childhood Education and Child Care
- Authentic Youth Civic Engagement
- Ending Truancy and School Dropouts,
- Transportation,
- Mental Health and Substance Abuse Collaborative for Prevention and Treatment
- Offender Community Reentry to Reduce Recidivism
- Bank On Rapid City Poverty Reduction Through Asset Building
- Substandard/Safe Housing.

Non-profit direct service providers in the community keep the City informed of citizen needs of all types, not just housing. City involvement with the Chamber of Commerce, Economic Development Partnership, Black Hills Mental Health and Substance Abuse Collaborative, Black Hills Homeless Coalition, Community Services Connection, housing and neighborhood organizations, and service clubs, provides exchanges of information as to the needs of the low-income residents between the City, community, and business leaders.

Over the past year the Community Development Manager was unable to be as involved in coordinating information and efforts as in the past, due to staffing issues, but the committees have continued working towards their goals.

The Affordable Housing and Safe Homes committee is continuing to work on ways to facilitate additional affordable housing and reduce the number of substandard houses. They are working

with the City Attorney's office to address landlords who are chronically reported for substandard conditions and unresponsiveness to the tenants.

The Mental Health and Substance Abuse Collaborative have made great progress on their plans. They have just relocated the 24/7 Crisis Care Center to a new, larger space to better serve the clients.

Explanation for actions proposed in plan but not taken, and how future actions will change based on this year's results.

Expansion of the Bank On program has faltered somewhat this year without constant City guidance. The other members are stretched with their regular jobs and no one had the time to take over leadership of the program. City staff was also too stretched to continue in that roll. They did try a cash incentive for the unbanked to open an account, but only had four (4) people take advantage of the offer over a two (2) month time frame.

If there is not strong participation and leadership within an initiative it won't move forward, and it is apparent that the City staff can't be that sole leadership. We will have to focus efforts where there is strong buy-in and participation from the stakeholders.

Enhance Coordination (PR15 and AP85)

The Non-Profit Support Network offers seminars and trainings for non-profit agency directors, boards, and staffs on topics that will strengthen agencies for long term survival, that include fundraising, program development, bookkeeping, staffing, marketing, advertising, customer service, record keeping, tracking results, and "telling their story."

The Community Development Manager provides technical assistance to agencies on program development for addressing gaps in services, grant management and performance based results.

Overall, Rapid City is very fortunate to have a very strong collaborative core of agencies that work together on many levels to serve their joint clientele. We have a very strong institutional structure with participants from all levels of government and service providers.

Actions taken

The City, Pennington County Health and Human Services, and NeighborWorks Dakota Home Resources have been working on enhancing coordination between housing agencies, Cornerstone Rescue Mission, P.C. Health and Human Services, Behavior Management Systems, and private developers. The Mayor and City Council members are very supportive of more public/private partnerships and are helping facilitate discussions. We will continue to work together to meet the needs of the community.

Fair Housing

The City contracted with Albertson Clark Associates for an Analysis of Impediments to Fair Housing study and it was published and approved by City Council in August 2002. The Analysis of Fair Housing Impediments was used along with community needs assessments and affordable housing surveys in setting priorities for CDBG funded projects since 2005, and the city has made good progress on addressing the seven (7) impediments identified in that study. However, those impediments were primarily affordable housing issues and not necessarily Fair Housing Impediments. The 2002 study is out of date and a new study will be submitted shortly after this report to bring the Fair Housing Impediments Study in line with the new 2013-2017 Consolidated Annual Action Plan and utilize the new 2010 Census data and the American Community Survey data that was only recently released for Rapid City.

Impediments to Fair Housing

An impediment to fair housing choice is a circumstance or condition that solely or disproportionately impacts housing choice for people based on one or more of the protected classes of the Fair Housing Act, specifically race, color, national origin, sex, religion, familial status, and/or disability. In South Dakota, it also includes creed and ancestry.

The Fair Housing Act seeks to provide fair housing choice for everyone. Fair housing choice is the ability of persons of similar income levels to have the same housing choices available to them regardless of race, color, religion, sex, handicap, familial status, or national origin.

The impediments (barriers) identified in the 2002 Study are listed and described above under *Barriers to Affordable Housing (SP-55 and AP-75) and Fair Housing.*

Actions taken to overcome effects of any impediments identified in analysis of impediments to fair housing choice.

The City continues to make CDBG funds available to perform handicap accessibility rehabilitation to owner occupied homes for disabled people through the City's Neighborhood Restoration Loan Program. The City's Neighborhood Restoration Loan Program provides rehabilitation assistance funds to low income homeowners to accomplish handicap accessibility modifications to homes, as well as other safety, structural, and energy efficiency projects. There were no owner requests for handicap modifications in 2012. Funding in the amount of \$56,000 was available in the Revolving Loan Fund in FY 2012.

The City provided funding to Goodwill to install a handicap accessible automatic door into their computer training center where homeless and low income people may go to get assistance with applying for jobs. Funding was in the amount of \$5,000.

The City provided the Human Relations Commission with office space, materials, staff assistance, and funding in the amount of \$1,000.

The City provides funding in the amount of \$600 for the Mayor's Disabilities Committee.

Additional actions taken on impediments (barriers) identified in the 2002 Study are listed and described above under *Barriers to Affordable Housing (SP-55 and AP-75) and Fair Housing*.

Actions taken regarding completion of analysis of impediments to fair housing choice, summary of impediments and actions taken to overcome.

Much of the gathering of information and community input for the new analysis of impediments study was completed in early to midyear 2012; however there was very little Census or American Community Survey data available for South Dakota or Rapid City on which to base substantive conclusions until the end of 2012. Information that was available in early 2012 was incorporated into the 2011 CAPER. The new 2013-2017 Consolidated Plan and contains data, identification of impediments, and a plan to address them. The Impediments Study will be finalized as soon as this CAPER is completed. All of the supporting data tables were completed for inclusion in the Consolidated Plan so what remains is assembly and some final analysis and narrative.

Completing the Consolidated Plan and the CAPER have taken longer than expected due to a series of events:

- Administrative secretary quit to take another job in early June 2012;
- Annual Action Plan selection process started October 1, 2012 (due date to HUD February 15, 2013 for AAP and Consolidated Plan);
- Hiring of new staff in late October 2012 after being without an administrative assistant for 5 months;
- Notice and training for new remediation plan for grants December 2012;
- Started working on Annual Action Plan in January, 2013 required to use new template and must be submitted with Consolidated Plan;
- New grant monitoring remediation plans due in February for 12 projects;
- Requested extension for Con Plan and Annual Action;
- Started Consolidated Plan February, 2013;
- New HUD templates training April 8, & 22;
- All of these new requirements rolled out right at the time that our Annual Action Plan is due (Feb. 15), in addition to a new 5 year Consolidated Plan, 5 Year Fair Housing Study and our CAPER (June 15). We do not have money in our budget to hire any of these reports out, and I was, effectively, a one person Community Development office, who also supervises two other divisions. Being only semi-super human, I have not been able to turn all of these reports around in as timely a fashion as I usually demand of myself.

We have hired a new administrative assistant who is a quick learner, but training takes time, and it is realistically a two year learning curve for all the duties our office handles. HUD estimates that the average time to complete the new Consolidated Plan is 154 hours and 54 hours for the Annual Action Plan. The CAPER is probably about 54 hours too, requiring almost 7 weeks of work, just to complete these reports. The new Impediments to Fair Housing Study is comparable to the Consolidated Plan at

around 154 hours if done alone, but since much of the same information can be used in both, probably about 60 hours. In order to complete the expected 312 hours of work on the various plans as quickly as possible, I have been working 12-15 hour days, and most weekends. For the last 3 weeks I have been working outside the office three days a week in order to avoid interruptions. I quit attending all but mandatory meetings/trainings, both City and community, in order to give the reports the attention they need.

I prioritized the reports/plans/studies as follows:

- Annual Action Plan
- Remediation Plan
- Consolidated Plan
- CAPER
- Fair Housing Study

CR-40 Monitoring

Description of standards and procedures used to monitor activities carried out in furtherance of the plan and to ensure compliance with requirements of the programs involved, including minority business outreach and comprehensive planning requirements.

The Community Development Division (CDD) monitors activities funded under the Consolidated Plan and Annual Action Plan in a number of ways to ensure long-term compliance with program requirements.

- Contractual agreements are executed between the City of Rapid City and Sub-grantees that include the applicable HUD regulations and best practice oversights to ensure compliance with all regulations. Agreements spell out
 - o requirements for reporting;
 - o documentation;
 - access for site reviews of records;
 - Sub-grantee obligations to meet all applicable HUD, local, state, and federal regulations applicable to CDBG and the project.
- Training sessions are also held prior to the application deadline and release of funds in order to make all parties aware of the HUD regulations and compliance requirements.
- Files are audited monthly upon receipt of the monthly activity report for project progress and for numbers of people being assisted. Numbers are compared to the previous month to verify that totals are sequential and make sense.
- Files are reviewed every time a draw request is received to verify
 - balance remaining;
 - o proper documentation of activities performed;
 - o activity eligibility; and
 - numbers assisted match monthly report;
- Accounting sheets are maintained in the City CDBG Department file as well as the Finance Department. The purchase order draw request is reviewed and entered by the administrative secretary, then undergoes review and approval by four other people prior to being processed, to ensure accuracy.
- Site visits are conducted with new applicants at the beginning of the program year for the purpose of meeting the staff that will be involved with administering the funded program, discussing any questions or concerns on how they will handle the program and supporting documentation and files, and to review procedures. Staff provides technical assistance for maintaining files and tracking information.
- Site visits and audits are to be performed on all agencies on a rotating basis with emphasis on agencies that have program staff turnover, who are experiencing financial instability, or who are involved in complicated or high volume projects.
 - On site audits have been performed (or will be completed by July 15, 2013) on five (5)
 Sub-grantees:
 - Goodwill Industries Public facility rehabilitation project; first-time funding recipient;
 - Lutheran Social Services Stepping Stones Transitional Housing Housing rehabilitation project; not previously monitored;
 - Canyon Lake Seniors Center Public facility rehabilitation project; new director;
 - Salvation Army Public service; New staff person handling reporting;

- Youth and Family Services Public service; Agency not been audited in past 4 years.
- A final review of each file is accomplished upon close out of funding and completion of the
 activity. The final audit reviews the accounting sheets and reporting documentation for
 accomplishments.

Projects that trigger Davis Bacon guidelines have additional oversight requirements that include a contractor training session to review payroll and draw documentation, work site requirements and minimum pay rates for workers.

Internal controls have been designed to ensure adequate segregation of duties. The City's Finance Department establishes accounts and issues checks for draw requests after review processes are completed, in cooperation with the Community Development Division. The Community Development Division monitors invoices for compliance with the contractual agreement, approved spending plan and federal regulations. The Finance Department does a secondary review of the draw based on purpose of draw, amount requested, and supporting documentation. The Community Development Division is responsible for setting up and administering project activities on the Integrated Disbursement and Information System (IDIS).

Monitoring Findings

In 2012 all accounts were reviewed monthly upon receipt of draw requests for proper documentation, balances and accomplishment reporting.

The Community Development Division performed five (5) on-site audits of sub-grantees at the end of the program year: Goodwill Industries, Lutheran Social Services, Canyon Lake Senior Services, Salvation Army and Youth and Family Services.

- Goodwill Industries was audited because they were a new sub-grantee who had never utilized CDBG funds.
- Lutheran Social Services Stepping Stones Transitional Housing has received funds before, but has not previously been monitored
- Canyon Lake Seniors Center has previously received funding, and audit and technical assistance, but has a new director;
- Salvation Army was previously audited, but has new staffing handling the reporting;
- Youth and Family Services Agency not been audited in past 4 years.

Accounting audit findings for the sub-grantees are not available at time of posting, but will be included in the report for final approval.

Audits will be completed by July 15, 2013 and will be included at that time.

Description of efforts to provide citizens with reasonable notice and an opportunity to comment on performance reports.

The Citizen Participation plan for the Community Development Block Grant program endeavors to provide the citizens of Rapid City every opportunity to comment on the Annual Action Plans,

Consolidated Plans and Consolidated Annual Performance and Evaluation Reports. Reports are published on the City web site and hard copies are displayed in the City administration building, the Community Development Division's office, the Public Library's main office and General Beadle School satellite, and the lobby of the Pennington County Housing and Redevelopment Commission's office building. Display ads and public notices are run in the Rapid City Journal and the Native Sun Times, both local papers with large distributions locally as well as statewide. A fifteen-day comment period and public meeting were held to collect public input on the Consolidated Plan Annual Performance Evaluation Report (CAPER). Citizens have the opportunity to offer their comments regarding the CDBG program in writing to the Rapid City Community Development Division, or in person at public hearings or City Council meetings.

The City provides for and encourages the submission of citizen's views and proposals regarding the Community Development Program, the Consolidated Plan, Annual Action Plan and the Community Annual Performance and Evaluation Report through:

- assessments and surveys;
- public notices;
- public information meetings;
- public hearings; and
- listening sessions.

Additionally, staff attends community meetings, board meetings and other organization meetings to hear what issues they are bringing up and actions needed or to be taken towards addressing them. Those issues are also taken into account in preparing the Consolidated Plan and Annual Action Plans.

The City updated the Citizen Participation Plan in April 2012 to update new locations where copies of the plans can be viewed and obtained, publication sources, and availability for those with disabilities and language challenges.

Materials will be provided in other languages and accommodations will be made for hearing and sight impaired, as requested.

Minority Business Outreach

Comprehensive Planning Requirements

Public Participation

Are the activities and strategies making an impact on identified needs?

Addressing issues of homelessness, poverty, substance abuse, mental illness, and affordable housing is not easy or cheap. Limited resources, declining funding, economic crisis and staff reductions in non-profit organizations, state and local agencies and government offices have all effected progress and outcomes of various programs and initiatives. However, in spite of that, we have seen progress on many of our initiatives such as:

- Improved access to mental health treatments and crisis intervention has reduced the burden on the emergency room and helped stabilize people in crisis without commitments.
- Homeless persons and parolees returning to the community are getting assistance through
 more coordinated case management that reduces duplication of services and gets them
 connected to needed services in a more timely manner, reducing crisis situations and allowing
 them to become stabile and productive. Initial results show a reduction in recidivism.
- Owner occupied rehabilitation has eliminated blight and substandard conditions of low income
 housing, improved access and livability of homes for the handicapped and elderly, improved
 appearance and pride in neighborhoods and the sustainability of existing housing stock. It has
 also made it possible for people to remain in their own homes and have more energy efficient
 systems, saving them money that can be used on other necessities.
- The kitchen remodel has made it possible for Cornerstone to provide meals to more people in need and accommodate larger groups of volunteers to serve meals.
- Rehabilitation projects on the public facilities provided updated energy systems and windows
 for energy efficiency that will lower overhead costs allowing them to utilize funds for other
 needs. Projects also improved safety through installations of fire suppression systems.
- Behavior Management Systems counseling assistance for the mentally ill and case management provides needed assistance to clients to help them access needed medical supervision and medications, eliminating negative setbacks (arrests, detox visits, ER visits, and involuntary commitments) and emergency room trips when medications run out. They are much more stable, able to hold down jobs and be productive. The cost savings to the community averages over \$1 million dollars a year.
- Housing projects have allowed low income households to become homeowners, achieving stability and control over their housing location and payments. Kids don't have to change schools and now have a sense of belonging. Families have begun to accumulate some wealth for future education or retirement.

What barriers may have a negative impact on fulfilling the strategies and overall vision?

Lack of funding to continue programs will have a negative impact on success of many of the programs. With so many crises in communities all over the country and world, personal and corporate donations

have dropped. Many of the local agencies have had to start laying off people and cut back on the services they can provide. As agency staffs shrink, people have less time to participate in discussions and activities directed towards solving problems.

High property costs make it difficult to achieve the necessary affordability range of \$350-\$500 rents to meet the needs of people who will not be able to access Section VIII gap assistance.

Bank financing regulations are making it difficult to find the necessary funding for carrying out all construction projects.

Lack of funding for operations costs for public service organizations has always been an issue, but it is becoming more critical. Without adequate operations costs agencies will not be able to continue functioning.

What is the status of grant programs?

The status of the majority of the grant programs is good.

Eleven out of seventeen projects were complete as of May 31, 2013 (close of program year was March 31, 2013). Four of the remaining projects are housing projects who have had difficulties in finding qualified buyers with the bank required personal investment. One remaining project is a rehab on a senior center and will be completed by the end of July. The last remaining project is a public service and the final draw should be completed shortly.

This is the first year that we have not had any prior year active grants still open.

Are any activities or types of activities falling behind schedule?

All of the housing agency's projects have struggled to find qualified buyers with the needed cash investment to purchase their properties because of the tougher mortgage approval guidelines and higher buyer investment requirements. Habitat has also experienced difficulty in raising the funds for building the homes once they have identified properties. They are all aggressively marketing their properties and working with Realtors and Lenders to find buyers and close out their grants.

Community Health Services is going to build a new, much needed health center so they can expand services, but the project has been slow to move due to a zoning change issue. However, they are finalizing the architectural drawings and plans and hope to begin construction this fall with completion in 2014.

Are grant disbursements timely?

Our subrecipients have expended their funds in a timely manner and we entered 2013 with the lowest grant balance in 10 years.

Are major goals on target?

Our Goals and Accomplishments report shows, we have met or exceeded many of our goals in spite of the challenges of the economic times and resources.

Are there any open Brownfields Economic Development Initiative grants?

The City of Rapid City does not have any open Brownfields Economic Development Initiative grants.

			OMB Expirati	Number: 4040-0004 ion Date: 04/31/2012
Application for Federal Assis	stance SF-424			Version 02
*1. Type of Submission	*2. Type of Applic	cation	*If Revision, select appropriate letter(s):	
☐ Preapplication	✓ New			
✓ Application	☐ Continuation		* Other (Specify)	
☐ Changed/Corrected Application	Revision			
*3. Date Received:	 Application 	Identifie	r:	
	SD 46139		id City B-12-MC-46-0002	
5a. Federal Entity Identifier:		*5b. Fe	deral Award Identifier:	
				i
State Use Only:				
6. Date Received by State: N/A		7 State	Application Identifier: N/A	
8. APPLICANT INFORMATION:		7. State	Application identifier. N/A	
* a. Legal Name: City of Rapid C	ity			
* b. Employer/Taxpayer Identifica		/TIN):	*c. Organizational DUNS:	
46-60000380		, .	057222119	
d. Address:				
*Street1: 300 Sixth Street				
Street 2:				
*City: Rapid City				
County: Pennington				
*State: South Dakota				
Province:				
Country: USA		*Zip	/ Postal Code: 57701	
e. Organizational Unit:				
Department Name:			Division Name:	
Community Resources Departm	nent		Community Development Division	
f. Name and contact information of	person to be conta	cted on	matters involving this application:	-
Prefix: Ms.			Barbara	
Nitid le Name:				
*Last Name: Garcia				
Suffix:				
Title: Manager, Community De	velopment			
Organizational Affiliation:				
City of Rapid City/Community D	evelopment Divi	ision		
*Telephone Number: 605-394-418		Fax	Number: 605-355-3520	
*Email: barbara.garcia@rcgov.c	org			

OMB Number: 4040-0004 Expiration Date: 04/31/2012

Application for Federal Assistance SF-424	Version 02
Type of Applicant 1: Select Applicant Type: C. City or Township Government	
Type of Applicant 2: Select Applicant Type:	
- Select One -	
Type of Applicant 3: Select Applicant Type:	
- Select One -	
*Other (specify):	
*10. Name of Federal Agency: Department of Housing and Urban Development	
11. Catalog of Federal Domestic Assistance Number:	
14.218 Entitlement Grant CFDA Title:	
Community Development Block Grant	
*12. Funding Opportunity Number:	
*Title:	
13. Competition Identification Number:	
Title:	
14. Areas Affected by Project (Cities, Counties, States, etc.):	
Properties or persons located inside the corporate limits of Rapid City, Pennington County, Sou	ıth Dakota
· repetition of personal recursion and as repetition of reapped only, recursing the resulting for the	
*15. Descriptive Title of Applicant's Project:	bungers
Property acquisition; acquisition rehabilitation; acquisition cost assistance for low income home public facilities and improvements; infrastructure; construction/rehabilitation and public services benefit low income persons and households.	
Attach supporting documents as specified in agency instructions.	

OMB Number: 4040-0004 Expiration Date: 04/31/2012

Application for Federal Assista	nce SF-424	Version 02
16. Congressional Districts Of:		
*a. Applicant District 1	*b. Program/Project: District 1	
Attach an additional list of Program/Proje	ect Congressional Districts if needed.	
N/A		
17. Proposed Project:		
*a. Start Date: April 1, 2012	*b. End Date: March 31, 2013	
18. Estimated Funding (\$):	o. Dito Date.	
*a. Federal	\$465,934.00	
*b. Applicant	\$400,504. 00	
*c. State		
*d. Local	A 4 2 7 2 2 2 4 4 4 4 4 4 4 4 4 4 4 4 4 4	
*e. Other	\$167,280.71	
*f. Program Income	\$130,300.00	
*g. TOTAL	\$763,514.71	
*19. Is Application Subject to Review l	By State Under Executive Order 12372 Process?	
	e to the State under the Executive Order 12372 Process for revie	w on
	ut has not been selected by the State for review.	
✓ c. Program is not covered by E.O. 12:		
	y Federal Debt? (If "Yes", provide explanation.)	
∐Yes ∐No		
21 *Dii	(1) to the state of the state o	(2) that the atataments
	(1) to the statements contained in the list of certifications** and	
_	the best of my knowledge. I also provide the required assurance	
,	vard. I am aware that any false, fictitious, or fraudulent statement	is or claims may subject
me to criminal, civil, of administrative pe	enalties. (U.S. Code, Title 218, Section 1001)	
▼ **I AGREE		
I AOREE		
** The list of certifications and assurances	s, or an internet site where you may obtain this list, is contained	in the announcement or
agency specific instructions.	s, or all interior site where you may could also use, is contained	in the announcement of
Authorized Representative:		
Prefix: Mr.	*First Name: Sam	
IVII.	Sam	
Midd le Name:		
*Last Name: Kooiker		
- Noomon		
Suffix:		
*Title: Mayor		
*Telephone Number: 605-394-4110	Fax Number: 605-394-69	73
*Email: sam.kooiker@rcgov.org	Tax Number, 000 034 03	
*Signature of Authorized Representative	Date Signed: Ω2/Ω7/12	

OMB Number: 4040-0004 Expiration Date: 04/31/2012

Application for Federal Assistance SF-424	Version 02
*Applicant Federal Debt Delinquency Explanation	
The following field should contain an explanation if the Applicant organization is delinquent on any Federal De number of characters that can be entered is 4,000. Try and avoid extra spaces and carriage returns to maximize space.	ebt. Maximum the availability of
N/A	
	İ
·	
•	

CPMP Non-State Grantee Certifications

Many elements of this document may be completed electronically, however a signature must be manually applied and the document must be submitted in paper form to the Field Office.

This certification does not apply. oxtimes This certification is applicable.

NON-STATE GOVERNMENT CERTIFICATIONS

In accordance with the applicable statutes and the regulations governing the consolidated plan regulations, the jurisdiction certifies that:

Affirmatively Further Fair Housing -- The jurisdiction will affirmatively further fair housing, which means it will conduct an analysis of impediments to fair housing choice within the jurisdiction, take appropriate actions to overcome the effects of any impediments identified through that analysis, and maintain records reflecting that analysis and actions in this regard.

Anti-displacement and Relocation Plan -- It will comply with the acquisition and relocation requirements of the Uniform Relocation Assistance and Real Property Acquisition Policies Act of 1970, as amended, and implementing regulations at 49 CFR 24; and it has in effect and is following a residential antidisplacement and relocation assistance plan required under section 104(d) of the Housing and Community Development Act of 1974, as amended, in connection with any activity assisted with funding under the CDBG or HOME programs.

Drug Free Workplace -- It will or will continue to provide a drug-free workplace by:

- 1. Publishing a statement notifying employees that the unlawful manufacture, distribution, dispensing, possession, or use of a controlled substance is prohibited in the grantee's workplace and specifying the actions that will be taken against employees for violation of such prohibition;
- Establishing an ongoing drug-free awareness program to inform employees about -
 - The dangers of drug abuse in the workplace;
 - The grantee's policy of maintaining a drug-free workplace;

 - Any available drug counseling, rehabilitation, and employee assistance programs; and The penalties that may be imposed upon employees for drug abuse violations occurring in the workplace;
- 3. Making it a requirement that each employee to be engaged in the performance of the grant be given a copy of the statement required by paragraph 1;
- 4. Notifying the employee in the statement required by paragraph 1 that, as a condition of employment under the grant, the employee will
 - a. Abide by the terms of the statement; and
 - b. Notify the employer in writing of his or her conviction for a violation of a criminal drug statute occurring in the workplace no later than five calendar days after such conviction;
- 5. Notifying the agency in writing, within ten calendar days after receiving notice under subparagraph 4(b) from an employee or otherwise receiving actual notice of such conviction. Employers of convicted employees must provide notice, including position title, to every grant officer or other designee on whose grant activity the convicted employee was working, unless the Federal agency has designated a central point for the receipt of such notices. Notice shall include the identification number(s) of each affected grant;
- Taking one of the following actions, within 30 calendar days of receiving notice under subparagraph 4(b), with respect to any employee who is so convicted -
 - Taking appropriate personnel action against such an employee, up to and including termination, consistent with the requirements of the Rehabilitation Act of 1973, as amended; or
 - b. Requiring such employee to participate satisfactorily in a drug abuse assistance or rehabilitation program approved for such purposes by a Federal, State, or local health, law enforcement, or other appropriate agency;
- 7. Making a good faith effort to continue to maintain a drug-free workplace through implementation of paragraphs 1, 2, 3, 4, 5 and 6.

Anti-Lobbying -- To the best of the jurisdiction's knowledge and belief:

- 8. No Federal appropriated funds have been paid or will be paid, by or on behalf of it, to any person for influencing or attempting to influence an officer or employee of any agency, a Member of Congress, an officer or employee of Congress, or an employee of a Member of Congress in connection with the awarding of any Federal contract, the making of any Federal grant, the making of any Federal loan, the entering into of any cooperative agreement, and the extension, continuation, renewal, amendment, or modification of any Federal contract, grant, loan, or cooperative agreement;
- 9. If any funds other than Federal appropriated funds have been paid or will be paid to any person for influencing or attempting to influence an officer or employee of any agency, a Member of Congress, an officer or employee of Congress, or an employee of a Member of Congress in connection with this Federal contract, grant, loan, or cooperative agreement, it will complete and submit Standard Form-LLL, "Disclosure Form to Report Lobbying," in accordance with its instructions; and
- 10. It will require that the language of paragraph 1 and 2 of this anti-lobbying certification be included in the award documents for all subawards at all tiers (including subcontracts, subgrants, and contracts under grants, loans, and cooperative agreements) and that all subrecipients shall certify and disclose accordingly.

Authority of Jurisdiction -- The consolidated plan is authorized under State and local law (as applicable) and the jurisdiction possesses the legal authority to carry out the programs for which it is seeking funding, in accordance with applicable HUD regulations.

Consistency with plan -- The housing activities to be undertaken with CDBG, HOME, ESG, and HOPWA funds are consistent with the strategic plan.

Section 3 -- It will comply with section 3 of the Housing and Urban Development Act of 1968, and implementing regulations at 24 CFR Part 135.

Signature/Authorized Official	Date
Sam Kooiker	
Name	
Mayor	
Title	
300 Sixth Street	
Address	
Rapid City, South Dakota 57701	
City/State/Zip	
(605) 394-4110	
Telephone Number	

■ This	certification	does n	ot apply.
	certification	is appl	icable.

Specific CDBG Certifications

The Entitlement Community certifies that:

Citizen Participation -- It is in full compliance and following a detailed citizen participation plan that satisfies the requirements of 24 CFR 91.105.

Community Development Plan -- Its consolidated housing and community development plan identifies community development and housing needs and specifies both short-term and long-term community development objectives that provide decent housing, expand economic opportunities primarily for persons of low and moderate income. (See CFR 24 570.2 and CFR 24 part 570)

Following a Plan -- It is following a current consolidated plan (or Comprehensive Housing Affordability Strategy) that has been approved by HUD.

Use of Funds -- It has complied with the following criteria:

- 11. Maximum Feasible Priority With respect to activities expected to be assisted with CDBG funds, it certifies that it has developed its Action Plan so as to give maximum feasible priority to activities which benefit low and moderate income families or aid in the prevention or elimination of slums or blight. The Action Plan may also include activities which the grantee certifies are designed to meet other community development needs having a particular urgency because existing conditions pose a serious and immediate threat to the health or welfare of the community, and other financial resources are not available);
- 12. Overall Benefit The aggregate use of CDBG funds including section 108 guaranteed loans during program year(s) 2013, 2____, 2___, (a period specified by the grantee consisting of one, two, or three specific consecutive program years), shall principally benefit persons of low and moderate income in a manner that ensures that at least 70 percent of the amount is expended for activities that benefit such persons during the designated period;
- 13. Special Assessments It will not attempt to recover any capital costs of public improvements assisted with CDBG funds including Section 108 loan guaranteed funds by assessing any amount against properties owned and occupied by persons of low and moderate income, including any fee charged or assessment made as a condition of obtaining access to such public improvements.

However, if CDBG funds are used to pay the proportion of a fee or assessment that relates to the capital costs of public improvements (assisted in part with CDBG funds) financed from other revenue sources, an assessment or charge may be made against the property with respect to the public improvements financed by a source other than CDBG funds.

The jurisdiction will not attempt to recover any capital costs of public improvements assisted with CDBG funds, including Section 108, unless CDBG funds are used to pay the proportion of fee or assessment attributable to the capital costs of public improvements financed from other revenue sources. In this case, an assessment or charge may be made against the property with respect to the public improvements financed by a source other than CDBG funds. Also, in the case of properties owned and occupied by moderate-income (not low-income) families, an assessment or charge may be made against the property for public improvements financed by a source other than CDBG funds if the jurisdiction certifies that it lacks CDBG funds to cover the assessment.

Excessive Force -- It has adopted and is enforcing:

- 14. A policy prohibiting the use of excessive force by law enforcement agencies within its jurisdiction against any individuals engaged in non-violent civil rights demonstrations; and
- 15. A policy of enforcing applicable State and local laws against physically barring entrance to or exit from a facility or location which is the subject of such non-violent civil rights demonstrations within its jurisdiction;

Compliance With Anti-discrimination laws -- The grant will be conducted and administered in conformity with title VI of the Civil Rights Act of 1964 (42 USC 2000d), the Fair Housing Act (42 USC 3601-3619), and implementing regulations.

Lead-Based Paint -- Its activities concerning lead-based paint will comply with the requirements of part 35, subparts A, B, J, K and R, of title 24;

Compliance with Laws -- It will comply with applicable laws.

Telephone Number

Signature/Authorized Official	Date
Sam Kooiker	
Name	
Mayor	
Title	
300 Sixth Street	
Address	
Rapid City, South Dakota 57701	
City/State/Zip	
(605) 394-4110	

☐ This	certification	does n	ot apply.
	certification	is appli	cable.

OPTIONAL CERTIFICATION CDBG

Submit the following certification only when one or more of the activities in the action plan are designed to meet other community development needs having a particular urgency as specified in 24 CFR 570.208(c):

The grantee hereby certifies that the Annual Plan includes one or more specifically identified CDBG-assisted activities, which are designed to meet other community development needs having a particular urgency because existing conditions pose a serious and immediate threat to the health or welfare of the community and other financial resources are not available to meet such needs.

Signature/Authorized Official	Date
Sam Kooiker	
Name	
Mayor	
Title	
300 Sixth Street	
Address	
Rapid City, South Dakota 57701	
City/State/Zip	
(605) 394-4110	
Telephone Number	

☐ This certification does not apply. ☐ This certification is applicable.
--

Specific HOME Certifications

The HOME participating jurisdiction certifies that:

Tenant Based Rental Assistance -- If the participating jurisdiction intends to provide tenant-based rental assistance:

The use of HOME funds for tenant-based rental assistance is an essential element of the participating jurisdiction's consolidated plan for expanding the supply, affordability, and availability of decent, safe, sanitary, and affordable housing.

Eligible Activities and Costs -- it is using and will use HOME funds for eligible activities and costs, as described in 24 CFR § 92.205 through 92.209 and that it is not using and will not use HOME funds for prohibited activities, as described in § 92.214.

Appropriate Financial Assistance -- before committing any funds to a project, it will evaluate the project in accordance with the guidelines that it adopts for this purpose and will not invest any more HOME funds in combination with other Federal assistance than is necessary to provide affordable housing;

Signature/Authorized Official	Date
Sam Kooiker	
Name	
Mayor	
Title	
300 Sixth Street	
Address	
Rapid City, South Dakota 57701	
City/State/Zip	
(605) 394-4110	
Telephone Number	

This certification does not apply.	
☐ This certification is applicable.	

HOPWA Certifications

The HOPWA grantee certifies that:

Telephone Number

Activities -- Activities funded under the program will meet urgent needs that are not being met by available public and private sources.

Building -- Any building or structure assisted under that program shall be operated for the purpose specified in the plan:

- For at least 10 years in the case of assistance involving new construction, substantial rehabilitation, or acquisition of a facility,
- For at least 3 years in the case of assistance involving non-substantial rehabilitation or repair of a building or structure.

Signature/Authorized Official	Date
Sam Kooiker	1
Name	
Mayor	
Title	
300 Sixth Street	
Address	
Rapid City, South Dakota 57701	
City/State/Zip	
(605) 394-4110	

☐ This certification does not apply.	
☐ This certification is applicable.	

ESG Certifications

I, , Chief Executive Officer of **Error! Not a valid link.**, certify that the local government will ensure the provision of the matching supplemental funds required by the regulation at 24 *CFR* 576.51. I have attached to this certification a description of the sources and amounts of such supplemental funds.

I further certify that the local government will comply with:

- The requirements of 24 CFR 576.53 concerning the continued use of buildings for which Emergency Shelter Grants are used for rehabilitation or conversion of buildings for use as emergency shelters for the homeless; or when funds are used solely for operating costs or essential services.
- The building standards requirement of 24 CFR 576.55.
- The requirements of 24 CFR 576.56, concerning assurances on services and other assistance to the homeless.
- The requirements of 24 CFR 576.57, other appropriate provisions of 24 CFR Part 576, and other applicable federal laws concerning nondiscrimination and equal opportunity.
- The requirements of 24 CFR 576.59(b) concerning the Uniform Relocation Assistance and Real Property Acquisition Policies Act of 1970.
- The requirement of 24 CFR 576.59 concerning minimizing the displacement of persons as a result of a project assisted with these funds.
- The requirements of 24 CFR Part 24 concerning the Drug Free Workplace Act of 1988.
- 8. The requirements of 24 CFR 576.56(a) and 576.65(b) that grantees develop and implement procedures to ensure the confidentiality of records pertaining to any individual provided family violence prevention or treatment services under any project assisted with ESG funds and that the address or location of any family violence shelter project will not be made public, except with written authorization of the person or persons responsible for the operation of such shelter.
- The requirement that recipients involve themselves, to the maximum extent
 practicable and where appropriate, homeless individuals and families in
 policymaking, renovating, maintaining, and operating facilities assisted under the
 ESG program, and in providing services for occupants of these facilities as provided
 by 24 CFR 76.56.
- The requirements of 24 CFR 576.57(e) dealing with the provisions of, and regulations and procedures applicable with respect to the environmental review responsibilities under the National Environmental Policy Act of 1969 and related

authorities as specified in 24 CFR Part 58.

- 11. The requirements of 24 CFR 576.21(a)(4) providing that the funding of homeless prevention activities for families that have received eviction notices or notices of termination of utility services will meet the requirements that: (A) the inability of the family to make the required payments must be the result of a sudden reduction in income; (B) the assistance must be necessary to avoid eviction of the family or termination of the services to the family; (C) there must be a reasonable prospect that the family will be able to resume payments within a reasonable period of time; and (D) the assistance must not supplant funding for preexisting homeless prevention activities from any other source.
- 12. The new requirement of the McKinney-Vento Act (42 USC 11362) to develop and implement, to the maximum extent practicable and where appropriate, policies and protocols for the discharge of persons from publicly funded institutions or systems of care (such as health care facilities, foster care or other youth facilities, or correction programs and institutions) in order to prevent such discharge from immediately resulting in homelessness for such persons. I further understand that state and local governments are primarily responsible for the care of these individuals, and that ESG funds are not to be used to assist such persons in place of state and local resources.
- HUD's standards for participation in a local Homeless Management Information System (HMIS) and the collection and reporting of client-level information.

I further certify that the submission of a completed and approved Consolidated Plan with its certifications, which act as the application for an Emergency Shelter Grant, is authorized under state and/or local law, and that the local government possesses legal authority to carry out grant activities in accordance with the applicable laws and regulations of the U. S. Department of Housing and Urban Development.

Signature/Authorized Official	Date
]
Name	_
Title	-
Address	7
City/State/Zip	_
Telephone Number	

	This	certification	does no	ot apply
\times	This	certification	is appli	cable.

APPENDIX TO CERTIFICATIONS

Instructions Concerning Lobbying and Drug-Free Workplace Requirements

Lobbying Certification

This certification is a material representation of fact upon which reliance was placed when this transaction was made or entered into. Submission of this certification is a prerequisite for making or entering into this transaction imposed by section 1352, title 31, U.S. Code. Any person who fails to file the required certification shall be subject to a civil penalty of not less than \$10,000 and not more than \$100,000 for each such failure.

Drug-Free Workplace Certification

- By signing and/or submitting this application or grant agreement, the grantee is providing the certification.
- The certification is a material representation of fact upon which reliance is placed when the agency awards the grant. If it is later determined that the grantee knowingly rendered a false certification, or otherwise violates the requirements of the Drug-Free Workplace Act, HUD, in addition to any other remedies available to the Federal Government, may take action authorized under the Drug-Free Workplace Act.
- 3. Workplaces under grants, for grantees other than individuals, need not be identified on the certification. If known, they may be identified in the grant application. If the grantee does not identify the workplaces at the time of application, or upon award, if there is no application, the grantee must keep the identity of the workplace(s) on file in its office and make the information available for Federal inspection. Failure to identify all known workplaces constitutes a violation of the grantee's drug-free workplace requirements.
- 4. Workplace identifications must include the actual address of buildings (or parts of buildings) or other sites where work under the grant takes place. Categorical descriptions may be used (e.g., all vehicles of a mass transit authority or State highway department while in operation, State employees in each local unemployment office, performers in concert halls or radio stations).
- If the workplace identified to the agency changes during the performance of the grant, the grantee shall inform the agency of the change(s), if it previously identified the workplaces in question (see paragraph three).
- 6. The grantee may insert in the space provided below the site(s) for the performance of work done in connection with the specific grant: Place of Performance (Street address, city, county, state, zip code) Check if there are workplaces on file that are not identified here. The certification with regard to the drug-free workplace is required by 24 CFR part 21.

Place Name	Street	City	County	State	Zip
City of Rapid City - C/SAC Bldg	300 Sixth Street	Rapid City	Pennington	SD	57701
City of Rapid City - Community Development	333 Sixth Street	Rapid City	Pennington	SD	57701
Other Locations on File					
	1	1	1	- 1	1

7. Definitions of terms in the Nonprocurement Suspension and Debarment common rule and Drug-Free Workplace common rule apply to this certification. Grantees' attention is called, in particular, to the following definitions from these rules: "Controlled substance" means a controlled substance in Schedules I through V of the Controlled Substances Act (21 U.S.C. 812) and as further defined by regulation (21 CFR 1308.11 through 1308.15); "Conviction" means a finding of guilt (including a plea of nolo contendere) or imposition of sentence, or both, by any judicial body charged with the responsibility to determine violations of the Federal or State criminal drug statutes; "Criminal drug statute" means a Federal or non-Federal criminal statute involving the manufacture, distribution, dispensing, use, or possession of any

controlled substance; "Employee" means the employee of a grantee directly engaged in the performance of work under a grant, including:

- a. All "direct charge" employees;
 b. all "indirect charge" employees unless their impact or involvement is insignificant to the
- performance of the grant; and
 c. temporary personnel and consultants who are directly engaged in the performance of work under
 the grant and who are on the grantee's payroll. This definition does not include workers not on the payroll of the grantee (e.g., volunteers, even if used to meet a matching requirement; consultants or independent contractors not on the grantee's payroll; or employees of subrecipients or subcontractors in covered workplaces).

Note that by signing these certifications, certain documents must completed, in use, and on file for verification. These documents include:

- 1. Analysis of Impediments to Fair Housing

Telephone Number

Citizen Participation Plan
 Anti-displacement and Relocation Plan

Signature/Authorized Official	Date
Sam Kooiker	[
Name	
Mayor	
Title	
300 Sixth Street	
Address	
Rapid City, South Dakota 57701	
City/State/Zip	
(605)394-4110	

HUD Reports

PR-01

IDIS U.S. DEPARTMENT OF HOUSING AND URBAN DEVELOPMENT

DATE: 6/13/2013

TIME: 2:18:45 PM

OFFICE OF COMMUNITY PLANNING AND DEVELOPMENT

PAGE: 1/4

			PR01 - HUD Grants	and Program Income			
Program	Fund Type	Grantee Name	Grant Number	Authorized Amount	Suballocated Amount	Amount Committed to Activities	Net Drawn Amount
CDBG	EN	RAPID CITY	B89MC460002	\$482,000.00	\$0.00	\$482,000.00	\$482,000.00
			B90MC460002	\$466,000.00	\$0.00	\$466,000.00	\$466,000.00
			B91MC460002	\$520,000.00	\$0.00	\$520,000.00	\$520,000.00
			B92MC460002	\$545,000.00	\$0.00	\$545,000.00	\$545,000.00
			B93MC460002	\$657,000.00	\$0.00	\$657,000.00	\$657,000.00
			B94MC460002	\$715,000.00	\$0.00	\$715,000.00	\$715,000.00
			B95MC460002	\$715,000.00	\$0.00	\$715,000.00	\$715,000.00
			B96MC460002	\$694,000.00	\$0.00	\$694,000.00	\$694,000.00
			B97MC460002	\$682,000.00	\$0.00	\$682,000.00	\$682,000.00
			B98MC460002	\$657,000.00	\$0.00	\$657,000.00	\$657,000.00
			B99MC460002	\$661,000.00	\$0.00	\$661,000.00	\$661,000.00
			B00MC460002	\$656,000.00	\$0.00	\$656,000.00	\$656,000.00
			B01MC460002	\$680,000.00	\$0.00	\$680,000.00	\$680,000.00
			B02MC460002	\$666,000.00	\$0.00	\$666,000.00	\$666,000.00
			B03MC460002	\$614,000.00	\$0.00	\$614,000.00	\$614,000.00
			B04MC460002	\$596,000.00	\$0.00	\$596,000.00	\$596,000.00
			B05MC460002	\$564,871.00	\$0.00	\$564,871.00	\$564,871.00
			B06MC460002	\$507,911.00	\$0.00	\$507,911.00	\$507,911.00
			B07MC460002	\$507,002.00	\$0.00	\$507,002.00	\$507,002.00
			B08MC460002	\$488,747.00	\$0.00	\$488,747.00	\$488,747.00
			B09MC460002	\$496,179.00	\$0.00	\$496,179.00	\$496,179.00
			B10MC460002	\$538,944.00	\$0.00	\$538,944.00	\$538,944.00
			B11MC460002	\$451,688.00	\$0.00	\$451,688.00	\$451,688.00
			B12MC460002	\$465,934.00	\$0.00	\$460,248.81	\$346,183.92
			RAPID CITY Subtotal:	\$14,027,278.00	\$0.00	\$14,021,690.81	\$13,907,525.92
		EN Subtotal:		\$14,027,278.00	\$0.00	\$14,021,690.81	\$13,907,626.92
	PI	RAPID CITY	B92MC460002	\$0.00	\$0.00	\$0.00	\$0.00
			B00MC460002	\$9,343.64	\$0.00	\$0.00	\$9,343.64
			B01MC460002	\$75,826.64	\$0.00	\$15,158.91	\$75,826.64
			B02MC460002	\$14,008.26	\$0.00	\$14,008.26	\$14,008.26
			B03MC460002	\$6,141.22	\$0.00	\$6,141.22	\$6,141.22
			B04MC460002	\$6,417.32	\$0.00	\$6,417.32	\$6,417.32
			B05MC460002	\$11,906.41	\$0.00	\$11,906.41	\$11,906.41
			B06MC460002	\$7,516.41	\$0.00	\$7,516.41	\$3,405.69
			B07MC460002	\$7,250.45	\$0.00	\$7,250.45	\$0.00

1/4

U.S. DEPARTMENT OF HOUSING AND URBAN DEVELOPMENT

DATE: 6/13/2013

TIME: 2:18:45 PM

PAGE: 2/4

OFFICE OF COMMUNITY PLANNING AND DEVELOPMENT

PR01 - HUD Grants and Program In∞me

Program	Fund Type	Grantee Name	Grant Number	Available to Commit	Available to Draw
CDBG	EN	RAPID CITY	B89MC460002	\$0.00	\$0.00
			B90MC460002	\$0.00	\$0.00
			B91MC460002	\$0.00	\$0.00
			B92MC460002	\$0.00	\$0.00
			B93MC460002	\$0.00	\$0.00
			B94MC460002	\$0.00	\$0.00
			B95MC460002	\$0.00	\$0.00
			B96MC460002	\$0.00	\$0.00
			B97MC460002	\$0.00	\$0.00
			B98MC460002	\$0.00	\$0.00
			B99MC460002	\$0.00	\$0.00
			B00MC460002	\$0.00	\$0.00
			B01MC460002	\$0.00	\$0.00
			B02MC460002	\$0.00	\$0.00
			B03MC460002	\$0.00	\$0.00
			B04MC460002	\$0.00	\$0.00
			B05MC460002	\$0.00	\$0.00
			B06MC460002	\$0.00	\$0.00
			B07MC460002	\$0.00	\$0.00
			B08MC460002	\$0.00	\$0.00
			B09MC460002	\$0.00	\$0.00
			B10MC460002	\$0.00	\$0.00
			B11MC460002	\$0.00	\$0.00
			B12MC460002	\$5,685.19	\$119,750.08
			RAPID CITY Subtotal:	\$5,685.19	\$119,750.08
		EN Subtotal:		\$5,685.19	\$119,750.08
	PI	RAPID CITY	B92MC460002	\$0.00	\$0.00
			B00MC460002	\$9,343.64	\$0.00
			B01MC460002	\$60,667.73	\$0.00
			B02MC460002	\$0.00	\$0.00
			B03MC460002	\$0.00	\$0.00
			B04MC460002	\$0.00	\$0.00
			B05MC460002	\$0.00	\$0.00
			B06MC460002	\$0.00	\$4,110.72
			B07MC460002	\$0.00	\$7,250.45

2/4

U.S. DEPARTMENT OF HOUSING AND URBAN DEVELOPMENT

DATE: 6/13/2013

TIME: 2:18:45 PM

PAGE: 3/4

OFFICE OF COMMUNITY PLANNING AND DEVELOPMENT

PR01 - HUD Grants and Program Income

Program	Fund Type	Grantee Name	Grant Number	Authorized Amount	Suballocated Amount	Amount Committed to Activities	Net Drawn Amount
CDBG	PI	RAPID CITY	B08MC460002	\$1,250.00	\$0.00	\$1,250.00	\$0.00
			B09MC460002	\$4,984.00	\$0.00	\$4,984.00	\$0.00
			B10MC460002	\$2,575.07	\$0.00	\$2,575.07	\$0.00
			B11MC460002	\$2,349.95	\$0.00	\$2,349.95	\$0.00
			B12MC460002	\$70,000.00	\$0.00	\$47,491.18	\$0.00
			RAPID CITY Subtotal:	\$219,569.37	\$0.00	\$127,049.18	\$127,049.18
		PI Subtotal:		\$219,569.37	\$0.00	\$127,049.18	\$127,049.18
	RL	RAPID CITY	B00MC460002	\$34,725.14	\$0.00	\$33,725.14	\$34,725.14
			B02MC460002	\$18,737.23	\$0.00	\$18,737.23	\$18,737.23
			B03MC460002	\$30,798.19	\$0.00	\$30,798.19	\$30,798.19
			B04MC460002	\$40,819.45	\$0.00	\$40,819.45	\$40,819.45
			B05MC460002	\$8,476.21	\$0.00	\$8,476.21	\$8,476.21
			B06MC460002	\$26,974.26	\$0.00	\$26,974.26	\$26,974.26
			B07MC460002	\$8,205.74	\$0.00	\$8,205.74	\$8,205.74
			B08MC460002	\$29,358.24	\$0.00	\$29,358.24	\$29,358.24
			B09MC460002	\$15,252.93	\$0.00	\$15,252.93	\$7,307.19
			B10MC460002	\$9,449.91	\$0.00	\$9,449.91	\$0.00
			B11MC460002	\$22,374.19	\$0.00	\$15,425.29	\$0.00
			B12MC460002	\$22,152.25	\$0.00	\$0.00	\$0.00
			RAPID CITY Subtotal:	\$267,323.74	\$0.00	\$237,222.59	\$205,401.65
		RL Subtotal:		\$267,323.74	\$0.00	\$237,222.59	\$205,401.65
CDBG-R	EN	RAPID CITY	B09MY460002	\$132,734.00	\$0.00	\$132,734.00	\$132,734.00
			RAPID CITY Subtotal:	\$132,734.00	\$0.00	\$132,734.00	\$132,734.00
		EN Subtotal:		\$132,734.00	\$0.00	\$132,734.00	\$132,734.00
GRANTEE TOT	ALS			\$14,646,903.11	\$0.00	\$14,518,596.58	\$14,372,710.75

U.S. DEPARTMENT OF HOUSING AND URBAN DEVELOPMENT

DATE: 6/13/2013

TIME: 2:18:45 PM

PAGE: 4/4

OFFICE OF COMMUNITY PLANNING AND DEVELOPMENT

PR01 - HUD Grants and Program Income

Program	Fund Type	Grantee Name	Grant Number	Available to Commit	Available to Draw
CDBG	PI	RAPID CITY	B08MC460002	\$0.00	\$1,250.00
			B09MC460002	\$0.00	\$4,984.00
			B10MC460002	\$0.00	\$2,575.07
			B11MC460002	\$0.00	\$2,349.95
			B12MC460002	\$22,508.82	\$70,000.00
			RAPID CITY Subtotal:	\$92,520.19	\$92,520.19
		PI Subtotal:		\$92,520.19	\$92,520.19
	RL	RAPID CITY	B00MC460002	\$1,000.00	\$0.00
			B02MC460002	\$0.00	\$0.00
			B03MC460002	\$0.00	\$0.00
			B04MC460002	\$0.00	\$0.00
			B05MC460002	\$0.00	\$0.00
			B06MC460002	\$0.00	\$0.00
			B07MC460002	\$0.00	\$0.00
			B08MC460002	\$0.00	\$0.00
			B09MC460002	\$0.00	\$7,945.74
			B10MC460002	\$0.00	\$9,449.91
			B11MC460002	\$6,948.90	\$22,374.19
			B12MC460002	\$22,152.25	\$22,152.25
			RAPID CITY Subtotal:	\$30,101.15	\$61,922.09
		RL Subtotal:		\$30,101.15	\$61,922.09
CDBG-R	EN	RAPID CITY	B09MY460002	\$0.00	\$0.00
			RAPID CITY Subtotal:	\$0.00	\$0.00
		EN Subtotal:		\$0.00	\$0.00
GRANTEE TOT	TALS			\$128,306.53	\$274,192.36

PR-03



U.S. Department of Housing and Urban Development
Office of Community Planning and Development
Integrated Disbursement and Information System
CDBG Activity Summary Report (GPR) for Program Year 2012
RAPID CTTY

Date: 13-Jun-2013 Time: 14:24 Page: 1

PR03 - RAPID CITY Page: 1 of 76

Project: 0002 - CONVERTED CDBG ACTIVITIES IDIS Activity: 2 - CDBG COMMITTED FUNDS ADJUSTMENT

Status: Open 5/15/2009 12:00:00 AM

Location:

Objective: Outcome:

Matrix Code: Submissions or Applications for Federal Program (21E)

National Objective:

Description:

Initial Funding Date:

Financing Funded Amount: 01/01/0001 4,094,300.00

Drawn Thru Program Year: 4,094,300.00

Drawn In Program Year: 0.00

Proposed Accomplishments

Actual Accomplishments

Number assisted:		Owner		Renter		Total		Person	
Number assisted.	Total	Hispanic	Total	Hispanic	Total	Hispanic	Total	Hispanic	
White:					0	0			
Black/African American:					0	0			
Asian:					0	0			
American Indian/Alaskan Native:					0	0			
Native Hawaiian/Other Pacific Islander:					0	0			
American Indian/Alaskan Native & White:					0	0			
Asian White:					0	0			
Black/African American & White:					0	0			
American Indian/Alaskan Native & Black/African American:					0	0			
Other multi-racial:					0	0			
Asian/Pacific Islander:					0	0			
Hispanic:					0	0			
Total:	0	0	0	0	0	0	0	0	
Female-headed Households:					0				

Income Category:	Owner	Renter	Total	Person
Extremely Low			0	
Low Mod			0	
Moderate			0	
Non Low Moderate			0	
Total	0	0	0	0

Percent Low/Mod

Annual Accomplishments

Page: 2 of 76

No. rists, coturned for thir, view. Thir, vielst hackness to sended filter evaluaterall rists.

Project: 0002 - CITY OF RAPID CITY AFFORDABLE HOUSING IDIS Activity: 280 - BLACK HILLS AREA HABITAT FOR HUMANITY

11,091.00

0.00

Completed 12/10/2012 12:00:00 AM Status: Objective: Provide decent affordable housing

611 Herman St Rapid City, SD 57701-1513 Location: Outcome: Affordability

Matrix Code: Acquisition of Real Property (01) National Objective: LMH

Description: 10/08/2008

Initial Funding Date: FUNDING WILL BE USED TO ACQUIRE PROPERTY FOR DEVELOPMENT OF NEW HOUSING FOR LOW INCOME FAMILIES Financing

Funded Amount 11,091.00

Drawn In Program Year: Proposed Accomplishments

Drawn Thru Program Year:

Housing Units: 1 Actual Accomplishments

Market and the de	Owner		Renter		Total		Person	
Number assisted:	Total	Hispanic	Total	Hispanic	Total	Hispanic	Total	Hispanic
White:	1	0	0	0	1	0	0	0
Black/African American:	0	0	0	0	0	0	0	0
Asian:	0	0	0	0	0	0	0	0
American Indian/Alaskan Native:	0	0	0	0	0	0	0	0
Native Hawaiian/Other Pacific Islander:	0	0	0	0	0	0	0	0
American Indian/Alaskan Native & White:	0	0	0	0	0	0	0	0
Asian White:	0	0	0	0	0	0	0	0
Black/African American & White:	0	0	0	0	0	0	0	0
American Indian/Alaskan Native & Black/African American:	0	0	0	0	0	0	0	0
Other multi-radal:	0	0	0	0	0	0	0	0
Asian/Pacific Islander:	0	0	0	0	0	0	0	0
Hispanic:	0	0	0	0	0	0	0	0
Total:	1	0	0	0	1	0	0	0
Female-headed Households:	1		0		1			

Income Category:

Owner Renter Total Person

Extremely Low	0	0	0	0
Low Mod	1	0	1	0
Moderate	0	0	0	0
Non Low Moderate	0	0	0	0
Total	1	0	1	0
Percent Low/Mod	100.0%	1	00.0%	

 fears
 Accomplishment Narrative
 # Benefitting

 1008
 12/23/08 - 710 Bialine property purchased, \$11,091.00 (ACT 280) and \$4,673.08 (ACT 282). Reported in ACT 280.

1009 Property has not closed yet. 1010 710 Blaine - Closed 1/27/2010.

1011 Property was sold to low income homebuyer and closed 1/27/10 and reported in FY 2010.

GM Year: 2008

roject: 0003 - BLACK HILLS AREA HABITAT FOR HUMANITY
DIS Activity: 282 - BLACK HILLS AREA HABITAT FOR HUMANITY

Itatus: Open Objective: Provide decent affordable housing

.ocation: 611 Herman St. Rapid City, SD 57701-1513 Outcome: Affordability

Matrix Code: Acquisition of Real Property (01) National Objective: LMH

HOUSING FOR LOW TO MODERATE INCOME HOUSEHOLDS.

FUNDS WILL BE USED TO ACQUIRE LAND OR PROPERTIES FOR DEVELOPMENT OR REHAB OF

nitial Funding Date: 10/08/2008 Description:

inancing

Funded Amount: 60,000.00

Drawn Thru Program Year: 60,000.00

Drawn In Program Year: 0.00

Drawn In Program Year: Proposed Accomplishments

Housing Units: 3 ictual Accomplishments

Owner Renter Total Person lumber assisted: Total Hispanic Total Hispanic Total Hispanic Total White: 0 0 Black/African American: 0 0 0 0 0 0 0 Aslan: 0 0 0 0 0 0 American Indian/Alaskan Native: 1 0 0 0 1 0 Native Hawalian/Other Pacific Islander: 0 0 0 0 0 0 American Indian/Alaskan Native & White: 0 0 0 0 0 0 Asian White: 0 0 0 0 Black/African American & White: 0 0 0 American Indian/Alaskan Native & Black/African American: 0 0 0 0 0 Other multi-racial: 2 0 0 2 0 0 0 0 Asian/Pacific Islander: 0 0 0

Hispanic: Total:				0	0	0	0 4	0	0	0
Female-headed Househo	lds:			2		0	2			
Income Category:	Owner	Renter	Total	Person						

	Owner	Renter	Total	Person
Extremely Low	0	0	0	0
Low Mod	3	0	3	0
Moderate	1	0	1	0
Non Low Moderate	0	0	0	0
Total	4	0	4	0
Percent Low/Mod	100.0%		100.0%	

Years	Accomplishment Narrative	# Benefitting
2008	12/23/08 - 710 Biaine property purchased, \$11,091.00 (ACT 280) and \$4,673.08 (ACT 302). Reported in ACT 280. 3/9/09 - 713 Mallow St. property purchased.	
2009	5/28/09 - 126 Anamosa St. property purchased. 1/13/10 - 910 Blaine Ave. property purchased. 1/13/10 - 312 (formerly 316) E. Watertown property purchased; \$12,417.89 (ACT 282) and \$2,582.11 ACT 283). 1/27/10 - 710 Blaine Ave. CLOSED.	
2010	6/30/10 - 713 Mallow St. Sold to buyer and closed.	
2011	910 Blaine under construction estimated completion Summer 2012. 126 Anamosa construction delayed till fall of 2012. 312 (formerly 316) Waterlown broke ground, estimated completion Summer 2012.	
2012	06/28/12 312 E. Watertown (formerly 316) sold to buyer and closed. (\$15,000) 02/22/13 910 Blaine - sold to buyer and closed. (\$20,000)	
DOM Voor	2002	

PGM Year:

Project: 0010 - RAPID CITY COMMUNITY HEALTH CENTER IDIS Activity: 293 - GENERAL BEADLE HEALTH CENTER

Status: Completed 12/10/2012 12:00:00 AM

Location: 10 Van Buren St Rapid City, SD 57701-0969

Initial Funding Date: 10/08/2008

Financing

Funded Amount 9,796.00 Drawn Thru Program Year: 9,796.00 Drawn In Program Year: 0.00

Proposed Accomplishments

People (General): 185

Total Population in Service Area: 10,963 Census Tract Percent Low / Mod: 62.70

Objective: Create suitable living environments

Outcome: Availability/accessibility

Matrix Code: Health Services (05M) National Objective: LMA

Description:

FUNDS WILL BE USED FOR SALARIES FOR TWO POSITIONS FOR THE SCHOOL BASED HEALTH CENTER TO DO OUT REACH AND PROVIDE SERVICES.

Accomplishment Narrative # Benefitting Years

2010 All numbers for visits in January 1, 2010 through December 31, 2010.

12/10/2012 All funding was expended by February 16, 2010 and beneficiaries were reported for January 2010 through December 31, 2010. It was a staffing oversight that the activity was not closed.

PGM Year:

0002 - CITY OF RAPID CITY AFFORDABLE HOUSING Project: IDIS Activity: 299 - NEIGHBORHOOD RESTORATION LOAN PROGRAM

Status: Completed 4/20/2012 11:24:32 AM

Location: 300 6th St Rapid City, SD 57701-5034 Objective: Provide decent affordable housing

Outcome: Sustainability

Matrix Code: Rehab; Single-Unit Residential (14A) National Objective: LMH

Description:

Initial Funding Date: 09/23/2009 Financing

Funded Amount 650.00

Drawn Thru Program Year: 650.00 Drawn In Program Year: 0.00

Activity will provide funds either as a grant, 0% loan or 3% loan for low-income home and mobile home owners to accomplish needed rehabilitation projects that address structural, safety, health and energy efficiency issues.

Proposed Accomplishments

Housing Units: 10

Actual Accomplishments

Number assisted:	Owner		Renter		Total		Person	
Number assisted.	Total	Hispanic	Total	Hispanic	Total	Hispanic	Total	Hispanic
White:	1	0	0	0	1	0	0	0
Black/African American:	0	0	0	0	0	0	0	0
Asian:	0	0	0	0	0	0	0	0
American Indian/Alaskan Native:	1	0	0	0	1	0	0	0
Native Hawaiian/Other Pacific Islander:	0	0	0	0	0	0	0	0
American Indian/Alaskan Native & White:	0	0	0	0	0	0	0	0
Asian White:	0	0	0	0	0	0	0	0
Black/African American & White:	0	0	0	0	0	0	0	0
American Indian/Alaskan Native & Black/African American:	0	0	0	0	0	0	0	0
Other multi-racial:	0	0	0	0	0	0	0	0
Asian/Pacific Islander:	0	0	0	0	0	0	0	0
Hispanic:	0	0	0	0	0	0	0	0
Total:	2	0	0	0	2	0	0	0
Female-headed Households:	1		0		1			

Income Category:

Owner Renter Total Person Extremely Low 0 0 0 0

Low Mod	2	0	2	0
Moderate	0	0	0	0
Non Low Moderate	0	0	0	0
Total	2	0	2	0
Percent Low/Mod	100.0%	1	00.0%	

Accomplishment Narrative # Benefitting Years

2010 4/01/2011 - Two homes rehabilitated in FY 2010.

PGM Year:

Project: 0003 - BLACK HILLS AREA HABITAT FOR HUMANITY IDIS Activity: 302 - BH HABITAT -ACQUISITION OF PROPERTY

10/21/2009

Status: Open

Initial Funding Date:

Location: 611 Herman St Rapid City, SD 57701-1513 Objective: Provide decent affordable housing

Outcome: Affordability

Matrix Code: Acquisition of Real Property (01)

Funding will be used to acquire land for new construction andor properties for rehabilitation and resale to low-to-moderate income households.

National Objective: LMH

Financing

53,033,06 Funded Amount: Drawn Thru Program Year: 53,033.06

Drawn In Program Year: 0.00

Proposed Accomplishments

Housing Units: 3

Actual Accomplishments

Actaul Accomplications		Owner	Rent	er		Total	De	erson
Number assisted:	Total	Hispanic	Total	Hispanic	Total	Hispanic	Total	Hispanic 0 0 0 0 0 0 0 0 0 0 0 0 0 0 0 0 0 0
White:	2	0	0	0	2	0	0	0
Black/African American:	0	0	0	0	0	0	0	0
Asian:	0	0	0	0	0	0	0	0
American Indian/Alaskan Native:	1	0	0	0	1	0	0	0
Native Hawaiian/Other Pacific Islander:	0	0	0	0	0	0	0	0
American Indian/Alaskan Native & White:	0	0	0	0	0	0	0	0
Asian White:	0	0	0	0	0	0	0	0
Black/African American & White:	0	0	0	0	0	0	0	0
American Indian/Alaskan Native & Black/African American:	0	0	0	0	0	0	0	0
Other multi-radal:	0	0	0	0	0	0	0	0
Asian/Pacific Islander:	0	0	0	0	0	0	0	0
Hispanic:	0	0	0	0	0	0	0	0
Total:	3	0	0	0	3	0	0	0
Female-headed Households:	2		0		2			

Income Category:				
	Owner	Renter	Total	Person
Extremely Low	0	0	0	0
Low Mod	2	0	2	0
Moderate	1	0	1	0
Non Low Moderate	0	0	0	0
Total	3	0	3	0
Percent Low/Mod	100.0%		100.0%	

Annual Ac	complishments	
Years	Accomplishment Narrative	# Benefitting
2009	1/13/2010 - 312 (formerly 316) E Waterlown purchased - \$12417.89 (ACT 282) and \$2582.11 (ACT 302)	
	2/18/2010 - 1914 Pecan Lane purchased - \$14234 FY09 grant	
	2/18/2010 - 1918 Pecan Lane purchased - \$14099 FY09 grant	
	2/18/2010 - 1922 Pecan Lane purchased - \$14167 FY09 grant	
2010	2010: 15 applications received, 5 qualified.	
	4 clients completed financial education.	
2011	10/13/11 - 237 Lindbergh Ave. property purchased; \$7950.95 (ACT 302) and \$8439.05 (ACT 326), reported in ACT 326.	
	11/30/11 - 1914 Pecan Lane Sold to buyer and closed. (\$14,233.87)	
	4/1/2012 - 1918 Pecan Ln - estimated completion of Spring 2013.	
	1922 Pecan Ln - waiting for family to finish volunteer hours.	
	15 applications received, 1 qualified.	
2012	06/27/12 1922 Pecan Ln sold to buyer and closed. (\$14,166.67)	
	06/28/12 312 E. Watertown sold to buyer and closed - reported beneficiary on FY 2008 grant in 2012.	
	10/25/12 1018 Decan Lin sold to huyer and closed 7514 166 67)	

10/25/12 1918 Pecan Ln sold to buyer and closed. (\$14,166.67)

2013

PGM Year:

0004 - RAPID CITY COMMUNITY DEVELOPMENT CORPORATION Project: IDIS Activity: 304 - RCCDC - Down Payment/Closing Costs/Property Acquisition

Status:

Location: Address Suppressed

Initial Funding Date: 10/16/2009 Financing

Funded Amount: 51,705.64 Drawn Thru Program Year: 51,705,64

Drawn In Program Year: 0.00

Proposed Accomplishments

Housing Units: 7

Objective: Provide decent affordable housing

Outcome: Affordability

Matrix Code: Acquisition of Real Property (01) National Objective: LMH

Funding will be used to provide down payment, closing costs assistance andor for property acquisition for new construction of housing for low-to-moderate income households for homeownership.

Actual Accomplishments Number assisted:		owner	Rente	er		Total	Per	rson
Number assisted.	Total	Hispanic	Total	Hispanic	Total	Hispanic	Total	Hispanic
White:	4	0	0	0	4	0	0	0
Black/African American:	0	0	0	0	0	0	0	0
Asian:	0	0	0	0	0	0	0	0
American Indian/Alaskan Native:	1	0	0	0	1	0	0	0
Native Hawaiian/Other Pacific Islander:	0	0	0	0	0	0	0	0
American Indian/Alaskan Native & White:	0	0	0	0	0	0	0	0
Asian White:	0	0	0	0	0	0	0	0
Black/African American & White:	0	0	0	0	0	0	0	0
American Indian/Alaskan Native & Black/African American:	0	0	0	0	0	0	0	0
Other multi-racial:	0	0	0	0	0	0	0	0
Asian/Pacific Islander:	0	0	0	0	0	0	0	0
Hispanic:	0	0	0	0	0	0	0	0
Total:	5	0	0	0	5	0	0	0
Female-headed Households:	1		0		1			
Income Category: Owner Renter Total	Perso							
Extremely Low 0 0 0	Pe180							
Low Mod 1 0 1								
Moderate 3 0 3)						
Non Low Moderate 1 0 1		,						
Total 5 0 5	·							
Percent Low/Mod 80.0% 80.0%								
Annual Accomplishments								

Benefitting

Years Accomplishment Narrative
2009 No activity in FY2009. No closings. Spending program income and FY2008 grant funds.

Years	Accomplishment Narrative			#	Benefitting
<u>Years</u> 2010	03/26/10 - 648 Kathryn Ave., a.k.a. Lot 3 Tract B MoMahon - L yet.(Funding processed in FY 2010 4/30/10 - 2011 Central Bivd a.k.a. Lot 5, Bik 11 Strathavon - D 53981.43 FY09 grant (Beneficiary recorded in FY09)Biver clo 05/03/10 - Loan repayment - Program income received \$2,20.50/10 - Lot purchased 648 Kathryn Ave Total cost \$2483 FY09). 05/17/10 - Loan repayment - Program income received \$300.06/03/10 - Loan repayment - Program income received \$10,00 9/02/10 - 1734 Herman St. a.k.a Lot18R, Bik 8 Knoliwood Hit Pily\$8169.70 Grant/Buyer closed 09/02/10. 09/21/10 - Loan repayment - Program income received \$500.09/26/10 648 Kathryn Ave. sold/closed with Buyer. 11/24/10 - Loan repayment - Program income received \$2,960 03/22/11 - Draw request submitted for: 01/31/11-3306 Champlon Dr., Land acq. for new constructi \$9,412.10 from PI; \$8,169.70 from grant. No buyer id 03/22/11-4907 Ambrose Dr - Land Acquisition - \$2483.3.44 - \$1619 (recorded in FY09); No buyer identified.	own Payment/Ci sed 04/29/10.). 3.44 - \$16195.65 10. 10.00 5.4 Down Paym 100 100.	poing Cost Total assistance = \$10,000 - \$60 FY09 grant, \$8637.79 FY10 grant (Benefick tentificial) nent/Closing Cost - Total assistance = \$1758 7,581.80 with 55.44 FY09 grant; no buyer identified. \$8637.79 FY10 grant	ruction; No buyer 18.57 FY08 grant, ary recorded in 1.80/(\$9412.10	Benefitting
	03/22/11 3 lots purchased for a total of \$74,500 but report/drain property of the property of	w not submitted u rant. Activity/ber I will be reported 0. ads on 11/18/09, 8, so will be report	neficiaries for 2 of the lots will be reported in in FY 2010 grant accomplishments. and was reported at the end of 2009 with no fed under this grant since 2008 grant was ci	FY 2009 grant buyer identified. It	
2012	08/24/12 - 3306 Champion Dr. a.k.a. Lot 2 Tract B McMahon - 11/30/12 - 4907 Ambrose Dr - Land Acquisition - \$24833.44 - 29 Melano St - Land Acquisition - Construction has beg April 1,2013. No buyer yet. 01/24/2013 648 Kathryn Ave No buyer identified yet. 4907 Ambrose Dr No activity or buyer identified yet. 29 Melano St.; Construction is underway; no buyer iden.	. No buyer yet. Jun on property. E			
2013	06/05/13 Construction 29 Melano Street - Completed. Active Attempting to pre-sell 4907 Ambrose and 35 Melano but if not	y trying to find qu			
PGM Year:	2009		•		
Project:	0005 - TETON COALITION, INC.				
IDIS Activity:	306 - Teton - Down Payment & Closing Cost Assistance				
Status: Location:	Completed 4/25/2012 12:00:00 AM 816 Saint Joseph St Rapid City, SD 57701-2432	Objective: Outcome: Matrix Code:	Provide decent affordable housing Affordability Homeownership Assistance (not direct) (05R)	National Objective:	LMH
Initial Funding Financing Funded Am		Description: Funding will b homebuyers.	e used to provide down payment and closing	g cost assistance for low-to	-moderate income

Drawn Thru Program Year: 37,904.50 Drawn In Program Year:

Proposed Accomplishments Households (General): 8 Actual Accomplishments

Number assisted:		Owner		Renter		Total		Person	
Number assisted.	Total	Hispanic	Total	Hispanic	Total	Hispanic	Total	Hispanic	
White:	7	0	0	0	7	0	0	0	
Black/African American:	2	0	0	0	2	0	0	0	
Asian:	0	0	0	0	0	0	0	0	
American Indian/Alaskan Native:	4	0	0	0	4	0	0	0	
Native Hawaiian/Other Pacific Islander:	0	0	0	0	0	0	0	0	
American Indian/Alaskan Native & White:	0	0	0	0	0	0	0	0	
Asian White:	0	0	0	0	0	0	0	0	
Black/African American & White:	0	0	0	0	0	0	0	0	
American Indian/Alaskan Native & Black/African American:	0	0	0	0	0	0	0	0	
Other multi-radial:	0	0	0	0	0	0	0	0	
Asian/Pacific Islander:	0	0	0	0	0	0	0	0	
Hispanic:	0	0	0	0	0	0	0	0	
Total:	13	0	0	0	13	0	0	0	
Female-headed Households:	4		0		4				

Income Category:

moonie contgory.	Owner	Renter	Total	Person
Extremely Low	0	0	0	0
Low Mod	10	0	10	0
Moderate	3	0	3	0
Non Low Moderate	0	0	0	0
Total	13	0	13	0
Darrent Low/Mod	100.0%		100.0%	

Annual Accomplishments

Years	Accomplishment Narrative	# Benefitting
-------	--------------------------	---------------

2009 10/27/09 partial payment (\$2219.15) for DP/CC assistance recorded on FY 2008 Grant.

11/23/09 - DP/CC assistance \$5000; 12/1/09 - DP/CC assistance \$5000; 12/16/09 - DP/CC assistance \$1455.58; 1/13/10 - DP/CC assistance \$1307.82; 3/26/10 DP/CC assistance \$5000.

Total DP/CC assistance = \$19,982.55.

2010 4/9/2010 DP/CC \$1702.54; 4/26/2010 DP/CC \$1462.48; 6/17/2010 DP/CC \$1544.35; DP/CC \$2126.05; DP/CC 1184.03; DP/CC \$5000.00;

DP/CC \$4307.15; DP/CC \$595.35.

Total DP/CC assistance for FY2010 - \$17921.95.

Total spent on program delivery costs - \$2095.50.

Project: 0003 - Black Hills Area Habitat for Humanity

IDIS Activity: 326 - BLACK HILLS HABITAT-Land Acquisition

Status: Oper

Location: 611 Herman St Rapid City, SD 57701-1513

Objective: Provide decent affordable housing

Outcome: Affordability

Matrix Code: Acquisition of Real Property (01) National Objective: LMH

Acquisition of land for construction of single family homes for low income households.

Description:

Initial Funding Date: 08/11/2010

Financing

30,000.00 ear: 30,000.00

Drawn Thru Program Year: 30,000 Drawn In Program Year: 0.00

Proposed Accomplishments

Funded Amount

Housing Units: 8
Actual Accomplishments

Number assisted:	Owner		Renter		Total		Person	
Number assisted.	Total	Hispanic	Total	Hispanic	Total	Hispanic	Total	Hispanic
White:	1	0	0	0	1	0	0	0
Black/African American:	0	0	0	0	0	0	0	0
Asian:	0	0	0	0	0	0	0	0
American Indian/Alaskan Native:	0	0	0	0	0	0	0	0
Native Hawaiian/Other Pacific Islander:	0	0	0	0	0	0	0	0
American Indian/Alaskan Native & White:	0	0	0	0	0	0	0	0
Asian White:	0	0	0	0	0	0	0	0
Black/African American & White:	0	0	0	0	0	0	0	0
American Indian/Alaskan Native & Black/African American:	0	0	0	0	0	0	0	0
Other multi-racial:	1	0	0	0	1	0	0	0
Asian/Pacific Islander:	0	0	0	0	0	0	0	0
Hispanic:	0	0	0	0	0	0	0	0
Total:	2	0	0	0	2	0	0	0
Female-headed Households:	0		0		0			

Income Category:	_			_
	Owner	Renter	Total	Person
Extremely Low	0	0	0	0
Low Mod	2	0	2	0
Moderate	0	0	0	0
Non Low Moderate	0	0	0	0
Total	2	0	2	0
Percent Low/Mod	100.0%		100.0%	

Years	Accomplishment	Narrative								# Benefitting
2010	No closings in FY	2010.								
	229 Lindbergh Av 225 Lindbergh Av	e purchased in FY11 - \$163 e purchased in FY11 - \$163 e purchased in FY11 - \$163	90 FY10 grant 90 (\$5170 FY10	grant, \$11,220	FY11 gra	nt)		_	_	
2011		A,B,C of Bik 11 & Lots A&B, 110 (\$30,000), and FY 2011		y for \$81,950.9	15 to be su	odivided into 5	properties	i. Funding use	ed from F	Y 2009
		16,390 partial FY 2009 fund estimated to be completed t		nd partial FY20	010 (\$8,43	9.05)funding. <i>I</i>	Accomplish	ment will be re	eported u	inder FY
	229 Lindbergh \$1	6,390 FY 2010 funds; in pro	cess, estimated t	o be complete	d in fall 20	12 - Accomplis	hment rep	orted under F	Y 2010;	
	225 Lindberg \$16, FY 2011.	,390 - partial funding from F	Y 2010 (\$5,170.9	5)& partial fun	ding FY 20	11 (\$11,220).	Accompli	shment will be	reported	under
2012	12/19/2012 - 229	place on the properties in 20 Lindbergh - construction cor Lindbergh - construction cor	mpleted, home so							
PGM Year:	2010									
Project:	0001 - Administrat	tion								
IDIS Activity:	327 - Administration	on								
Status: Location:	Completed 4/20/2	012 12:00:00 AM		Objective: Outcome:						
						al Program Ad	ministratio	n (21A)	Natio	nal Objective:
initial Funding Financing	Date:	08/11/2010		PY2010 En		dmin				
Funded Am	nount	108,228.00								
Drawn Thru	u Program Year:	108,228.00								
Drawn In P	rogram Year:	0.00								
Proposed Acc	omplishments									
Actual Accomp	plishments		_							•
Number assiste	ď:		Total	wner Hispanic	Rent Total	er Hispanic	Total	Total Hispanic	Total	Person Hispanic
White:							0	0		
Black/African	American:						0	0		
Asian:							0	0		
American Ind	lan/Alaskan Native:						0	0		
	lan/Other Pacific Isla						0	0		
	lan/Alaskan Native 8	White:					0	0		
Asian White:							0	0		
black/Amcan	American & White:						0	0		

American Indian/Alaskan Native & Black/African American: 0 0 Other multi-racial: 0 0 Asian/Pacific Islander: 0 0 Hispanic: 0 0 Total: 0

Female-headed Households:

Income Category: Owner Renter Total Person Extremely Low 0 Low Mod 0 Moderate 0 Non Low Moderate 0 Total 0 0 0 Percent Low/Mod

Annual Accomplishments

No data returned for this view. This might be because the applied filter excludes all data.

PGM Year: 2010

Project: 0002 - City of Rapid City

IDIS Activity: 328 - City of Rapid City - Neighborhood Rest Loan

Status: Objective: Provide decent affordable housing

300 6th St Rapid City, SD 57701-5034 Location: Outcome: Sustainability

Matrix Code: Rehab; Single-Unit Residential (14A) National Objective: LMH

Description: Initial Funding Date: 08/16/2010

Funding will be used for affordable housing, owner-occupied rehabilitation projects, public facilities andor Financing economic development projects. LoansGrants and program delivery costs. 30,756.28 Funded Amount

30,756.28 Drawn Thru Program Year:

Drawn In Program Year: 22,653.64 Proposed Accomplishments

Housing Units: 2 Actual Accomplishments

Renter Owner Total Person Number assisted: Total Hispanic Total Hispanic Total Hispanic Total Hispanic

White:	2	0	0	0	2	0	0	0
Black/African American:	0	0	0	0	0	0	0	0
Asian:	0	0	0	0	0	0	0	0
American Indian/Alaskan Native:	1	0	0	0	1	0	0	0
Native Hawaiian/Other Pacific Islander:	0	0	0	0	0	0	0	0
American Indian/Alaskan Native & White:	0	0	0	0	0	0	0	0
Asian White:	0	0	0	0	0	0	0	0
Black/African American & White:	0	0	0	0	0	0	0	0
American Indian/Alaskan Native & Black/African American:	0	0	0	0	0	0	0	0
Other multi-racial:	0	0	0	0	0	0	0	0
Asian/Pacific Islander:	0	0	0	0	0	0	0	0
Hispanic:	0	0	0	0	0	0	0	0
Total:	3	0	0	0	3	0	0	0
Female-headed Households:	3		0		3			

Female-headed Households:

Income Category:

income category.	Owner	Renter	Total	Person
Extremely Low	0	0	0	0
Low Mod	3	0	3	0
Moderate	0	0	0	0
Non Low Moderate	0	0	0	0
Total	3	0	3	0
Percent Low/Mod	100.0%		100.0%	

20,929.04

Annual Accomplishments

Drawn In Program Year:

Annual Account	phoninionico								
Years	Accomplishmen	t Narrative			# Benefitting				
2008	NO ACTIVITY - C	OMPLETING DRAWS ON FY 2007	FUNDS AND PROGRAM	INCOME.					
2009 2011	3 households ass	isted with restoration.							
PGM Year:	2010								
Project:	0004 - Rapid City	2004 - Rapid City Community Development Corporation							
DIS Activity:	331 - RCCDC-Do	wn Payment/Closing Cost & Acquisit	lon						
Status: Location:	Open PO Box 817 Rap	old City, SD 57709-0817	Objective: Outcome: Matrix Code:	Provide decent affordable housing Affordability Direct Homeownership Assistance	National Objective: LMH				
nitial Funding Date: 08/11/2010 Financing				Down payment and closing cost assistance for home purchase, property acquisition					
Funded Am Drawn Thru	ount: I Program Year:	69,515.49 69,515.49	renabilitation o	rehabilitation of properties for sale to low income households.					

Proposed Accomplishments

Households (General): 15

Actual Accomplishments	(Owner	Rent	өг		Total	Pr	erson
Number assisted:	Total	Hispanic	Total	Hispanic	Total	Hispanic	Total	Hispanic
White:	5	0	0	0	5	0	0	0
Black/African American:	0	0	0	0	0	0	0	0
Asian:	0	0	0	0	0	0	0	0
American Indian/Alaskan Native:	0	0	0	0	0	0	0	0
Native Hawaiian/Other Pacific Islander:	0	0	0	0	0	0	0	0
American Indian/Alaskan Native & White:	0	0	0	0	0	0	0	0
Asian White:	0	0	0	0	0	0	0	0
Black/African American & White:	0	0	0	0	0	0	0	0
American Indian/Alaskan Native & Black/African American:	0	0	0	0	0	0	0	0
Other multi-racial:	0	0	0	0	0	0	0	0
Asian/Pacific Islander:	0	0	0	0	0	0	0	0
Hispanic:	0	0	0	0	0	0	0	0
Total:	5	0	0	0	5	0	0	0
Female-headed Households:	0		0		0			

Female-headed Households:

Income Category:

	Owner	Renter	Total	Person
Extremely Low	1	0	1	0
Low Mod	1	0	1	0
Moderate	3	0	3	0
Non Low Moderate	0	0	0	0
Total	5	0	5	0
Percent Low/Mod	100.0%		100.0%	

Annual Accomplishments

Years	Accomplishment Narrative	# Benefitting
2010	No activity; funds remaining from 2009 Grant and program income received.	
2011	3/22/11 1 of 3 lots purchased 35 Melano St. a.k.a. Lot 7 Blk 5 Brookfield (Total cost \$74,500- \$33,711.44 for 2 of the lots charged to FY 2009 grant/PI and \$33,471.22 applied to FY 2010 Grant for 1 lot). Draw not submitted by subgrantee until 6/20/11. 5/19/11 - Loan repaid - Program Income received \$27,800. 6/8/11 - Loan repaid - Program Income received \$9,509.33. 03/31/12 - No construction activity on 35 Melano. No buyer identified. Agency working on properties purchased with FY09 grant funding.	

Years	Accomplishment Narrative	# Benefitting
2012	4/18/12 - Loan repaid - program income received \$22,500. 7/18/12 - Down payment & closing cost assistance for 1120 Racine St. \$16,500 (\$6,094.13 from private funds; \$10,405.87 program income. Property sold and closed. 8/24/12 - Down payment & closing cost assistance for 3306 Champion Dr. \$4,670 (program income). Property sold and closed. 8/24/12 - Down payment & closing cost assistance for 1725 Sheridan Lake Rd. \$16,000 (program income). Property sold and closed. 11/16/12 - Down payment & closing cost assistance for 1101 N. 7th St. \$28,800 (\$25,870.96 program income). Property sold and closed. 11/16/12 - Down payment & closing cost assistance for 1101 N. 7th St. \$28,800 (\$25,870.96 program income & \$2,929.04 FY10 grant). Property sold and closed. 11/121/12 - Down payment & closing cost assistance 126 E. Saint Francis St.\$18,000 (FY10 grant) Property sold and closed. 12/31/12 - Grant balance drawn to zero. 11/29/13 - No construction activity on 35 Melano; no buyer identified yet.	

Project: 0004 - Rapid City Community Development Corporation

IDIS Activity: 332 - RCCDC-Program Delivery Costs

Status: Open Objective: Provide decent affordable housing

Location: PO Box 817 Rapid City, SD 57709-0817 Outcome: Affordability

Matrix Code: Direct Homeownership Assistance National Objective: LMH

Down payment and closing cost assistance for home purchase, property acquisition for construction, or rehabilitation of properties for sale to low income households.

Description: (13

Initial Funding Date: 08/11/2010

Financing

 Funded Amount
 484.51

 Drawn Thru Program Year:
 484.51

 Drawn In Program Year:
 484.51

Proposed Accomplishments

Actual Accomplishments

H		Owner		Renter		Total		Person	
Number assisted:	Total	Hispanic	Total	Hispanic	Total	Hispanic	Total	Hispanic	
White:	0	0	0	0	0	0		0	
Black/African American:	0	0	0	0	0	0	0	0	
Asian:	0	0	0	0	0	0	0	0	
American Indian/Alaskan Native:	0	0	0	0	0	0	0	0	
Native Hawaiian/Other Pacific Islander:	0	0	0	0	0	0	0	0	
American Indian/Alaskan Native & White:	0	0	0	0	0	0	0	0	
Asian White:	0	0	0	0	0	0	0	0	
Black/African American & White:	0	0	0	0	0	0	0	0	
American Indian/Alaskan Native & Black/African American:	0	0	0	0	0	0	0	0	
Other multi-racial:	0	0	0	0	0	0	0	0	
Asian/Pacific Islander:	0	0	0	0	0	0	0	0	
Hispanic:	0	0	0	0	0	0	0	0	
Total:	0	0	0	0	0	0	0	0	
Female-headed Households:	0		0		0				

Income Category:	Owner	Renter	Total	Person
Extremely Low	0	0	0	0
Low Mod	0	0	0	0
Moderate	0	0	0	0
Non Low Moderate	0	0	0	0
Total	0	0	0	0
Percent Low/Mod				

No data returned for this view. This might be because the applied filter excludes all data.

PGM Year: 2010

Project: 0005 - Teton Coalition

IDIS Activity: 333 - TETON-Down Payment/Closing Costs

Status: Completed 4/25/2012 12:00:00 AM

Location: 20 E New York St Rapid City, SD 57701-1566 Outcome: Affordability

Matrix Code: Direct Homeownership Assistance

Objective: Provide decent affordable housing

Description: Initial Funding Date: 08/11/2010

Financing

Down payment and closing cost assistance for home purchases for low income households.

National Objective: LMH

Funded Amount: 49,898.62 Drawn Thru Program Year: 49,898.62 Drawn In Program Year: 0.00

Proposed Accomplishments Households (General): 10

Actual Accomplishments

Mumber sectors:	Owner		Renter		Total		Person	
Number assisted:	Total	Hispanic	Total	Hispanic	Total	Hispanic	Total	Hispanic
White:	4	0	0	0	4	0	0	0
Black/African American:	0	0	0	0	0	0	0	0
Asian:	0	0	0	0	0	0	0	0
American Indian/Alaskan Native:	1	0	0	0	1	0	0	0
Native Hawaiian/Other Pacific Islander:	0	0	0	0	0	0	0	0
American Indian/Alaskan Native & White:	0	0	0	0	0	0	0	0
Asian White:	0	0	0	0	0	0	0	0

Black/African American & White:	0	0	0	0	0	0	0	0
American Indian/Alaskan Native & Black/African American:	0	0	0	0	0	0	0	0
Other multi-racial:	0	0	0	0	0	0	0	0
Asian/Pacific Islander:	0	0	0	0	0	0	0	0
Hispanic:	0	0	0	0	0	0	0	0
Total:	5	0	0	0	5	0	0	0

0

0

0

Female-headed Households:

Income Category: Owner Renter Total Person Extremely Low 0 1 1 0 Low Mod 4 0 4 0 Moderate 0 0 0 0 Non Low Moderate 0 0 0 0 5 5 Total 0 0

100.0%

100.0%

Percent Low/Mod Annual Accomplishments

Accomplishment Narrative Years # Benefitting 2010 DP/CC assistance 712 Sitting Bull - 3/3/2011 - \$5000 Total DP/CC assistance in FY2010 - \$5000 Total assisted - 1 FY10 2011 DP/CC assistance 16 Melano - 4/15/2011 \$1811.66 FY10 grant 18 Meland - 47:22/11 1800 FY10 grant 3334 Kyle - 6/32/2011 \$2500 FY10 grant 1520 5th - 6/30/2011 \$2500 FY10 grant 101 Cobalt - 7/25/2011 \$1756.82 FY10 grant 101 Cobalt - 7/25/2011 \$1756.82 FY10 grant 814 Wood - 10/26/2011 Total cost \$30000 (Partial funding from FY10 grant (\$8330.14) /FY11 grant (\$21669.86)- accomplishment for this property reported in FY2011 grant. Total DP/CC assistance provided in FY2011 = \$49,898.62. Total assisted = 4 FY10 grant.

Description:

Total program delivery costs paid - \$101.38

PGM Year:

Project: 0006 - Canyon Lake Senior Center

IDIS Activity: 335 - CANYON LAKE SENIOR-Replace Windows

Status: Completed 12/10/2012 12:00:00 AM Objective: Create suitable living environments Location: 2900 Canyon Lake Dr Rapid City, SD 57702-8113 Outcome: Availability/accessibility

Matrix Code: Senior Centers (03A) National Objective: LMC

Initial Funding Date: Funded Amount

Financing

08/11/2010 18.000.00

Funds will be used to replace deteriorating wooden framed windows in the main room and annex with

more energy efficient double pane windows.

Drawn Thru Program Year: 18,000.00 Drawn In Program Year: 0.00

Proposed Accomplishments

Public Facilities: 1 Actual Accomplishments

Number assisted:	Owner		Rent	Renter		Total		Person	
Number assisted.	Total	Hispanic	Total	Hispanic	Total	Hispanic	Total	Hispanic	
White:	0	0	0	0	0	0	6,878	0	
Black/African American:	0	0	0	0	0	0	12	0	
Asian:	0	0	0	0	0	0	21	0	
American Indian/Alaskan Native:	0	0	0	0	0	0	56	0	
Native Hawaiian/Other Pacific Islander:	0	0	0	0	0	0	0	0	
American Indian/Alaskan Native & White:	0	0	0	0	0	0	0	0	
Asian White:	0	0	0	0	0	0	9	0	
Black/African American & White:	0	0	0	0	0	0	0	0	
American Indian/Alaskan Native & Black/African American:	0	0	0	0	0	0	0	0	
Other multi-racial:	0	0	0	0	0	0	0	0	
Asian/Pacific Islander:	0	0	0	0	0	0	0	0	
Hispanic:	0	0	0	0	0	0	0	0	
Total:	0	0	0	0	0	0	6,976	0	
Female-headed Households:	0		0		0				

Female-headed Households:

Income Category:	Owner	Renter	Total	Person
Extremely Low	0	0	0	1,483
Low Mod	0	0	0	998
Moderate	0	0	0	1,762
Non Low Moderate	0	0	0	2,733
Total	0	0	0	6,976
Percent Low/Mod				60.8%

Annual Accomplishments

Accomplishment Narrative # Benefitting 2010 Project completed November 11, 2010.

November 2010: 1364. December 2010: 1382, YTD 2746. January 2011: 1396, YTD 4142. February 2011: 1407, YTD 5549 March 2011: 1427, YTD 6976

Project was completed in November of 2010 and beneficiaries reported through the end of the program year, March 2011. Due to an oversight on the part of staff, the activity was not closed in IDIS until 12/10/2012.

Project: 0009 - RC First United Methodist Church IDIS Activity: 339 - RC FIRST UNITED-Rennovation

Status: Completed 4/30/2012 12:00:00 AM

Location: 615 Kansas City St Rapid City, SD 57701-3640 Objective: Create suitable living environments Outcome: Availability/accessibility

Matrix Code: Homeless Facilities (not operating

costs) (D3C)

Description:

Rennovate offices to 2 activity rooms to be used for Homeless Outreach and assistance program and

National Objective: LMC

after school youth programs.

Initial Funding Date: 11/18/2010

Financing

Funded Amount 50,000.00 Drawn Thru Program Year: 50,000.00 Drawn In Program Year: 0.00

Proposed Accomplishments Public Facilities: 1,391 Actual Accomplishments

Number assisted:	Owner		Rent	Renter		Total		Person	
Number assisted.	Total	Hispanic	Total	Hispanic	Total	Hispanic	Total	Hispanic	
White:	0	0	0	0	0	0	473	0	
Black/African American:	0	0	0	0	0	0	40	0	
Asian:	0	0	0	0	0	0	49	0	
American Indian/Alaskan Native:	0	0	0	0	0	0	1,888	0	
Native Hawaiian/Other Pacific Islander:	0	0	0	0	0	0	0	0	
American Indian/Alaskan Native & White:	0	0	0	0	0	0	61	0	
Asian White:	0	0	0	0	0	0	0	0	
Black/African American & White:	0	0	0	0	0	0	0	0	
American Indian/Alaskan Native & Black/African American:	0	0	0	0	0	0	0	0	
Other multi-radial:	0	0	0	0	0	0	0	0	
Asian/Pacific Islander:	0	0	0	0	0	0	0	0	
Hispanic:	0	0	0	0	0	0	0	0	
Total:	0	0	0	0	0	0	2,511	0	
Female-headed Households:	0		0		0				

Income Category:

income category.	Owner	Renter	Total	Person
Extremely Low	0	0	0	2,259
Low Mod	0	0	0	252
Moderate	0	0	0	0
Non Low Moderate	0	0	0	0
Total	0	0	0	2,511
Percent Low/Mod				100.0%

ears/	Accomplishmen	t Narrative									# Benefitting
1010	project coordinate October 2010: ad decision on bids, conflict of interest February 2011: R	ead based paint inspection com or, August 2010: wrote specifica- ivertised for bids, produced spe- informed bidders of decision, a i statement, letter sent to city re- tecelved approval from HUD to illion work, installation of new w	ation book. Ser cification book warded contra questing supp proceed with o	otember 2010: e s and plans for o ct (pending conf ort for walver of chosen contracto	dited special construction of interest of	ecification boo tion industry o erest walver). of interest. Jan actor notified, o	k, printed/a enter. Nove December nuary 2011: contractor t	pproved remo ember 2010: b 2010: publish documents w began work. M	idel drawin id opening ed potentia ith City att	gs. al orney.	
011	complete: August 2010 - Re Sept 2010 - Gettil Oct 2010 - Advent Nov 2010 - Bild op Dec 2010 - Pull Jan 2011 - Addith Feb 2011 - Recel Mar 2011 - Pull Mar 2011 - Full Beneficiaries of p Homeless: 06/11- Youth Center ope All projects were shortage. All projects were	-216; 07/11-186; 08/11-247; 09: ened in September: 09/11-80; 10 reported and file ready to close reported and file ready to close	piete. js. 10% complie. contingent on t and submitte tity attorney for f interest walv on of new winc alled. Constru- ning held on N //11-206; 10/11 //11-60; 11//1 out by 03/31/1	ete. conflict of Intered letter to City reconflict of Intere er; contract exections, celling, light citing project con day 27th. Total re-292; 11/11-197-40; 12/11-18; 0	st walve questing st walve cuted with hting, su pleted. enovatio ; 12/11- 1/12-22; eports w	r. 15% compli- g consideration r. 15% comple- to comple- to comple- n complete an 179; 01/12-206 02/12-17; 03/ as not accomp	ete. n. 15% con tete. work begun and texturer te. nd opened f 5; 02/12-32 112-21 plished unti	nplete. . 20% comple d, painted. 50 for business. 1; 03/12-203 I Jan 2013 du	te. % complet e to staffin	e. 9	
GM Year:	shortage. File clo 2010	sed.									
roject:	0010 - Wellspring	. Inc.									
IS Activity:		NG-provide two activity rooms									
io Activity.	340 - WEEESPIKII	iva-provide two activity rooms									
tatus: ocation:	Open 3402 Cottonwood 3429	1 St PO BOX 1087 Rapid City,	SD 57702-	Objective: Outcome: Matrix Code:	Availa Abuse	e sultable living bility/accessib d and Neglect les (03Q)	lity		Nation	al Objective:	LMC
itial Funding	Date:	08/11/2010		Description:	raulii	es (U)Q)					
Funded Am	ount	26,800.00									
Drawn Thru	Program Year:	26,800.00									
Drawn In P	rogram Year:	4,855.00									
oposed Acco	mplishments										
Public Facil	Itles: 1										
tual Accomp	lishments										
Imber assiste	Í			wner	Rent			Total		erson	
			Total	Hispanic	Total	Hispanic	Total	Hispanic	Total	Hispanic	
White:			0	0	0	0	0	0	74	0	
Black/African	American:		0	0	0	0	0	0	3	0	

Asian:	0	0	0	0	0	0	0	0
American Indian/Alaskan Native:	0	0	0	0	0	0	35	0
Native Hawaiian/Other Pacific Islander:	0	0	0	0	0	0	0	0
American Indian/Alaskan Native & White:	0	0	0	0	0	0	0	0
Asian White:	0	0	0	0	0	0	0	0
Black/African American & White:	0	0	0	0	0	0	3	0
American Indian/Alaskan Native & Black/African American:	0	0	0	0	0	0	0	0
Other multi-racial:	0	0	0	0	0	0	0	0
Asian/Pacific Islander:	0	0	0	0	0	0	0	0
Hispanic:	0	0	0	0	0	0	0	0
Total:	0	0	0	0	0	0	115	0
	_		_		_			

Female-headed Households:

Income Category:				
	Owner	Renter	Total	Person
Extremely Low	0	0	0	30
Low Mod	0	0	0	54
Moderate	0	0	0	30
Non Low Moderate	0	0	0	1
Total	0	0	0	115
Percent Low/Mod				99.1%

Annual Accomplishments

Years	Accomplishment Narrative	# Benefitting
2010	August 2010 - 10% completed. Received bids. November 2010 - waiting on lead paint test results. December 2010 - received bids. Lead based paint test scheduled for 1/6/11. March 2011 - RCS Construction started construction of wails. Project completed.	
2011	June 2011 Lead based paint testing accomplished. July 2011 Construction on walls for 2 rooms begun and completed. August 2011 Electrical work completed.	
	Addition of wall to create two activity rooms increased capacity from 37 youth to 60 youth.	
2012	Jan 2012 - Project came in underbudget and amendment request received to utilize remaining funds (\$4,850)to replace old windows with new energy efficient windows. Feb 2012 city Council approval of amendment received. March 2012 new contract executed and bid requests sent out. March 23, 2012 contract awarded. Work to be completed by April 30, 2012. April 2012 contractors securing CCR #s; May project completed. Received & Reviewing payrolis. Involce not yet received. June 2012 Project is 100% complete for both room additions and window replacements. Final draw documentation processed 7/16/12. Project under budget by \$155.00.	
	Balance remaining of \$159 recovered for reallocation.	

Project: 0011 - Western SD Community Action IDIS Activity: 341 - WSDCA-Install a sprinkler system

Status: Completed 4/25/2012 12:00:00 AM

Location: 1844 Lombardy Dr Rapid City, SD 57703-4130 Objective: Create suitable living environments

Outcome: Sustainability

Matrix Code: Public Facilities and Improvement (General) (03) National Objective: LMC

Description:

Initial Funding Date: 08/16/2010 Project will install sprinkler system in building for safety.

Financing

71,834.92 Funded Amount Drawn Thru Program Year: 71,834.92 Drawn In Program Year: 0.00

Proposed Accomplishments Public Facilities: 1

Actual Accomplishments

Marshar analysis d	Owner		Renter		Total		Person	
Number assisted:	Total	Hispanic	Total	Hispanic	Total	Hispanic	Total	Hispanic
White:	0	0	0	0	0	0	3,263	0
Black/African American:	0	0	0	0	0	0	70	0
Asian:	0	0	0	0	0	0	29	0
American Indian/Alaskan Native:	0	0	0	0	0	0	3,246	0
Native Hawalian/Other Pacific Islander:	0	0	0	0	0	0	0	0
American Indian/Alaskan Native & White:	0	0	0	0	0	0	0	0
Asian White:	0	0	0	0	0	0	0	0
Black/African American & White:	0	0	0	0	0	0	0	0
American Indian/Alaskan Native & Black/African American:	0	0	0	0	0	0	0	0
Other multi-radial:	0	0	0	0	0	0	311	0
Asian/Pacific Islander:	0	0	0	0	0	0	0	0
Hispanic:	0	0	0	0	0	0	0	0
Total:	0	0	0	0	0	0	6,919	0

Female-headed Households:

Income Category:

income Category.	Owner	Renter	Total	Person
Extremely Low	0	0	0	6,849
Low Mod	0	0	0	70
Moderate	0	0	0	0
Non Low Moderate	0	0	0	0
Total	0	0	0	6,919
Percent Low/Mod				100.0%

Accomplishment Narrative # Benefitting 2010

August 2010 - signed City of Rapid City Indenture of Restrictive Covenants and Subrecipiant contract. November 2010 - advertisements for bids in local paper. Ad dates 11/27, 12/1, 4, & 8.

December 2010 - Advertisement for bids Dec. 1, 4, 8. Bid opening date 12/10 at 4:30 PM. Contract signed with Midwestern mechanical

12/20/10. Midwestern Mechanical measurements and engineering specs being drawn up. Architect working on design.

January 2011 - change request with Midwestern Mechanical. System design change for one room. Credit of \$1,350, bids let out for change in one room to add insultation to a floor/mesnine area. 3 bids received. Accepted bid from Rushmore insultation on the 24th. Davis Bacon meeting

February 2011 - Materials arrived. Midwestern Mechanical crews installing system. Rushmore Companies insulated flooring Feb. 11, 14, 15.

Finsiehd on the 17th. Signed contract with ADT Security on the 17th. March 2011 - Midwestern Mechanical working on Installation.

April 2011 - Midwestern working on installation of piping. ADT security started on wiring for monitor system on 4/11/2011. 2011

Project for Installation of fire sprinkler system began in April 2011, 100% complete in August 2011.

PGM Year:

Project: 0015 - CLUB FOR BOYS

IDIS Activity: 345 - RC Club for Boys-MIDNIGHT MADNESS PROGRAM

Status: Canceled 4/20/2012 12:00:00 AM

Objective: Create suitable living environments Location: 319 N 3rd St PO BOX 907 Rapid City, SD 57701-1165

Outcome: Availability/accessibility

Matrix Code: Youth Services (05D) National Objective: LMC

Funding would be used for Midnight Madness program, an evening activities program for at risk youth to keep them off of the streets and involved in safe, supervised activities such as basketball, movies, games,

Description:

Initial Funding Date: 08/11/2010 Financing

0.00 Funded Amount Drawn Thru Program Year: 0.00 Drawn In Program Year:

Proposed Accomplishments People (General): 200

Actual Accomplianmenta		_					_	
Number assisted:	(Owner	Rent	er		Total	Pe	erson
Number assisted.	Total	Hispanic	Total	Hispanic	Total	Hispanic	Total	Hispanic
White:	0	0	0	0	0	0	107	7
Black/African American:	0	0	0	0	0	0	6	0
Asian:	0	0	0	0	0	0	7	0
American Indian/Alaskan Native:	0	0	0	0	0	0	113	6
Native Hawaiian/Other Pacific Islander:	0	0	0	0	0	0	0	0
American Indian/Alaskan Native & White:	0	0	0	0	0	0	0	0
Asian White:	0	0	0	0	0	0	0	0
Black/African American & White:	0	0	0	0	0	0	0	0
American Indian/Alaskan Native & Black/African American:	0	0	0	0	0	0	2	0
Other multi-radal:	0	0	0	0	0	0	26	0
Asian/Pacific Islander:	0	0	0	0	0	0	0	0
Hispanic:	0	0	0	0	0	0		0

Total:				0	0	0	0	0	0	261	13
Female-headed Househ	olds:			0		0		0			
Income Category:	Owner	Renter	Total	Person							
Extremely Low	0	0	0	134							
Low Mod	0	0	0	34							
Moderate	0	0	0	76							
Non Low Moderate	0	0	0	17							
Total	0	0	0	261							
Percent Low/Mod				93.5%							

Years	Accomplishment Narrative	# Benefitting
2010	April 2010 monthly 41, YTD 41. May monthly 29, YTD 70. June monthly 26, YTD 96. July monthly 32, YTD 128. August monthly 28. YTD, 156. September 32, YTD 188. October 32, YTD 220. November 41, YTD 261.	
2011	An audit showed that proper documentation for meeting the low-to-moderate income benefit was not being kept. Club for boys determined that they did not have enough staffirunding to collect the necessary data. Club for Boys repaid funding aiready drawn (\$699.81) and the City recaptured remaining unspent funds for reallocation to other activities.	
PGM Year:	2010	
Project:	0018 - PENNINGTON COUNTY HEALTH & HUMAN SERVICES	
IDIS Activity:	348 - PCHH-COUNSELING FOR MEDICATIONS	

Status: Completed 4/20/2012 12:00:00 AM Objective: Create suitable living environments

Location: 725 N Lacrosse St STE 200 Rapid City, SD 57701-1491 Outcome: Affordability

Matrix Code: Subsistence Payment (05Q) National Objective: LMC

Description: Initial Funding Date: 08/11/2010

Financing

0.00

Funding will be used for counseling and purchase of medications for gap period between exiting jailprison and being connected to local services.

Funding will also be used for rent assistance andor utility assistance to help people acquire housing.

Funded Amount 9,000.00 Drawn Thru Program Year: 9,000.00

Drawn In Program Year: Proposed Accomplishments People (General): 11

Actual Accomplishments

Attended and the state of	Owner		Renter		Total		Person	
Number assisted:	Total	Hispanic	Total	Hispanic	Total	Hispanic	Total	Hispanic
White:	0	0	0	0	0	0	8	0
Black/African American:	0	0	0	0	0	0	0	0
Asian:	0	0	0	0	0	0	0	0
American Indian/Alaskan Native:	0	0	0	0	0	0	6	0
Native Hawaiian/Other Pacific Islander:	0	0	0	0	0	0	2	0
American Indian/Alaskan Native & White:	0	0	0	0	0	0	1	0

Asian White:	0	0	0	0	0	0	0	0
Black/African American & White:	0	0	0	0	0	0	0	0
American Indian/Alaskan Native & Black/African American:	0	0	0	0	0	0	0	0
Other multi-radal:	0	0	0	0	0	0	0	0
Asian/Pacific Islander:	0	0	0	0	0	0	0	0
Hispanic:	0	0	0	0	0	0	0	0
Total:	0	0	0	0	0	0	17	0

Female-headed Households:

Income Category:

mount category.	Owner	Renter	Total	Person
Extremely Low	0	0	0	17
Low Mod	0	0	0	0
Moderate	0	0	0	0
Non Low Moderate	0	0	0	0
Total	0	0	0	17
Percent Low/Mod				100.0%

Annual Accomplishments

 Years
 Accomplishment Narrative
 # Benefitting

 2010
 No activity until October 2010. October reporting 1, YTD 1.March 31, 2011 - 5 people helped. Total helped in FY 2010 = 6.

 2011
 Number assisted in 2011 = 11 people Total Assistance provided by category in FY 2010 & 2011 = nine (9) persons with health care services and eight (8) with delinquent rent assistance.

0

0

PGM Year: 2010

Project: 0019 - CITY RC - SF YOUTH ENGAGEMENT

IDIS Activity: 349 - SFTF-TRAVEL COSTS FOR YOUTH TO ATTEND CONFERENCE

Status: Canceled 4/20/2012 12:00:00 AM Objective: Create suitable living environments

Location: 300 6th St. Rapid City, SD 57701-5034 Outcome: Availability/accessibility

Matrix Code: Youth Services (05D) National Objective: LMC

Initial Funding Date: 08/16/2010 Descripti

Financing

Funding will be used to provide training and travel expenses for participation in a National League of
Cities Conference for Youth Council engagement.

Funded Amount: 0.00

Drawn Thru Program Year: 0.00 Drawn In Program Year: 0.00

Proposed Accomplishments People (General): 12 Actual Accomplishments

Number assisted: Owner Renter Total Person
Total Hispanic Total Hispanic Total Hispanic Total Hispanic

White:	0	0	0	0	0	0		0
Black/African American:	0	0	0	0	0	0	0	0
Asian:	0	0	0	0	0	0	0	0
American Indian/Alaskan Native:	0	0	0	0	0	0	0	0
Native Hawaiian/Other Pacific Islander:	0	0	0	0	0	0	0	0
American Indian/Alaskan Native & White:	0	0	0	0	0	0	0	0
Asian White:	0	0	0	0	0	0	0	0
Black/African American & White:	0	0	0	0	0	0	0	0
American Indian/Alaskan Native & Black/African American:	0	0	0	0	0	0	0	0
Other multi-radial:	0	0	0	0	0	0	0	0
Asian/Pacific Islander:	0	0	0	0	0	0	0	0
Hispanic:	0	0	0	0	0	0	0	0
Total:	0	0	0	0	0	0	0	0
Female-headed Households:	0		0		0			

Income Category:

moonie category.	Owner	Renter	Total	Person
Extremely Low	0	0	0	0
Low Mod	0	0	0	0
Moderate	0	0	0	0
Non Low Moderate	0	0	0	0
Total	0	0	0	0

Percent Low/Mod

Annual Accomplishments

Years	Accomplishment Narrative	# Benefitting
2011	Project has not been able to recruit youth as quickly as anticipated and have not met the low-to-moderate income clientele percentage so funding is being recovered for reallocation to another project.	
PGM Year:	2010	
Project:	0008 - Corner Stone Rescue Mission	
IDIS Activity:	355 - Emergency Housing Assistance	

Status: Completed 4/20/2012 12:00:00 AM 30 Main St Rapid City, SD 57701-2832 Location:

Objective: Provide decent affordable housing Outcome: Availability/accessibility

Matrix Code: Subsistence Payment (05Q) National Objective: LMC

Initial Funding Date: 04/22/2011 Financing

Description:

Funded Amount 4,233.58 Drawn Thru Program Year: 4,233.58 Drawn In Program Year: 0.00

Comeratione Rescue Mission will provide temporary emergency housing assistance to homeless families when the Mission is full and has no appropriate housing for women, children, or handicapped people.

Proposed Accomplishments

People (General): 50

reopie (General) . 30								
Actual Accomplishments								
Number assisted:	(Owner	Rent	er		Total	Pr	erson
Number assisted.	Total	Hispanic	Total	Hispanic	Total	Hispanic	Total	Hispanic
White:	0	0	0	0	0	0	11	2
Black/African American:	0	0	0	0	0	0	0	0
Asian:	0	0	0	0	0	0	0	0
American Indian/Alaskan Native:	0	0	0	0	0	0	0	0
Native Hawalian/Other Pacific Islander:	0	0	0	0	0	0	7	0
American Indian/Alaskan Native & White:	0	0	0	0	0	0	3	0
Asian White:	0	0	0	0	0	0	0	0
Black/African American & White:	0	0	0	0	0	0	0	0
American Indian/Alaskan Native & Black/African American:	0	0	0	0	0	0	0	0
Other multi-radal:	0	0	0	0	0	0	0	0
Asian/Pacific Islander:	0	0	0	0	0	0	0	0
Hispanic:	0	0	0	0	0	0	0	0
Total:	0	0	0	0	0	0	21	2
Female-headed Households:	0		0		0			

Income Category:

moonic category.	Owner	Renter	Total	Person
Extremely Low	0	0	0	18
Low Mod	0	0	0	3
Moderate	0	0	0	0
Non Low Moderate	0	0	0	0
Total	0	0	0	21
Percent Low/Mod				100.0%

Annual Accomplishments

Years	Accomplishment Narrative			# Benefitting
2010	March 2011: 6 households.			
2011	Provided emergency housing assistance for 15 households.			
PGM Year:	2011			
Project:	0001 - Administration			
IDIS Activity:	356 - CDBG Program Administration and Planning			
Status: Location:	Open	Objective: Outcome: Matrix Code:	General Program Administration (21A)	National Objective:

Initial Funding Date: 09/30/2011 Description:

Financing Oversight of the CDBG Program Administration and Planning

Funded Amount: 90,807.59 Drawn Thru Program Year: 90,807.59 Drawn In Program Year: 69,569.86

Proposed Accomplishments

4c	ual	Acco	mplia	hments

Number assisted:	Owner		Renter		Total		Person	
Number assisted:	Total	Hispanic	Total	Hispanic	Total	Hispanic	Total	Hispanic
White:					0	0		
Black/African American:					0	0		
Asian:					0	0		
American Indian/Alaskan Native:					0	0		
Native Hawaiian/Other Pacific Islander:					0	0		
American Indian/Alaskan Native & White:					0	0		
Asian White:					0	0		
Black/African American & White:					0	0		
American Indian/Alaskan Native & Black/African American:					0	0		
Other multi-racial:					0	0		
Asian/Pacific Islander:					0	0		
Hispanic:					0	0		
Total:	0	0	0	0	0	0	0	0
Female-headed Households:					0			

Female-headed Households:

Income Category:				
	Owner	Renter	Total	Person
Extremely Low			0	
Low Mod			0	
Moderate			0	
Non Low Moderate			0	
Total	0	0	0	0
Percent Low/Mod				

Annual Accomplishments

No data returned for this view. This might be because the applied filter excludes all data.

Project: 0002 - Black Hills Area Habitat for Humanity

IDIS Activity: 357 - BH Habitat - Acquisition , Infrastructure, or rehab costs single family housing

Status:

611 Herman St Rapid City, SD 57701-1513 Location:

Objective: Provide decent affordable housing

Outcome: Affordability

Matrix Code: Acquisition of Real Property (01) National Objective: LMC

Description:

Funding will be used to acquire land for new construction, infrastructure costs, or acquisition of existing homes for rehab and sale to low-to-moderate income households.

Initial Funding Date: 09/30/2011 Financing

Funded Amount: 44,000.00 Drawn Thru Program Year: 44,000.00 Drawn In Program Year: 0.00

Proposed Accomplishments

People (General): 3 Actual Accomplishments

Actual Accomplishments	(Owner Renter		er	Total		Person	
Number assisted:	Total	Hispanic	Total	Hispanic	Total	Hispanic	Total	Hispanic
White:	0	0	0	0	0	0		0
Black/African American:	0	0	0	0	0	0	0	0
Asian:	0	0	0	0	0	0	0	0
American Indian/Alaskan Native:	0	0	0	0	0	0	0	0
Native Hawaiian/Other Pacific Islander:	0	0	0	0	0	0	0	0
American Indian/Alaskan Native & White:	0	0	0	0	0	0	0	0
Asian White:	0	0	0	0	0	0	0	0
Black/African American & White:	0	0	0	0	0	0	0	0
American Indian/Alaskan Native & Black/African American:	0	0	0	0	0	0	0	0
Other multi-racial:	0	0	0	0	0	0	0	0
Asian/Pacific Islander:	0	0	0	0	0	0	0	0
Hispanic:	0	0	0	0	0	0	0	0
Total:	0	0	0	0	0	0	0	0
Female-headed Households:	0		0		0			

Female-headed Households:

Income Category:

	Owner	Renter	Total	Person
Extremely Low	0	0	0	0
Low Mod	0	0	0	0
Moderate	0	0	0	0
Non Low Moderate	0	0	0	0
Total	0	0	0	0

Percent Low/Mod

Accomplishment Narrative # Benefitting Years

10/13/11 - 225 Lindbergh property purchase; \$5170.95 (ACT 326) and \$11,219.05 (ACT 357), reported in ACT 357. 10/13/11 - 328 Patton St property purchase.

10/13/11 - 230 Patton St property purchase.

PGM Year:

Project: 0003 - Dakota Land Trust

IDIS Activity: 359 - Dakota Land Trust - Property acquisition

Status: Open

795 Main St Deadwood, SD 57732-1015 Location:

Objective: Provide decent affordable housing

Outcome: Affordability

Matrix Code: Acquisition of Real Property (01) National Objective: LMH

Description:

Acquisition of property for construction or rehab of housing to be placed in the Dakota Land Trust to ensure long term affordability for low-to-moderate income households.

initial Funding Date: 09/30/2011

Financing

50.000.00 Funded Amount Drawn Thru Program Year: 50,000.00 Drawn In Program Year: 50,000.00

Proposed Accomplishments

Housing Units: 2 Actual Accomplishments

Number assisted:	(Owner		Renter		Total		Person	
	Total	Hispanic	Total	Hispanic	Total	Hispanic	Total	Hispanic	
White:	0	0	0	0	0	0		0	
Black/African American:	0	0	0	0	0	0	0	0	
			_	_	_			_	

Aslan: American Indian/Alaskan Native: Native Hawaiian/Other Pacific Islander: American Indian/Alaskan Native & White: О Asian White: Black/African American & White: American Indian/Alaskan Native & Black/African American: О О О Other multi-radal: Asian/Pacific Islander: Hispanic: Total:

Female-headed Households:

Income Category: Owner Renter Total Person Extremely Low Low Mod

Moderate	0	0	0	0
Non Low Moderate	0	0	0	0
Total	0	0	0	0

Percent Low/Mod

Annual Accomplishments

Years Accomplishment Narrative #Benefitting
2011 Currently in negotations to purchase 2 lots: one lot in Rapid City using FY2011 CDBG funds. A second lot will be purchased using remaining
FY2011 CDBG allocation in conjunction with FY2012 CDBG award.
2012 10/01/12 Draw request received for lot purchased 07/10/2012: 911 Haakon St., a.k.a. Lot 5 in Bik 3 Homestead Sub. Lot will be placed in the
Land Trust.
10/29/12 Lot purchased - 907 Haakon St. a.k.a. Lot 6, Bik 3, Homestead Sub.; no buyer at this time. Lot will be placed in the Land Trust.
10/31/12 Have pre-qualified buyer for 911 Haakon St. - no estimated closing date yet.
01/31/13 911 Haakon St. - Construction underway with estimated closing Une, 2013. 907 Haakon still working with potential buyers.

PGM Year: 2011

Initial Funding Date:

Project: 0004 - Lutheran Social Services - Stepping Stones

IDIS Activity: 360 - Rehab to change out windows

Status: Completed 4/25/2012 12:00:00 AM

Location: 120 Philadelphia St Rapid City, SD 57701-1825

09/30/2011

Rapid City, SD 57701-1825 Outcome: Sustainability

Objective: Create suitable living environments
Outcome: Sustainability
Matrix Code: Rehab; Mutti-Unit Residential (14B)

National Objective: LMH

Funding will be used to replace the existing windows with new energy efficient windows in all eight of the apartments.

Description:

Financing Funded Amount: 23,624.00

Drawn Thru Program Year: 23,624.00 Drawn In Program Year: 0.00

Proposed Accomplishments

Housing Units: 8
Actual Accomplishments

Actual Accomplishments								
Number assisted:	Owner		Renter		Total		Person	
Number assisted.	Total	Hispanic	Total	Hispanic	Total	Hispanic	Total	Hispanic
White:	0	0	3	0	3	0	0	0
Black/African American:	0	0	0	0	0	0	0	0
Asian:	0	0	0	0	0	0	0	0
American Indian/Alaskan Native:	0	0	2	2	2	2	0	0
Native Hawaiian/Other Pacific Islander:	0	0	0	0	0	0	0	0
American Indian/Alaskan Native & White:	0	0	0	0	0	0	0	0
Asian White:	0	0	0	0	0	0	0	0
Black/African American & White:	0	0	1	0	1	0	0	0
American Indian/Alaskan Native & Black/Affican American:	0	0	0	0	0	0	0	0
Other multi-racial:	0	0	2	0	2	0	0	0
Asian/Pacific Islander:	0	0	0	0	0	0	0	0

Hispanic:	0	0	0	0	0	0	0	0
Total:	0	0	8	2	8	2	0	0
	_		_		_			

Female-headed Households:

Income Category:

	Owner	Renter	Total	Person
Extremely Low	0	8	8	0
Low Mod	0	0	0	0
Moderate	0	0	0	0
Non Low Moderate	0	0	0	0
Total	0	8	8	0
Percent Low/Mod		100.0%	100.0%	

Annual Accomplishments

Years Accomplishment Narrative #Benefitting

2011 Project completed in December 2011.

PGM Year: 2011

Project: 0005 - Teton Coalition

IDIS Activity: 361 - Teton - Down Payment and Closing Cost Assistance

09/30/2011

Status: Open

Location: 20 E New York St Rapid City, SD 57701-1566

Objective: Provide decent affordable housing

Outcome: Affordability

Matrix Code: Direct Homeownership Assistance National Objective: LMH

Funding will provide down payment and closing cost assistance to low-to-moderate income households for home purchases.

Description: (13)

Initial Funding Date: Financing

Funded Amount: 50,000.00

Drawn Thru Program Year: 36,981.98 Drawn In Program Year: 15,312.12

Proposed Accomplishments Households (General): 10

Actual Accomplishments

the state of the s	(Owner			Total		Person	
Number assisted:	Total	Hispanic	Total	Hispanic	Total	Hispanic	Total	Hispanic
White:	2	0	0	0	2	0	0	0
Black/African American:	0	0	0	0	0	0	0	0
Asian:	0	0	0	0	0	0	0	0
American Indian/Alaskan Native:	2	0	0	0	2	0	0	0
Native Hawaiian/Other Pacific Islander:	0	0	0	0	0	0	0	0
American Indian/Alaskan Native & White:	0	0	0	0	0	0	0	0
Asian White:	0	0	0	0	0	0	0	0
Black/African American & White:	0	0	0	0	0	0	0	0

American Indi	American Indian/Alaskan Native & Black/African American:					0	0	0	0	0	0	
Other multi-ra	acial:				0	0	0	0	0	0	0	
Asian/Pacific	Islander:			0	0	0	0	0	0	0	0	
Hispanic:				0	0	0	0	0	0	0	0	
Total:				4	0	0	0	4	0	0	0	
Female-head	ed Households:			1		0		1				
Income Categ	gory: Owr	ier Renter	Total	Person								
Extremely Lov		1 0	1	0								
Low Mod		3 0	3	0								
Moderate		0 0	0	0								
Non Low Mod	ierate	0 0	0	0								
Total		4 0	4	0								
Percent Low/I	Mod 100.0	%	100.0%									
Annual Accom	plishments											
Years	Accomplishmen	t Narrative									# E	Benefitting
2011	DP/CC assistanc 814 Wood - 10/26		0 (\$8330.14 F	Y10 grant/\$21669	.86 FY11 grant	- recorded li	n FY11 grant).				
	Total assisted = 1	FY11										
2012	4/19/2012 Closin 10/05/2012 Closi	g 39 Cobalt: Fi ng 809 Degee	unds for down st: Funds for d	wn payment and payment and clos own payment and own payment and	sing cost assista I closing cost as	ance \$618.4 ssistance \$2	8; ,851.64;					
PGM Year:	2011											
Project:	0006 - Western R	tesources for d	fisAbled Indep	endence								
IDIS Activity:	363 - Handicap A	ccessibility Re	hab Projects									
Status:	Completed 5/30/2				Objective:		iltable living e					
Location:	2006 Ash Ave Lo	t 18 Rapid Ci	ty, SD 57703-	41/4	Outcome:							. Mil
					Matrix Code:		ingle-Unit Re	bidential (14A	ı)	National C	ojecuve.	LMIT
Initial Funding	Date:	09/30/2011			Description:							
Financing								wner occupied				lients with ock that is handicap
Funded Am	ount	11,557.92			accessible in			January Company	res and to	moreage are	nousing sic	out that to Hallahap
Drawn Thru	ı Program Year:	11,557.92			•							
Drawn In P	rogram Year:	11,557.92	.92									
Proposed Acco	omplishments											
Housing Un	ilts: 10											
Actual Accomp	olishments					Bontos		Total		Dare		

Owner

Total Hispanic

Number assisted:

Renter

Total

Total Hispanic Total Hispanic Total Hispanic

Person

White:	2	0	1	0	3	0	0	0
Black/African American:	0	0	0	0	0	0	0	0
Asian:	0	0	0	0	0	0	0	0
American Indian/Alaskan Native:	0	0	0	0	0	0	0	0
Native Hawaiian/Other Pacific Islander:	0	0	0	0	0	0	0	0
American Indian/Alaskan Native & White:	0	0	0	0	0	0	0	0
Asian White:	0	0	0	0	0	0	0	0
Black/African American & White:	0	0	0	0	0	0	0	0
American Indian/Alaskan Native & Black/African American:	0	0	0	0	0	0	0	0
Other multi-racial:	0	0	0	0	0	0	0	0
Asian/Pacific Islander.	0	0	0	0	0	0	0	0
Hispanic:	0	0	0	0	0	0	0	0
Total:	2	0	1	0	3	0	0	0
Female-headed Households:	0		0		0			

Income Category:

income category.	Owner	Renter	Total	Person
Extremely Low	1	1	2	0
Low Mod	1	0	1	0
Moderate	0	0	0	0
Non Low Moderate	0	0	0	0
Total	2	1	3	0
Percent Low/Mod	100.0%	100.0%	100.0%	

piianmenta			
Accomplishment Narrative			# Benefitting
Assisted three (3) handicap persons with modifications to their had a bathroom renovation completed.	r home. Two (2) n	nobile homes had free standing ramps built	and one (1) home
2011			
0007 - Community Health Center of the Black Hills			
364 - Community Health - Acquisition of land for construction of	of new community	health center	
Open 800 Mickelson Dr Rapid City, SD 57703-4018	Objective: Outcome: Matrix Code:	Create suitable living environments Availability/accessibility Acquisition of Real Property (01)	National Objective: LMC
	Accomplishment Narrative Assisted three (3) handicap persons with modifications to their had a bathroom renovation completed. Draw submitted after close of FY2011 CDBG year. Will be proproject was 100% complete in FY 2011, but final draw was property of the Black Hills 364 - Community Health Center of the Black Hills 364 - Community Health - Acquisition of land for construction of the Black Hills	Accomplishment Narrative Assisted three (3) handicap persons with modifications to their home. Two (2) in had a bathroom renovation completed. Draw submitted after close of FY2011 CDBG year. Will be processed in May 20 Project was 100% complete in FY 2011, but final draw was processed in May, 2 2011 0007 - Community Health Center of the Black Hills 364 - Community Health - Acquisition of land for construction of new community Open Objective: 800 Mickelson Dr Rapid City, SD 57703-4018 Outcome:	Accomplishment Narrative Assisted three (3) handicap persons with modifications to their home. Two (2) mobile homes had free standing ramps built had a bathroom renovation completed. Draw submitted after close of FY2011 CDBG year. Will be processed in May 2012. Project was 100% complete in FY 2011, but final draw was processed in May, 2012. 2011 0007 - Community Health Center of the Black Hills 364 - Community Health - Acquisition of land for construction of new community health center Open Objective: Create suitable living environments 800 Mickelson Dr Rapid City, SD 57703-4018 Outcome: Availability/accessibility

Initial Funding Date: 09/30/2011

Financing

Funded Amount: 200,000.00 Drawn Thru Program Year: 200,000.00

Description: Funding will be used for land acquisition, construction andor infrastructure costs for building a new community health center to serve low-to-moderate income people in the community.

Drawn In Program Year: 0.00

Proposed Accomplishments

Public Facilities: 1 Actual Accomplishments

Number assisted:		Owner Renter		er		Total	Pe	nosne
Number assisted.	Total	Hispanic	Total	Hispanic	Total	Hispanic	Total	Hispanic
White:	0	0	0	0	0	0		0
Black/African American:	0	0	0	0	0	0	0	0
Asian:	0	0	0	0	0	0	0	0
American Indian/Alaskan Native:	0	0	0	0	0	0	0	0
Native Hawaiian/Other Pacific Islander:	0	0	0	0	0	0	0	0
American Indian/Alaskan Native & White:	0	0	0	0	0	0	0	0
Asian White:	0	0	0	0	0	0	0	0
Black/African American & White:	0	0	0	0	0	0	0	0
American Indian/Alaskan Native & Black/African American:	0	0	0	0	0	0	0	0
Other multi-racial:	0	0	0	0	0	0	0	0
Asian/Pacific Islander:	0	0	0	0	0	0	0	0
Hispanic:	0	0	0	0	0	0	0	0
Total:	0	0	0	0	0	0	0	0
Female-headed Households:	0		0		0			

Income Category:

moonic category.	Owner	Renter	Total	Person
Extremely Low	0	0	0	0
Low Mod	0	0	0	0
Moderate	0	0	0	0
Non Low Moderate	0	0	0	0
Total	0	0	0	0

Percent Low/Mod

Annual Accomplishments

Years	Accomplishment Narrative	# Benefitting
2011		
2013	04/20/2012 CHCBH finalized the acquisition of 4.59 acres at 725 E. Philadelphia St Rapid City, SD on February 27, 2012 for a total of \$531,000. \$200,000 came from CDBG.	

06/03/13 Acquisition of property - 100% complete.

Construction Facility - 10% Construction start will be dependent on finalization of design & funding sources with tentative anticipation of fail 2013 and finished building by end of 2014.

PGM Year:

Project: 0008 - Behavlor Management Systems IDIS Activity: 365 - BMS - Prescription Medication Program

Status: Completed 5/30/2012 12:00:00 AM Location: 111 North St Rapid City, SD 57701-1163 Objective: Create suitable living environments
Outcome: Availability/accessibility

Description:

Matrix Code: Mental Health Services (050) National Objective: LMC

Initial Funding Date: 09/30/2011

Financing Funded Amount: 36,109.08 Behavior Management Systems will use the funds to provide a FTE to apply for grants from the pharmacuetical companies for medications for the homeless and mentally ill who need prescription drugs

Drawn Thru Program Year: 36,109.08

2,251.82

Having access to needed medications stabilizes the people and greatly reduces or eliminates negative setbacks such as reincarcerations, admittance to detox or the hospital, etc.

Drawn In Program Year: Proposed Accomplishments People (General): 12

Actual Accomplishments

Number assisted:		Owner Renter		er		Total	Pe	Person		
Number assisted.	Total	Hispanic	Total	Hispanic	Total	Hispanic	Total	Hispanic		
White:	0	0	0	0	0	0	31	6		
Black/African American:	0	0	0	0	0	0	2	0		
Asian:	0	0	0	0	0	0	0	0		
American Indian/Alaskan Native:	0	0	0	0	0	0	1	0		
Native Hawalian/Other Pacific Islander:	0	0	0	0	0	0	0	0		
American Indian/Alaskan Native & White:	0	0	0	0	0	0	0	0		
Asian White:	0	0	0	0	0	0	0	0		
Black/African American & White:	0	0	0	0	0	0	0	0		
American Indian/Alaskan Native & Black/Affican American:	0	0	0	0	0	0	0	0		
Other multi-racial:	0	0	0	0	0	0	3	0		
Asian/Pacific Islander:	0	0	0	0	0	0	0	0		
Hispanic:	0	0	0	0	0	0	0	0		
Total:	0	0	0	0	0	0	37	6		
Female-headed Households:	0		0		0					

Female-headed Households:

Income Category:

moonie Category.	Owner	Renter	Total	Person
Extremely Low	0	0	0	32
Low Mod	0	0	0	5
Moderate	0	0	0	0
Non Low Moderate	0	0	0	0
Total	0	0	0	37
Percent Low/Mod				100.0%

Annual Accomplishments

Accomplishment Narrative # Benefitting Years

Provided assistance for 417 prescriptions to be filled for 37 low-to-moderate income persons in need of medication. One (1) person suffered negative setbacks while receiving medication. 2011

Benefitting Years Accomplishment Narrative

Description:

Objective: Create suitable living environments

National Objective: LMC

Funding will be used to provide civil legal services for the elderly, victims of domestic violence, homeless and residents that meet the low-to-moderate income guidelines.

Outcome: Availability/accessibility Matrix Code: Legal Services (05C)

2012

05/02/12 - final draw processed and file closed.

Total dollar amount of free prescription medications received for clients in FY2011 =

\$1,024,216.57

PGM Year: 2011

Project: 0009 - Dakota Plains Legal Services

IDIS Activity: 366 - Civil Legal Services

Completed 4/20/2012 12:00:00 AM Status:

Location: 528 Kansas City St Rapid City, SD 57701-5036

Initial Funding Date: 09/30/2011

Financing

Funded Amount 5.000.00 Drawn Thru Program Year: 5.000.00 0.00 Drawn In Program Year:

Proposed Accomplishments

People (General): 75 Actual Accomplishments

Number assisted:		Owner Renter		er		Total	P	Person		
Number assisted:	Total	Hispanic	Total	Hispanic	Total	Hispanic	Total	Hispanic		
White:	0	0	0	0	0	0	77	6		
Black/African American:	0	0	0	0	0	0	3	0		
Asian:	0	0	0	0	0	0	2	0		
American Indian/Alaskan Native:	0	0	0	0	0	0	63	4		
Native Hawaiian/Other Pacific Islander:	0	0	0	0	0	0	0	0		
American Indian/Alaskan Native & White:	0	0	0	0	0	0	0	0		
Asian White:	0	0	0	0	0	0	0	0		
Black/African American & White:	0	0	0	0	0	0	0	0		
American Indian/Alaskan Native & Black/African American:	0	0	0	0	0	0	0	0		
Other multi-racial:	0	0	0	0	0	0	0	0		
Asian/Pacific Islander:	0	0	0	0	0	0	0	0		
Hispanic:	0	0	0	0	0	0	0	0		
Total:	0	0	0	0	0	0	145	10		
Female-headed Households:	0		0		0					

Income Category:

Person Renter Total Owner Extremely Low 0 0 0 73 Low Mod 0 0 0 60 0 0 0 12 Moderate

148

Non Low Moderate 0 0 0 0 Total 0 0 145 Percent Low/Mod 100.0%

Annual Accomplishments

Years Accomplishment Narrative # Benefitting

Funding was used to assist indidivudals with legal services. 145 people were assisted; 47% assisted were minorities; 50% were extremely low income.

PGM Year:

Project: 0010 - HELP! Line Center - 211 IDIS Activity: 367 - 211 HELP! Line referral system

Objective: Create suitable living environments Completed 4/20/2012 12:00:00 AM Status: PO Box 1215 Rapid City, SD 57709-1215 Outcome: Availability/accessibility Location:

Matrix Code: Public Services (General) (05) National Objective: LMC

Description: Initial Funding Date: 09/30/2011

Financing

Funded Amount 5.000.00 Drawn Thru Program Year: 5,000.00

Drawn In Program Year: 0.00

211 HELP! Line Center serves as a centralized data base for local, state, and federal government programs as well as other non-profit and faith based assistance available in the community.

People can call 211 or go online to access information about services and assistance programs available

Funding will provide for staffing for the call center.

Proposed Accomplishments People (General): 2,519

Actual Accomplishments

Mumbas perietasi		Owner	Rent	er		Total	Pi	Person	
Number assisted:	Total	Hispanic	Total	Hispanic	Total	Hispanic	Total	Hispanic	
White:	0	0	0	0	0	0	7,058	41	
Black/African American:	0	0	0	0	0	0	42	0	
Asian:	0	0	0	0	0	0	76	0	
American Indian/Alaskan Native:	0	0	0	0	0	0	671	0	
Native Hawaiian/Other Pacific Islander:	0	0	0	0	0	0	10	0	
American Indian/Alaskan Native & White:	0	0	0	0	0	0	417	0	
Asian White:	0	0	0	0	0	0	41	0	
Black/African American & White:	0	0	0	0	0	0	39	0	
American Indian/Alaskan Native & Black/African American:	0	0	0	0	0	0	12	0	
Other multi-radal:	0	0	0	0	0	0	12	0	
Asian/Pacific Islander:	0	0	0	0	0	0	0	0	
Hispanic:	0	0	0	0	0	0	0	0	
Total:	0	0	0	0	0	0	8,378	41	
Female-headed Households:	0		0		0				

income category:				
	Owner	Renter	Total	Person
Extremely Low	0	0	0	8,378
Low Mod	0	0	0	0
Moderate	0	0	0	0
Non Low Moderate	0	0	0	0
Total	0	0	0	8,378
Percent Low/Mod				100.0%

Annual Accomplishments

Years # Benefitting Accomplishment Narrative

Received a total of 8378 phone calls. 2355 received referals to services, 101 referals for domestic violence, 52 for eldery services, 44 for 2011 disabled services, 144 for homeless services or shelter, 4 for literacy services, 2 for AIDS services, and 2987 other services for low-income

PGM Year: 2011

0011 - Salvation Army Project:

IDIS Activity: 368 - Rent, mortgage and utility bill and deposit assistance

405 N Cherry Ave Rapid City, SD 57701-1600

09/30/2011

Status:

Objective: Provide decent affordable housing

Outcome: Sustainability

Matrix Code: Subsistence Payment (05Q)

Initial Funding Date:

Financing

Location:

8,000.00 Funded Amount 8,000.00 Drawn Thru Program Year:

Drawn In Program Year: 5,101.40 Description:

Funding will provide assistance to the homeless or people in danger of becoming homeless needing money for deposits for rent or utilities or rent, mortgage or utility payments for delinquent accounts to

National Objective: LMC

avoid eviction.

Proposed Accomplishments

People (General): 40 Actual Accomplishments

Number assisted:		Owner		er	Total		Person	
Number assisted.	Total	Hispanic	Total	Hispanic	Total	Hispanic	Total	Hispanic
White:	0	0	0	0	0	0	23	0
Black/African American:	0	0	0	0	0	0	0	0
Asian:	0	0	0	0	0	0	0	0
American Indian/Alaskan Native:	0	0	0	0	0	0	24	0
Native Hawaiian/Other Pacific Islander:	0	0	0	0	0	0	0	0
American Indian/Alaskan Native & White:	0	0	0	0	0	0	0	0
Asian White:	0	0	0	0	0	0	0	0
Black/African American & White:	0	0	0	0	0	0	0	0
American Indian/Alaskan Native & Biack/African American:	0	0	0	0	0	0	0	0
Other multi-racial:	0	0	0	0	0	0	0	0
Asian/Pacific Islander:	0	0	0	0	0	0	0	0

Page: 41 of 76 DROS - RADID CTTV

Hispanic:	0	0	0	0	0	0	0	0
Total:	0	0	0	0	0	0	47	0

Income Category:	Owner	Renter	Total	Person
Extremely Low	0	0	0	26
Low Mod	0	0	0	16
Moderate	0	0	0	5
Non Low Moderate	0	0	0	0
Total	0	0	0	47
Percent Low/Mod				100.0%

Innual Accomplishments

Accomplishment Narrative # Benefitting

011 A total of 47 households were provided assistance. Seven (7) received delinquent rent assistance, 38 received delinquent utility bill assistance, and two (2) received rent deposit assistance.

GM Year:

roject: 0012 - Working Against Violence, Inc. (WAVI) DIS Activity: 369 - Salaries, utilities and/or printing costs

Completed 4/20/2012 12:00:00 AM Objective: Create suitable living environments tatus:

ocation: 527 Quincy St Rapid City, SD 57701-3627 Outcome: Availability/accessibility

Matrix Code: Battered and Abused Spouses (05G) National Objective: LMC

Description:

nitial Funding Date: 09/30/2011 Funding will be used to pay for the salaries of shelter advocates and case managers, utilities andor printing costs for producing their Survivors Handbooks made available to the clients and community. inancing

Funded Amount 5,000.00

5,000.00 Drawn Thru Program Year: Drawn In Program Year: 0.00

Proposed Accomplishments People (General): 125

ictual Accomplishments Owner Renter Total Person lumber assisted: Hispanic Total Hispanic Total Hispanic Total Total White: 0 0 0 0 418 Black/African American: 12 0 0 0 0 0 0 0 Aslan: 0 0 0 0 0 0 9 American Indian/Alaskan Native: 876 23 0 0 0 0 0 0 Native Hawaiian/Other Pacific Islander: 0 0 0 0 0 0 12 0 American Indian/Alaskan Native & White: 0 0 0 0 0 0 0 0 Asian White: 0 0 0

Black/African American & White:	0	0	0	0	0	0	0	0
American Indian/Alaskan Native & Black/African American:	0	0	0	0	0	0	0	0
Other multi-radal:	0	0	0	0	0	0	186	5
Asian/Pacific Islander:	0	0	0	0	0	0	0	0
Hispanic:	0	0	0	0	0	0	0	0
Total:	0	0	0	0	0	0	1,513	37
Female-headed Households:	0		0		0			

Income Category:

Female-headed Households:

	Owner	Renter	Total	Person
Extremely Low	0	0	0	1,513
Low Mod	0	0	0	0
Moderate	0	0	0	0
Non Low Moderate	0	0	0	0
Total	0	0	0	1,513
Percent Low/Mod				100.0%

Annual Accomplishments

Accomplishment Narrative # Benefitting Funds used to pay for salaries for shelter advocates, utilities, and production costs for 1,000 Survivor Handbooks.

Staff provided assistance in shelter, through the domestic violence hot line and by phone to 1,513 clients.

PGM Year:

Project: 0013 - Youth & Family Services IDIS Activity: 370 - YFS - Counseling Fees

Status: Completed 4/30/2012 12:00:00 AM Objective: Create suitable living environments

Location: 202 E Adams St Rapid City, SD 57701-1261 Outcome: Affordability National Objective: LMC Matrix Code: Youth Services (05D)

Description: Initial Funding Date: 09/30/2011 Finding is used to pay counseling fees for indigents and low-income clients who lack insurance or other coverage and cannot afford to pay the full fee.

Services are provided to the homeless, chronic substance abusers, victims of domestic vilence and the dually diagnosed for general public services, substance abuse services and youth services.

Financing

Funded Amount 5,000.00 Drawn Thru Program Year: 5,000.00

Drawn In Program Year: 83.75

Proposed Accomplishments People (General): 50

Actual Accomplishments								
Abordon analytical	Owner		Renter		Total		Person	
Number assisted:	Total	Hispanic	Total	Hispanic	Total	Hispanic	Total	Hispanic
White:	0	0	0	0	0	0	19	1
Black/African American:	0	0	0	0	0	0	0	0
Asian:	0	0	0	0	0	0	0	0

152

American Indian/Alaskan Native:	0	0	0	0	0	0	0	0
Native Hawaiian/Other Pacific Islander:	0	0	0	0	0	0	0	0
American Indian/Alaskan Native & White:	0	0	0	0	0	0	0	0
Asian White:	0	0	0	0	0	0	0	0
Black/African American & White:	0	0	0	0	0	0	0	0
American Indian/Alaskan Native & Black/African American:	0	0	0	0	0	0	0	0
Other multi-radial:	0	0	0	0	0	0	2	0
Asian/Pacific Islander:	0	0	0	0	0	0	0	0
Hispanic:	0	0	0	0	0	0	0	0
Total:	0	0	0	0	0	0	21	1
Female-headed Households:	0		0		0			

Income Category:	Owner	Renter	Total	Person
Extremely Low	0	0	0	6
Low Mod	0	0	0	8
Moderate	0	0	0	5
Non Low Moderate	0	0	0	2
Total	0	0	0	21
Percent Low/Mod				90.5%

Annual Accomplishments

Accomplishment Narrative # Benefitting

2011 Assisted 21 Individuals with counseling services.

PGM Year:

0004 - Lutheran Social Services - Stepping Stones Project:

IDIS Activity: 371 - Installation of air conditioners

Status: Completed 4/25/2012 12:00:00 AM

Objective: Provide decent affordable housing Location: 120 Philadelphia St Rapid City, SD 57701-1825 Outcome: Sustainability

Matrix Code: Rehab; Multi-Unit Residential (14B)

National Objective: LMH

Description: Initial Funding Date: 02/14/2012 Air conditioners will be installed in four apartments.

Financing

Funded Amount: 2,465.00 Drawn Thru Program Year: 2,465.00

Drawn In Program Year: 0.00

Proposed Accomplishments Housing Units: 4

Actual Accomplishments

Owner Renter Total Person Number assisted: Total Hispanic Total Hispanic Total Hispanic Total Hispanic

White:	0	0	2	0	2	0	0	0
Black/African American:	0	0	0	0	0	0	0	0
Asian:	0	0	0	0	0	0	0	0
American Indian/Alaskan Native:	0	0	0	0	0	0	0	0
Native Hawaiian/Other Pacific Islander:	0	0	0	0	0	0	0	0
American Indian/Alaskan Native & White:	0	0	2	1	2	1	0	0
Asian White:	0	0	0	0	0	0	0	0
Black/African American & White:	0	0	0	0	0	0	0	0
American Indian/Alaskan Native & Black/Affican American:	0	0	0	0	0	0	0	0
Other multi-racial:	0	0	0	0	0	0	0	0
Asian/Pacific Islander.	0	0	0	0	0	0	0	0
Hispanic:	0	0	0	0	0	0	0	0
Total:	0	0	4	1	4	1	0	0
Female-headed Households:	0		3		3			

Income Category:

income category.	Owner	Renter	Total	Person
Extremely Low	0	4	4	0
Low Mod	0	0	0	0
Moderate	0	0	0	0
Non Low Moderate	0	0	0	0
Total	0	4	4	0
Percent Low/Mod		100.0%	100.0%	

Annual Accomplishments

Benefitting Accomplishment Narrative 2011 Window airconditioner units replaced with permanently installed air conditioner units. Project completed in January 2012.

PGM Year:

Project: 0004 - Lutheran Social Services - Stepping Stones

IDIS Activity: 372 - Replace roof on apartment building

Completed 9/1/2012 12:00:00 AM Status:

120 Philadelphia St Rapid City, SD 57701-1825 Location:

Matrix Code: Rehab; Multi-Unit Residential (14B)

02/14/2012

Description:

Outcome: Sustainability

Objective: Create suitable living environments

A new roof will be installed on the building.

National Objective: LMH

Financing Funded Amount: 5,703.00 Drawn Thru Program Year: 5,703.00

Drawn In Program Year: 5,703.00

Proposed Accomplishments

Housing Units: 16

Initial Funding Date:

154

	omplis	

Number assisted:		Owner		Renter		Total		Person	
Number assisted.	Total	Hispanic	Total	Hispanic	Total	Hispanic	Total	Hispanic	
White:	0	0	5	0	5	0	0	0	
Black/African American:	0	0	0	0	0	0	0	0	
Asian:	0	0	0	0	0	0	0	0	
American Indian/Alaskan Native:	0	0	9	1	9	1	0	0	
Native Hawaiian/Other Pacific Islander:	0	0	0	0	0	0	0	0	
American Indian/Alaskan Native & White:	0	0	1	0	1	0	0	0	
Asian White:	0	0	0	0	0	0	0	0	
Black/African American & White:	0	0	0	0	0	0	0	0	
American Indian/Alaskan Native & Black/African American:	0	0	1	0	1	0	0	0	
Other multi-radal:	0	0	0	0	0	0	0	0	
Asian/Pacific Islander:	0	0	0	0	0	0	0	0	
Hispanic:	0	0	0	0	0	0	0	0	
Total:	0	0	16	1	16	1	0	0	
Female-headed Households:	0		0		0				

Income Category:				
	Owner	Renter	Total	Person
Extremely Low	0	16	16	0
Low Mod	0	0	0	0
Moderate	0	0	0	0
Non Low Moderate	0	0	0	0
Total	0	16	16	0
Percent Low/Mod		100.0%	100.0%	

Annual Accomplishments

Years	Accomplishment Narrative	# Benefitting
2011	2011 Funding allocated to LSS for other projects that came in under budget. Remaining funding awarded to this activity for roof replacement in December 2011. Activity will be completed in 2012.	
2012	Installation of Roof - D1/31/12- Three bids received for roofing project. Work will begin when environmental review is complete and weather permits (estimate spring 2012). Project 5% complete. D2/2012 - Environmental review underway. D3/30/12 - Environmental review complete. Project 20% complete. D6/30/12 - Construction will start in July on roof. D7/30/12 - Project 100% complete and draw submitted. 16 people benefitted from new roof. D8/30/12 - Final Draw completed. Beneficiaries - 14; YTD 30 D8/30/12 - Beneficiaries - 16; YTD 43 D1/30/12 - Beneficiaries - 16; YTD 59	

PGM Year: 2012

Project: 0001 - Administration

IDIS Activity: 374 - CDBG Program Administration

Status: Open Objective: Location: , Outcome:

Matrix Code: General Program Administration (21A) National Objective:

Initial Funding Date: 08/02/2012 Description:
Administration and oversight of the Community Development Block Grant Program and Subgrantees.

Financing
Funded Amount 107 646 0

Funded Amount: 107,646.00

Drawn Thru Program Year: 43,004.01

Drawn In Program Year: 43,004.01

Proposed Accomplishments

Actual Accomplishments

Actual Accomplishments	Owner		Renter		Total		Person	
Number assisted:	Total	Hispanic	Total	Hispanic	Total	Hispanic	Total	Hispanic
White:					0	0		
Black/African American:					0	0		
Asian:					0	0		
American Indian/Alaskan Native:					0	0		
Native Hawaiian/Other Pacific Islander:					0	0		
American Indian/Alaskan Native & White:					0	0		
Asian White:					0	0		
Black/African American & White:					0	0		
American Indian/Alaskan Native & Black/African American:					0	0		
Other multi-racial:					0	0		
Asian/Pacific Islander:					0	0		
Hispanic:					0	0		
Total:	0	0	0	0	0	0	0	0
Female-headed Households:					0			

Income Category: Total Person Owner Renter Extremely Low 0 Low Mod 0 Moderate 0 Non Low Moderate 0 Total 0 0 0 0

Percent Low/Mod

Annual Accomplishments

No data returned for this view. This might be because the applied filter excludes all data.

PGM Year: 2012

0002 - Neighborhood Restoration Loan Program Project:

IDIS Activity: 375 - NRLP Rehab Grants

Status:

300 6th St Rapid City, SD 57701-5034

Objective: Provide decent affordable housing

Outcome: Sustainability

Description:

National Objective: LMH Matrix Code: Rehab; Single-Unit Residential (14A)

LMII Owner occupied properties rehabilitation grant program. Grants up to \$4,000 may be made on mobile homes located within the corporate limits of Rapid City, SD. for households making less than 50% of HUD median area income.

Initial Funding Date: 08/14/2012

Financing

Location:

Funded Amount 15,000.00 Drawn Thru Program Year: 789.75

Drawn In Program Year: 789.75

Proposed Accomplishments

Housing Units: 8 Actual Accomplishments

Mumber seeleled	Owner		Renter		Total		Person	
Number assisted:	Total	Hispanic	Total	Hispanic	Total	Hispanic	Total	Hispanic
White:	0	0	0	0	0	0		0
Black/African American:	0	0	0	0	0	0	0	0
Asian:	0	0	0	0	0	0	0	0
American Indian/Alaskan Native:	0	0	0	0	0	0	0	0
Native Hawaiian/Other Pacific Islander:	0	0	0	0	0	0	0	0
American Indian/Alaskan Native & White:	0	0	0	0	0	0	0	0
Asian White:	0	0	0	0	0	0	0	0
Black/African American & White:	0	0	0	0	0	0	0	0
American Indian/Alaskan Native & Black/African American:	0	0	0	0	0	0	0	0
Other multi-racial:	0	0	0	0	0	0	0	0
Asian/Pacific Islander:	0	0	0	0	0	0	0	0
Hispanic:	0	0	0	0	0	0	0	0
Total:	0	0	0	0	0	0	0	0
Female-headed Households:	0		0		0			

Female-headed Households:

Income Category:						
moome caregory.	Owner	Renter	Total	Persor		
Extremely Low	0	0	0	0		
Low Mod	0	0	0	0		
Moderate	0	0	0	0		
Non Low Moderate						

0 0 0 0

Percent Low/Mod

Annual Accomplishments

No data returned for this view. This might be because the applied filter excludes all data.

PGM Year: 2012

Project: 0002 - Neighborhood Restoration Loan Program IDIS Activity: 376 - Rehabilitation Loan Program - 0% Interest

Status:

Initial Funding Date:

Location: 300 6th St Rapid City, SD 57701-5034 Objective: Provide decent affordable housing

Outcome: Sustainability

National Objective: LMH Matrix Code: Rehab; Single-Unit Residential (14A)

Description:

Financing Funded Amount: Drawn Thru Program Year:

32,000.00 20,902.16

08/14/2012

Drawn In Program Year:

LMII Owner occupied properties rehabilitation loan program.Loans at 0% (maximum \$7,000) may be made on single family residences located within the corporate limits of Rapid City, SD for households making less than 50% of the HUD area median income for eligible repairs and rennovations.

Proposed Accomplishments

Housing Units: 3

Actual Accomplishments

Name of the state		Owner		Renter		Total		erson
Number assisted:	Total	Hispanic	Total	Hispanic	Total	Hispanic	Total	Hispanic
White:	7	1	0	0	7	1	0	0
Black/African American:	0	0	0	0	0	0	0	0
Asian:	0	0	0	0	0	0	0	0
American Indian/Alaskan Native:	0	0	0	0	0	0	0	0
Native Hawaiian/Other Pacific Islander:	0	0	0	0	0	0	0	0
American Indian/Alaskan Native & White:	0	0	0	0	0	0	0	0
Asian White:	0	0	0	0	0	0	0	0
Black/African American & White:	0	0	0	0	0	0	0	0
American Indian/Alaskan Native & Black/African American:	0	0	0	0	0	0	0	0
Other multi-racial:	0	0	0	0	0	0	0	0
Asian/Pacific Islander:	0	0	0	0	0	0	0	0
Hispanic:	0	0	0	0	0	0	0	0
Total:	7	1	0	0	7	1	0	0

Income Category: Renter Total Person Extremely Low 5 0 5 0 Low Mod 0 1 0 Moderate 1 0 1 0 Non Low Moderate 0 0 0 0 Total 7 0 7 0 Percent Low/Mod 100.0% 100.0%

Annual Accomplishments

Accomplishment Narrative # Benefitting

2012 Number of rehabilitation projects accomplished in FY 2012 = 7

PGM Year:

Project: 0002 - Neighborhood Restoration Loan Program

IDIS Activity: 377 - Rehabilitation Loans - 3%

Objective: Provide decent affordable housing Status:

Location: scattered sites Rapid City, SD 57701 Outcome: Sustainability

Matrix Code: Rehab; Single-Unit Residential (14A) National Objective: LMH

Description: Initial Funding Date: 09/07/2012

Financing

LMI Owner occupied properties rehabilitation loan program. Loans at 3% Interest(maximum \$12,000) may be made on single family residences located within the corporate limits of Rapid City, SD for households Funded Amount 8,000.00 making less than 80% of the HUD area median income.

Drawn Thru Program Year: 1,487.15 Maximum combined 0% 8.3% loan is \$12,000 for those qualifying for the program and payment.

Drawn In Program Year: 1,487.15

Proposed Accomplishments

Housing Units: 5 Actual Accomplishments

Number assisted:	Owner		Renter		Total		Person	
Number assisted.	Total	Hispanic	Total	Hispanic	Total	Hispanic	Total	Hispanic
White:	0	0	0	0	0	0		0
Black/African American:	0	0	0	0	0	0	0	0
Asian:	0	0	0	0	0	0	0	0
American Indian/Alaskan Native:	0	0	0	0	0	0	0	0
Native Hawaiian/Other Pacific Islander:	0	0	0	0	0	0	0	0
American Indian/Alaskan Native & White:	0	0	0	0	0	0	0	0
Asian White:	0	0	0	0	0	0	0	0
Black/African American & White:	0	0	0	0	0	0	0	0
American Indian/Alaskan Native & Black/African American:	0	0	0	0	0	0	0	0
Other multi-racial:	0	0	0	0	0	0	0	0
Asian/Pacific Islander:	0	0	0	0	0	0	0	0

Hispanic:	0	0	0	0	0	0	0	0
Total:	0	0	0	0	0	0	0	0
Female-headed Households:	0		0		0			

Income Category:	Owner	Renter	Total	Person
Extremely Low	0	0	0	0
Low Mod	0	0	0	0
Moderate	0	0	0	0
Non Low Moderate	0	0	0	0
Total	0	0	0	0
Percent Low/Mod				

Annual Accomplishments

No data returned for this view. This might be because the applied filter excludes all data.

PGM Year:

Project: 0002 - Neighborhood Restoration Loan Program

IDIS Activity: 378 - NRP - Program Delivery Costs

Status:

Location: 300 6th St Rapid City, SD 57701-5034 Objective: Provide decent affordable housing

Outcome: Sustainability

Matrix Code: Rehabilitation Administration (14H) National Objective: LMC

Description: Initial Funding Date: 09/11/2012 Funding may be used for program delivery costs to include, but not limited to, lead tests and inspections, asbestos tests and inspections, administrative oversight, and supplies.

Financing

Funded Amount 1,000.00

Drawn Thru Program Year: 0.00 Drawn In Program Year: 0.00

Proposed Accomplishments

Actual Accomplishments

Actual Accomplishments								
Number assisted:	(Owner		Renter		Total		erson
Number assisted.	Total	Hispanic	Total	Hispanic	Total	Hispanic	Total	Hispanic
White:	0	0	0	0	0	0		0
Black/African American:	0	0	0	0	0	0	0	0
Asian:	0	0	0	0	0	0	0	0
American Indian/Alaskan Native:	0	0	0	0	0	0	0	0

Native Hawaiian/Other Pacific Islander:	0	0	0	0	0	0	0	0
American Indian/Alaskan Native & White:	0	0	0	0	0	0	0	0
Asian White:	0	0	0	0	0	0	0	0
Black/African American & White:	0	0	0	0	0	0	0	0
American Indian/Alaskan Native & Black/African American:	0	0	0	0	0	0	0	0
Other multi-racial:	0	0	0	0	0	0	0	0
Asian/Pacific Islander:	0	0	0	0	0	0	0	0
Hispanic:	0	0	0	0	0	0	0	0
Total:	0	0	0	0	0	0	0	0
Formula bounded Householder	0		0		0			

Income Category:	Owner	Renter	Total	Persor
Extremely Low	0	0	0	0
Low Mod	0	0	0	0
Moderate	0	0	0	0
Non Low Moderate	0	0	0	0
Total	0	0	0	0
Percent Low/Mod				

Annual Accomplishments

No data returned for this view. This might be because the applied filter excludes all data.

PGM Year: 2012

0003 - Black Hills Area Habitat for Humanity Project: IDIS Activity: 379 - Habitat - Property Acquisition

Status:

Location:

825 Saint Joseph St Rapid City, SD 57701-2609

Initial Funding Date: 09/11/2012

Financing

Funded Amount 29,750.00 Drawn Thru Program Year: 23,397.00 Drawn In Program Year: 23,397.00

Proposed Accomplishments

Objective: Provide decent affordable housing

Outcome: Affordability

Matrix Code: Acquisition of Real Property (01) National Objective: LMH

Description:

Property acquisition for development of new single family housing for low-to-moderate income households inside the corporate limits of Rapid City, SD.

Housing Units: 2 Actual Accomplishments

Actual Accomplishments			B				-	
Number assisted:		Owner	Rent			Total		erson
	Total	Hispanic	Total	Hispanic	Total	Hispanic	Total	Hispanic
White:	0	0	0	0	0	0		0
Black/African American:	0	0	0	0	0	0	0	0
Asian:	0	0	0	0	0	0	0	0
American Indian/Alaskan Native:	0	0	0	0	0	0	0	0
Native Hawaiian/Other Pacific Islander:	0	0	0	0	0	0	0	0
American Indian/Alaskan Native & White:	0	0	0	0	0	0	0	0
Asian White:	0	0	0	0	0	0	0	0
Black/African American & White:	0	0	0	0	0	0	0	0
American Indian/Alaskan Native & Black/African American:	0	0	0	0	0	0	0	0
Other multi-radial:	0	0	0	0	0	0	0	0
Asian/Pacific Islander:	0	0	0	0	0	0	0	0
Hispanic:	0	0	0	0	0	0	0	0
Total:	0	0	0	0	0	0	0	0

Female-headed Households:

Income Category:				
	Owner	Renter	Total	Persor
Extremely Low	0	0	0	0
Low Mod	0	0	0	0
Moderate	0	0	0	0
Non Low Moderate	0	0	0	0
Total		n	n	n

Percent Low/Mod

Annual Accomplishments

No data returned for this view. This might be because the applied filter excludes all data.

PGM Year:

Project: 0003 - Black Hills Area Habitat for Humanity IDIS Activity: 381 - Habitat - Program Delivery Costs

Objective: Provide decent affordable housing Outcome: Affordability Status:

825 Saint Joseph St Rapid City, SD 57701-2609 Location:

Matrix Code: Acquisition of Real Property (01)

National Objective: LMH

Initial Funding Date: Financing

09/11/2012

0.00

Description:

Funded Amount 5,250.00 Drawn Thru Program Year: 0.00

Funding may be used for program delivery costs to include, but not limited to, appraisal fees,staff sailaries to process applications, construction supervision, reporting, and bookkeeping.

Drawn In Program Year: Proposed Accomplishments

Actual Accomplishments

Actual Accomplishments	(Owner	Rent	өг		Total	Pe	erson
Number assisted:	Total	Hispanic	Total	Hispanic	Total	Hispanic	Total	Hispanic
White:	0	0	0	0	0	0		0
Black/African American:	0	0	0	0	0	0	0	0
Asian:	0	0	0	0	0	0	0	0
American Indian/Alaskan Native:	0	0	0	0	0	0	0	0
Native Hawaiian/Other Pacific Islander:	0	0	0	0	0	0	0	0
American Indian/Alaskan Native & White:	0	0	0	0	0	0	0	0
Asian White:	0	0	0	0	0	0	0	0
Black/African American & White:	0	0	0	0	0	0	0	0
American Indian/Alaskan Native & Black/African American:	0	0	0	0	0	0	0	0
Other multi-racial:	0	0	0	0	0	0	0	0
Asian/Pacific Islander:	0	0	0	0	0	0	0	0
Hispanic:	0	0	0	0	0	0	0	0
Total:	0	0	0	0	0	0	0	0
Female-headed Households:	0		0		0			

Income Category:

	Owner	Renter	Total	Persor
Extremely Low	0	0	0	0
Low Mod	0	0	0	0
Moderate	0	0	0	0
Non Low Moderate	0	0	0	0
Total	0	0	0	0

Percent Low/Mod

Annual Accomplishments

No data returned for this view. This might be because the applied filter excludes all data.

PGM Year:

Project: 0004 - Dakota Land Trust IDIS Activity: 382 - DLT - Property acquisition

Status:

Initial Funding Date:

795 Main St Deadwood, SD 57732-1015 Location:

Objective: Provide decent affordable housing

Outcome: Affordability

Matrix Code: Acquisition of Real Property (01) National Objective: LMH

Funding will be used to acquire properties for development of affordable housing for low-to-moderate

Land will be placed in the Dakota Land Trust to ensure permanent affordability for future low-to-moderate

Description: 09/11/2012

Financing

Funded Amount 46.750.00 Drawn Thru Program Year: 42,522,75

Drawn In Program Year: 42,522.75

Proposed Accomplishments

Housing Units: 2 Actual Accomplishments

Owner Renter Total Person Number assisted: Total Hispanic Total Hispanic Total Hispanic Total Hispanic White: Black/African American: Aslan: American Indian/Alaskan Native: Native Hawallan/Other Pacific Islander: American Indian/Alaskan Native & White: Asian White: О О Black/African American & White: American Indian/Alaskan Native & Black/African American: Other multi-racial: Asian/Pacific Islander: Hispanic:

Female-headed Households:

Income Category

Total:

income category.	Owner	Renter	Total	Person
Extremely Low	0	0	0	0
Low Mod	0	0	0	0
Moderate	0	0	0	0
Non Low Moderate	0	0	0	0
Total	0	0	0	0

Percent Low/Mod

Annual Accomplishments

Years Accomplishment Narrative # Benefitting

2012 10/29/2012 Lot 6, Bik 3 Homestead Subdivision, a.k.a 907 Haakon, purchased using FY 2011 funds (\$9,595.25) and FY 2012 funds

(\$22,402.72). Beneficiary will be reported under FY 2012. 11/30/2012 Lot 26-27, Blk 24 North Rapid a.k.a. 716 Willsle purchased.

02/13/2013 Two families have been counseled regarding 907 Haakon, but no confirmed buyer identified yet. 02/13/2013 Buyer approved for 716 Willisle; estimated closing date 4/1/2013.

06/11/13 DLT has purchased Lot 6 - 907 Haakon but not yet found qualified buyer, but have counseled 2 potential families. Purchased Lot -2013

716 Willsle: construction of home should be complete June, 2013.

PGM Year:

Project: 0004 - Dakota Land Trust

IDIS Activity: 383 - DLT - Program Delivery Costs Status:

Open

Location: 795 Main St Deadwood, SD 57732-1015 Objective: Provide decent affordable housing Matrix Code: Acquisition of Real Property (01)

Affordability

Outcome:

Description:

Total

National Objective: LMH

Person

Initial Funding Date: 09/11/2012

Funding may be used for program delivery costs to include, but not limited to, appraisals, closing costs, staff time to draw up contracts, and staff time to process applications of prospective buyers. Financing

8,250.00 Funded Amount Drawn Thru Program Year: 0.00

Drawn In Program Year: 0.00

Proposed Accomplishments

Actual Accomplishments Owner Renter

All contract and other discountries of the contract and t		Caller		.01	Total Ferenti			
Number assisted:	Total	Hispanic	Total	Hispanic	Total	Hispanic	Total	Hispanic
White:	0	0	0	0	0	0		0
Black/African American:	0	0	0	0	0	0	0	0
Asian:	0	0	0	0	0	0	0	0
American Indian/Alaskan Native:	0	0	0	0	0	0	0	0
Native Hawaiian/Other Pacific Islander:	0	0	0	0	0	0	0	0
American Indian/Alaskan Native & White:	0	0	0	0	0	0	0	0
Asian White:	0	0	0	0	0	0	0	0
Black/African American & White:	0	0	0	0	0	0	0	0
American Indian/Alaskan Native & Black/African American:	0	0	0	0	0	0	0	0
Other multi-racial:	0	0	0	0	0	0	0	0
Asian/Pacific Islander:	0	0	0	0	0	0	0	0
Hispanic:	0	0	0	0	0	0	0	0
Total:	0	0	0	0	0	0	0	0

Female-headed Households:

Income Category:

Owner Renter Total Person

Extremely Low	0	0	0	0
Low Mod	0	0	0	0
Moderate	0	0	0	0
Non Low Moderate	0	0	0	0
Total	0	0	0	0
Percent Low/Mod				

.

Annual Accomplishments

No data returned for this view. This might be because the applied filter excludes all data.

PGM Year: 2012

Project: 0005 - Rapid City Community Development Corporation

IDIS Activity: 384 - RCCDC - Down Payment and Closting Cost Assistance

09/11/2012

Status: Oper

Initial Funding Date:

Location: 2310 N Maple Ave Rapid City, SD 57701-7849

Objective: Provide decent affordable housing

Outcome: Affordability

Matrix Code: Direct Homeownership Assistance National Objective: LMH

Funding will be used to provide down payment and closing cost assistance to low-to-moderate income households withing the corporate limits of Rapid City, SD.

Description: (13)

Financing

Funded Amount: 29,750.00 Drawn Thru Program Year: 0.00

Drawn Thru Program Year: 0.00
Drawn In Program Year: 0.00

Proposed Accomplishments Households (General): 3 Actual Accomplishments

Actual Accomplishments									
Number assisted:		Owner	Rent	er		Total	P	erson	
Number assisted.	Total	Hispanic	Total	Hispanic	Total	Hispanic	Total	Hispanic	
White:	0	0	0	0	0	0		0	
Black/African American:	0	0	0	0	0	0	0	0	
Asian:	0	0	0	0	0	0	0	0	
American Indian/Alaskan Native:	0	0	0	0	0	0	0	0	
Native Hawaiian/Other Pacific Islander:	0	0	0	0	0	0	0	0	
American Indian/Alaskan Native & White:	0	0	0	0	0	0	0	0	
Asian White:	0	0	0	0	0	0	0	0	
Black/African American & White:	0	0	0	0	0	0	0	0	
American Indian/Alaskan Native & Black/African American:	0	0	0	0	0	0	0	0	

Other multi-racial:	0	0	0	0	0	0	0	0
Asian/Pacific Islander:	0	0	0	0	0	0	0	0
Hispanic:	0	0	0	0	0	0	0	0
Total:	0	0	0	0	0	0	0	0

Income Category:				
	Owner	Renter	Total	Person
Extremely Low	0	0	0	0
Low Mod	0	0	0	0
Moderate	0	0	0	0
Non Low Moderate	0	0	0	0
Total	0	0	0	0

Percent Low/Mod

Annual Accomplishments

No data returned for this view. This might be because the applied filter excludes all data.

PGM Year:

0005 - Rapid City Community Development Corporation Project:

IDIS Activity: 387 - RCCDC - Program Delivery Costs

Objective: Provide decent affordable housing Status:

2310 N Maple Ave Rapid City, SD 57701-7849 Location: Outcome: Affordability

Matrix Code: Acquisition of Real Property (01) National Objective: LMH

Initial Funding Date: 01/16/2013

Funding may be used for eligible program delivery costs for land acquisition, acquisition rehabilitation ordown payment and closing cost assistance up to a maximum of 15% of the allocated Financing

Funded Amount 5,250.00 funding.

Drawn Thru Program Year: 5,250.00 5,250.00 Drawn In Program Year:

Proposed Accomplishments

Actual Accomplishments

Owner Renter Total Person Number assisted: Total Hispanic Total Hispanic Total Hispanic Total Hispanic 0 Black/African American: 0 0 0

Asian:	0	0	0	0	0	0	0	0
American Indian/Alaskan Native:	0	0	0	0	0	0	0	0
Native Hawaiian/Other Pacific Islander:	0	0	0	0	0	0	0	0
American Indian/Alaskan Native & White:	0	0	0	0	0	0	0	0
Asian White:	0	0	0	0	0	0	0	0
Black/African American & White:	0	0	0	0	0	0	0	0
American Indian/Alaskan Native & Black/African American:	0	0	0	0	0	0	0	0
Other multi-radal:	0	0	0	0	0	0	0	0
Asian/Pacific Islander:	0	0	0	0	0	0	0	0
Hispanic:	0	0	0	0	0	0	0	0
Total:	0	0	0	0	0	0	0	0
Female-headed Households:	0		0		0			

Income Category:

	Owner	Renter	Total	Person
Extremely Low	0	0	0	0
Low Mod	0	0	0	0
Moderate	0	0	0	0
Non Low Moderate	0	0	0	0
Total	0	0	0	0
Percent Low/Mod				

Annual Accomplishments

Years Accomplishment Narrative	# Benefitting
--------------------------------	---------------

2012 12/05/12 - Draw submitted for program delivery costs \$5,250. PGM Year:

Project: 0006 - Teton Coalition

IDIS Activity: 388 - Teton - Down Payment and Closing Cost Assistance

Status:

20 E New York St Rapid City, SD 57701-1566 Location:

09/11/2012

Initial Funding Date: Financing

Funded Amount 35,000.00 Drawn Thru Program Year: 0.00 Drawn In Program Year: 0.00

Proposed Accomplishments Households (General): 3 Objective: Provide decent affordable housing

Outcome: Affordability

Matrix Code: Direct Homeownership Assistance National Objective: LMH

Description:

Funding will be used to provide down payment and closing cost assistance to low-to-moderate income homebuyers.

Actual	Accomplishme	nta

imber assisted:	Owner		Rent	er		Total	Person	
Number assisted.	Total	Hispanic	Total	Hispanic	Total	Hispanic	Total	Hispanic
White:	3	0	0	0	3	0	0	0
Black/African American:	0	0	0	0	0	0	0	0
Asian:	0	0	0	0	0	0	0	0
American Indian/Alaskan Native:	1	0	0	0	1	0	0	0
Native Hawaiian/Other Pacific Islander:	0	0	0	0	0	0	0	0
American Indian/Alaskan Native & White:	0	0	0	0	0	0	0	0
Asian White:	0	0	0	0	0	0	0	0
Black/African American & White:	0	0	0	0	0	0	0	0
American Indian/Alaskan Native & Black/African American:	0	0	0	0	0	0	0	0
Other multi-racial:	0	0	0	0	0	0	0	0
Asian/Pacific Islander:	0	0	0	0	0	0	0	0
Hispanic:	0	0	0	0	0	0	0	0
Total:	4	0	0	0	4	0	0	0
Female-headed Households:	2		0		2			

Income Category:				
	Owner	Renter	Total	Person
Extremely Low	0	0	0	0
Low Mod	4	0	4	0
Moderate	0	0	0	0
Non Low Moderate	0	0	0	0
Total	4	0	4	0
Percent Low/Mod	100.0%		100.0%	

Annual Accomplishments

Years	Accomplishment Narrative	# Benefitting							
2012	Apr#1; May#0; Jun#0; Jul#0; Aug#0; Sep#0; Oc#2; Nov#0, Dec#0; Jan#0; Feb#1; Mar#0; YTD = 4								
2013	04/23/13 1 client closed Will have 2 clients completing, 1 by June 15 and the other by July, 2013.								
PGM Year:	2012								
Project:	0007 - Canyon Lake Senior Center								
IDIS Activity:	390 - CLSC - Lighting/Air Conditioner/Wall Rehab								
Status: Location:	Completed 4/17/2013 12:00:00 AM 2900 Canyon Lake Dr Rapid City, SD 57702-8113	Objective: Outcome:	Create suitable living environments Availability/accessibility						

Initial Funding Date: 09/11/2012

Financing Funded Amount 50,000.00 Drawn Thru Program Year: 48,386.51

Matrix Code: Senior Centers (03A) National Objective: LMC

Funding will be used for replacing existing lighting with more energy efficient LEO lighting in main building and annex andor adding air conditioning to the exercise room andor adding new walls to create additional office space.

Drawn In Program Year:

48,386.51

Proposed Accomplishments Public Facilities: 1,300

Number assisted:	Owner		Rent	ier -		Total	Person	
Number assisted.	Total	Hispanic	Total	Hispanic	Total	Hispanic	Total	Hispanic
White:	0	0	0	0	0	0	2,597	0
Black/African American:	0	0	0	0	0	0	2	0
Asian:	0	0	0	0	0	0	41	0
American Indian/Alaskan Native:	0	0	0	0	0	0	4	0
Native Hawaiian/Other Pacific Islander:	0	0	0	0	0	0	4	0
American Indian/Alaskan Native & White:	0	0	0	0	0	0	15	0
Asian White:	0	0	0	0	0	0	0	0
Black/African American & White:	0	0	0	0	0	0	0	0
American Indian/Alaskan Native & Biack/African American:	0	0	0	0	0	0	0	0
Other multi-racial:	0	0	0	0	0	0	4	0
Asian/Pacific Islander:	0	0	0	0	0	0	0	0
Hispanic:	0	0	0	0	0	0	0	0
Total:	0	0	0	0	0	0	2,667	0
Female-headed Households:	0		0		0			

Income Category:

	Owner	Renter	Total	Person
Extremely Low	0	0	0	100
Low Mod	0	0	0	945
Moderate	0	0	0	1,398
Non Low Moderate	0	0	0	224
Total	0	0	0	2,667
Percent Low/Mod				91.6%

Annual Accomplishments

Accomplishment Narrative # Benefitting

September 2012 - Lighting project 5% complete. Requests for bids published and requested.
Oct. 2012 - Lighting project 8% complete. Did walk through with bidders.
November 2012 - Lighting project 18% complete. Environmental Review completed. Applied for building permit. Contract executed and start

work letter mailed.

December 2022 - Lighting project 25% complete. Environmental Neview completed. Applied for building permit. Combact executed all work letter mailed.

December 2022 - Lighting project 25% complete.

January, 2013 - Lighting project 95% complete. PowerPlus here to Install - waiting for fixtures to be delivered from factory to Install In

bathrooms.

February 28, 2013 - 100% complete - Beneficiaries total for Feb = 1316 people
March, 2013 Beneficiaries = 1351 people

PGM Year: 2012

Project: 0008 - Corner Stone Rescue Mission IDIS Activity: 391 - Cornerstone Kitchen Remodel

Status: Completed 3/9/2013 12:00:00 AM

Location: 30 Main St Rapid City, SD 57701-2832 Outcome: Availability/accessibility

Objective: Create suitable living environments Matrix Code: Homeless Facilities (not operating costs) (03C)

National Objective: LMC

Description:

initial Funding Date: 09/11/2012 Funding will be used for a major kitchen remodel for the homeless shelter to include plumbing, electrical, wall replacement, and installation of new ventilation systems.

Financing

Funded Amount 112,690.71 Drawn Thru Program Year: 112,690.71 Drawn In Program Year: 112,690.71

Proposed Accomplishments

Public Facilities: 1,500 Actual Accomplishments

Number assisted:	Owner		Rent	er		Total	Person	
Number assisted.	Total	Hispanic	Total	Hispanic	Total	Hispanic	Total	Hispanic
White:	0	0	0	0	0	0	5,408	108
Black/African American:	0	0	0	0	0	0	206	0
Asian:	0	0	0	0	0	0	16	0
American Indian/Alaskan Native:	0	0	0	0	0	0	4,215	63
Native Hawaiian/Other Pacific Islander:	0	0	0	0	0	0	4	0
American Indian/Alaskan Native & White:	0	0	0	0	0	0	490	37
Asian White:	0	0	0	0	0	0	2	0
Black/African American & White:	0	0	0	0	0	0	22	0
American Indian/Alaskan Native & Black/African American:	0	0	0	0	0	0	9	0
Other multi-radial:	0	0	0	0	0	0	23	0
Asian/Pacific Islander:	0	0	0	0	0	0	0	0
Hispanic:	0	0	0	0	0	0	0	0
Total:	0	0	0	0	0	0	10,395	208
Female-headed Households:	0		0		0			

Female-headed Households:

Income Category: Owner Renter Total Person Extremely Low 0 10,395 0 0 Low Mod 0 0 0 Moderate 0 0 0 0 Non Low Moderate 0 0 0 0 Total 0 0 0 10,395 Percent Low/Mod 100.0%

Annual Accomplishments

Years	Accomplishment Narrative	# Benefitting
2012	06/04/12 - Work specs being developed. Project 5% complete	
	07/02/12 - Environmental review complete. Project 8% complete.	
	08/01/12 - Finalizing specifications. Project 10% complete	
	09/01/12 - Bids received. Project 15% complete.	
	10/15/12 - Contract awarded and Davis Bacon briefing accomplished. Project 20% complete.	
	11/19/12 - Kitchen remodel begun: demolition, masonry, framing, HVAC and electrical started. Project 40% complete.	
	12/26/12 - Demolition and masonry completed; framing HVAC and electrical work accomplished.	
	Project 60% complete.	
	12/31/12 - Steel work, framing/gyp board, roofing, ceramic tile, fire protection, plumbing, HVAC, and electrical accomplished. Project 80%	
	complete. (all CDBG funding drawn).	
	01/14/13 - Electrical, roofing accomplished, Project 90% complete.	
	01/31/13 - 90% complete. Will be complete in February.	
	02/28/13 - 100% complete.	

Mar, 2013 - Total people assisted 10,395

PGM Year:

Project: 0009 - Goodwill Industries - Wall Street Mission IDIS Activity: 392 - Goodwill Industries - Handicap Accessible Door

Completed 4/1/2013 12:00:00 AM Status:

611 Lindbergh Ave Rapid City, SD 57701-3120 Location:

Objective: Create suitable living environments

Outcome: Availability/accessibility

Matrix Code: Public Facilities and Improvement (General) (03)

Description:

Initial Funding Date:

Financing

09/11/2012

Funding will be used for the installation of a handicap accessible door to the Goodwill Thrift Store.

National Objective: LMC

5,000.00 Funded Amount: Drawn Thru Program Year: 5,000.00 Drawn In Program Year: 5,000.00

Proposed Accomplishments

Public Facilities: 450

Actual Accomplishments

Number assisted:	Owner		Rent	Renter		Total	Person	
Number assisted.	Total	Hispanic	Total	Hispanic	Total	Hispanic	Total	Hispanic
White:	0	0	0	0	0	0	23	2
Black/African American:	0	0	0	0	0	0	1	0
Asian:	0	0	0	0	0	0	2	0
American Indian/Alaskan Native:	0	0	0	0	0	0	32	0
Native Hawalian/Other Pacific Islander:	0	0	0	0	0	0	0	0
American Indian/Alaskan Native & White:	0	0	0	0	0	0	3	0
Asian White:	0	0	0	0	0	0	0	0
Black/African American & White:	0	0	0	0	0	0	0	0
American Indian/Alaskan Native & Black/African American:	0	0	0	0	0	0	0	0
Other multi-racial:	0	0	0	0	0	0	10	0

172

Asian/Pacific	Islander:			0	0	0	0	0	0	0	0	
Hispanic:				0	0	0	0	0	0	0	0	
Total:				0	0	0	0	0	0	71	2	
Female-head	ed Households:			0		0		0				
Income Cate	gory:											
	Own		Total	Person								
Extremely Lo	w	0 0	0	71								
Low Mod		0 0	0	0								
Moderate		0 0	0	0								
Non Low Mod	derate	0 0	0	0								
Total		0 0	0	71								
Percent Low/	Mod			100.0%								
Annual Accom	•											
Years	Accomplishmen	nt Narrative									# Bei	nefitting
BOW V	03/31/13 Since o	100% complete submitted for v	and grand ope vork. Close-out		ued March 5	5, 2013.						
PGM Year:	2012											
Project:	0010 - Lutheran S	Social Services	 Stepping Stor 	166								
DIS Activity:	393 - LSS/SS - C	entral Fire Alan	m System									
Status: Location:	Completed 3/31/2 120 Philadelphia				Objective: Outcome:	Provide de Affordabilit		able housing				
				1	Matrix Code	e: Homeless costs) (030		ot operating		National O	bjective: LN	MC .
nitial Funding	Date:	09/11/2012		ı	Description	n:						
Financing						l be used to ins	itali a centra	alized fire alar	m system	to Improve saf	ety and bring	j building up to
Funded An	nount	6,445.00			code. The program provides transitional housing for youth aging out of the Foster Care or Juvenile Detention.							
Drawn Thr	u Program Year:	6,445.00			systems.	provided da			Jg.ing ou			
	rogram Year:	6,445.00			-							
	omplishments											
Public Faci												
Actual Accom	ollshments											
	'			Own	өг	Renter		Tota	al	Perso	n	
Number assiste	a:			Total HI	spanic	Total HI	spanic	Total H	spanic	Total HI	spanic	

Total Hispanic Total Hispanic Total Hispanic Total Hispanic

White:	0	0	0	0	0	0	18	3
Black/African American:	0	0	0	0	0	0	1	0
Asian:	0	0	0	0	0	0	0	0
American Indian/Alaskan Native:	0	0	0	0	0	0	39	9
Native Hawalian/Other Pacific Islander:	0	0	0	0	0	0	0	0
American Indian/Alaskan Native & White:	0	0	0	0	0	0	2	0
Asian White:	0	0	0	0	0	0	0	0
Black/African American & White:	0	0	0	0	0	0	0	0
American Indian/Alaskan Native & Black/African American:	0	0	0	0	0	0	0	0
Other multi-racial:	0	0	0	0	0	0	0	0
Asian/Pacific Islander:	0	0	0	0	0	0	0	0
Hispanic:	0	0	0	0	0	0	0	0
Total:	0	0	0	0	0	0	60	12
Total.	•	•	•	•	•		30	12

Income Category:

moonic category.	Owner	Renter	Total	Persor
Extremely Low	0	0	0	60
Low Mod	0	0	0	0
Moderate	0	0	0	0
Non Low Moderate	0	0	0	0
Total	0	0	0	60
Percent Low/Mod				100.0%

Annual Accomplishments

Years	Accomplishment Narrative	# Benefitting
2012	08/2012 Fire Alarm Installation - Bids received. Work will begin when Environmental Review is complete. Project 10% complete. 11/12 - Installation 80% complete. 12/12/12 Installation complete. Clients benefitting: Jam#14; Feb#17; Mar#15; Total YTD = 60	_
PGM Year:	2012	
Project:	0011 - Minneluzahan Senior Center	

IDIS Activity: 394 - Minneluzahan - Airconditioning/Heating Units

Status: Open

Location: 315 N 4th St Rapid City, SD 57701-1167

09/11/2012

Financing

Initial Funding Date:

Funded Amount: 70,000.00 Drawn Thru Program Year: 60,183.25 Drawn In Program Year: 60,183.25 Objective: Create suitable living environments

Outcome: Availability/accessibility

National Objective: LMC Matrix Code: Senior Centers (03A)

Description:

Funding will be used to replace 5 air conditioners and heating units with new, energy efficient units for the Senior Center.

Proposed Accomplishments

Public Facilities: 700 Actual Accomplishments

Actual Accomplishments	Owner		Renter		Total		Person	
Number assisted:	Total	Hispanic	Total	Hispanic	Total	Hispanic	Total	Hispanic
White:	0	0	0	0	0	0	950	0
Black/African American:	0	0	0	0	0	0	35	0
Asian:	0	0	0	0	0	0	35	0
American Indian/Alaskan Native:	0	0	0	0	0	0	210	0
Native Hawaiian/Other Pacific Islander:	0	0	0	0	0	0	0	0
American Indian/Alaskan Native & White:	0	0	0	0	0	0	0	0
Asian White:	0	0	0	0	0	0	0	0
Black/African American & White:	0	0	0	0	0	0	0	0
American Indian/Alaskan Native & Black/African American:	0	0	0	0	0	0	0	0
Other multi-racial:	0	0	0	0	0	0	20	0
Asian/Pacific Islander:	0	0	0	0	0	0	0	0
Hispanic:	0	0	0	0	0	0	0	0
Total:	0	0	0	0	0	0	1,250	0
Female-headed Households:	0		0		0			

Female-headed Households:

Income Category: Owner Renter Total Person Extremely Low 0 0 0 500 Low Mod 0 450 Moderate 0 0 0 160 Non Low Moderate 0 0 140 1,250 Total 0 0 0 88.8% Percent Low/Mod

Annual Accomplishments

Years	Accomplishment Narrative			# Benefitting							
2012	Beneficiaries: Sept#400; Oct#140; Nov#140; Dec150#; Jan#140; Feb#140; Mar#140; YTD Total = 1250										
2013	06/03/2013 - Air condition/Heating Units - completed February, 2013. Remaining funds to do Lighting Upgrade - Completed 06/04/2013.										
PGM Year:	2012										
Project:	0012 - Working Against Violence, Inc. (WAVI)										
IDIS Activity:	395 - WAVI - Drainage Foundation Repair										
Status: Location:	Completed 1/10/2013 12:00:00 AM 527 Quincy St Rapid City, SD 57701-3627	Objective: Outcome:	Provide decent affordable housing Sustainability								

Matrix Code: Homeless Facilities (not operating costs) (03C)

National Objective: LMC

Initial Funding Date: 09/11/2012

Financing

Funded Amount 1,970.64 Drawn Thru Program Year: 1,970.64 Drawn In Program Year: 1,970.64

Description: Funding will be used to correct drainage issues that are affecting the foundation and creating a saftey issue in the winter with ice build up along the sidewalk and parking lot.

Proposed Accomplishments Public Facilities: 13

Actual Accomplishments

		Owner		Renter		Total		erson
Number assisted:	Total	Hispanic	Total	Hispanic	Total	Hispanic	Total	Hispanic
White:	0	0	0	0	0	0	28	1
Black/African American:	0	0	0	0	0	0	2	1
Asian:	0	0	0	0	0	0	0	0
American Indian/Alaskan Native:	0	0	0	0	0	0	54	2
Native Hawaiian/Other Pacific Islander:	0	0	0	0	0	0	1	0
American Indian/Alaskan Native & White:	0	0	0	0	0	0	0	0
Asian White:	0	0	0	0	0	0	0	0
Black/African American & White:	0	0	0	0	0	0	0	0
American Indian/Alaskan Native & Black/African American:	0	0	0	0	0	0	0	0
Other multi-radal:	0	0	0	0	0	0	8	0
Asian/Pacific Islander:	0	0	0	0	0	0	0	0
Hispanic:	0	0	0	0	0	0	0	0
Total:	0	0	0	0	0	0	93	4

Income Category:

Female-headed Households:

income category.	Owner	Renter	Total	Person
Extremely Low	0	0	0	93
Low Mod	0	0	0	0
Moderate	0	0	0	0
Non Low Moderate	0	0	0	0
Total	0	0	0	93
Percent Low/Mod				100.0%

Annual Accomplishments

Years Accomplishment Narrative # Benefitting

2012 Drainage correction project to protect foundation. Environmental review completed July 9, 2012. Bid received and accepted August 13, 2012 Construction begun and completed in November 2012.

Project 100% complete November 27, 2012.

Draw processed December 2012.

Balance remaining of \$29.36 recaptured for reallocation to another project December 31, 2012.

WAVI has 13 units with 39 beds. In addition to housing violtims of domestic violence they provided education about domestic violence to 5,762

people in the community (YTD November 2012)

PGM Year:

Project: 0013 - Behavlor Management Systems

IDIS Activity: 396 - BMS - Medications Program

Objective: Status: Create suitable living environments Open

Location: 111 North St Rapid City, SD 57701-1163 Affordability Outcome:

Matrix Code: Mental Health Services (050) National Objective: LMC

Description: Initial Funding Date: 09/11/2012

38,099.53

Financing

Funding will be used for an FTE to provide assistance to clients applying for free medications from the

Pharmeceutical companies.

Funded Amount 42,574.00 The program makes it possible for very low and no income people with mental health issues to access the drugs needed to help stabilize them so they can be productive.

Drawn Thru Program Year: 38,099.53

Drawn In Program Year: Proposed Accomplishments

People (General): 50 Actual Accomplishments

Market and the de		Owner		Renter		Total		Person	
Number assisted:	Total	Hispanic	Total	Hispanic	Total	Hispanic	Total	Hispanic	
White:	0	0	0	0	0	0	703	0	
Black/African American:	0	0	0	0	0	0	11	0	
Asian:	0	0	0	0	0	0	1	0	
American Indian/Alaskan Native:	0	0	0	0	0	0	20	0	
Native Hawaiian/Other Pacific Islander:	0	0	0	0	0	0	7	0	
American Indian/Alaskan Native & White:	0	0	0	0	0	0	0	0	
Asian White:	0	0	0	0	0	0	0	0	
Black/African American & White:	0	0	0	0	0	0	0	0	
American Indian/Alaskan Native & Black/African American:	0	0	0	0	0	0	2	0	
Other multi-radial:	0	0	0	0	0	0	4	0	
Asian/Pacific Islander:	0	0	0	0	0	0	0	0	
Hispanic:	0	0	0	0	0	0	0	0	
Total:	0	0	0	0	0	0	748	0	
Female-headed Households:	0		0		0				

Income Category:				
• •	Owner	Renter	Total	Person
Extremely Low	0	0	0	537
Low Mod	0	0	0	153
Moderate	0	0	0	52
Non Low Moderate	0	0	0	6
Total	0	0	0	748
Percent Low/Mod				99.2%

Annual Accomplishments

Years	Accomplishment Narrative	# Benefitting
2012	Accomplishment Totals: Apr#63; May#79; Jun#76; July#53; Aug#65; Sep#53; Oct#67; Nov#67; Dec#54; Jan#59; Feb#72; Mar#40; YTD Total = 748	
	New Client Totals: Apr#62; May#49; Jun#46; July#15; Aug#16; Sept#12; Oct#15; Nov#12; Dec#11; Jan13#; Feb14#; Mar#5; YTD Total = 270 Returning Client Totals: Apr#1; May#30; Jun#30; July#38; Aug#49; Sept#41; Oct#52; Nov#55; Dec#43; Jan45#; Feb#58; Mar#35; YTD Total = 477	
	Clients who Suffer Negative Setbacks: Apr#0; May#3; Jun#5; July#6; Aug#3; Sept#2; Oct#3; Nov#1; Dec#0; Jan#1; Feb#3; Mar#0; YTD Total = 27	
	Total \$\$ Pennington Co PAP 8 Samples Received: Apr\$121,392.83; May\$128,105.59; Jun\$124,986.15; July\$113,328; Aug\$140,682.46; Sept\$96,416.66; Oct\$125,392.53; Nov\$109,754.39; Dec\$123,130.76; Jan\$112,093.50; Feb\$103,555.32; Mar\$154,435.45; YTD Total = \$1,453,273.66	

PGM Year: 2012

Project: 0014 - Dakota Plains Legal Services

IDIS Activity: 397 - DPLS - Civil Legal Services for LMI People

Status: Completed 2/12/2013 12:00:00 AM

528 Kansas City St Rapid City, SD 57701-5036 Location:

08/14/2012

Objective: Create suitable living environments Outcome: Affordability

Matrix Code: Legal Services (05C)

National Objective: LMC

Funding will be used to provide civil legal services to the elderly, homeless, victims of domestic violence, disabled and low-to-moderate income residents of Rapid City.

Description:

Initial Funding Date:

Financing

5,000.00 Funded Amount Drawn Thru Program Year: 5,000.00

Drawn In Program Year: 5,000.00

Proposed Accomplishments

People (General): 200
Actual Accomplishments

Actual Accomplianments									
lumber assisted:	Owner		Renter		Total		Person		
Number assisted.	Total	Hispanic	Total	Hispanic	Total	Hispanic	Total	Hispanic	
White:	0	0	0	0	0	0	60	0	
Black/African American:	0	0	0	0	0	0	7	0	
Asian:	0	0	0	0	0	0	0	0	
American Indian/Alaskan Native:	0	0	0	0	0	0	56	0	
Native Hawaiian/Other Pacific Islander:	0	0	0	0	0	0	0	0	
American Indian/Alaskan Native & White:	0	0	0	0	0	0	0	0	

178

Asian White:	0	0	0	0	0	0	0	0
Black/African American & White:	0	0	0	0	0	0	0	0
American Indian/Alaskan Native & Black/African American:	0	0	0	0	0	0	0	0
Other multi-racial:	0	0	0	0	0	0	0	0
Asian/Pacific Islander:	0	0	0	0	0	0	0	0
Hispanic:	0	0	0	0	0	0	0	0
Total:	0	0	0	0	0	0	123	0
Female-headed Households:	0		0		0			

Income Category: Owner Renter Total Person Extremely Low 0 0 55 0 Low Mod 0 0 0 51 0 0 17 Moderate 0 Non Low Moderate 0 0 0 0 Total 0 0 0 123 Percent Low/Mod 100.0%

Annual Accomplishments

Benefitting Years Accomplishment Narrative

2012 Accomplishments through Apr#15; May#10, Jun#3; July#7; Aug#17; Sept#5; Oct#8; Nov#11; Dec#18; Jan#5; Feb#12; Mar#12; YTD Total =

42 people avoided homelessness as a result of the legal services.

123 people had a positive outcome to their legal issues.

PGM Year:

0015 - HELP! Line Center - 211 Project: IDIS Activity: 398 - HelpLine 211 Service

Status: Completed 3/1/2013 12:00:00 AM Objective: Location: 1000 N West Ave Ste 310 Sloux Falls, SD 57104-1314 Outcome:

Matrix Code: Public Services (General) (05)

Availability/accessibility

Create suitable living environments

violence, homeless, migrant workers, and other eligible categories.

Funding will be used to provide HelpLine 211 service and referalls for Rapid City Residents accessing

services that serve "presumed low income" clienteles that include: elderly, disabled, victims of domestic

National Objective: LMC

Description: Initial Funding Date: 09/11/2012

Financing

Funded Amount 5.000.00 Drawn Thru Program Year: 5,000.00

Drawn In Program Year: 5,000.00

Proposed Accomplishments

People (General): 850

Actual Accomplishments

Renter Total Person Owner Number assisted: Total Hispanic Total Hispanic Total Hispanic Total Hispanic

179

White:	0	0	0	0	0	0	385	0
Black/African American:	0	0	0	0	0	0	0	0
Asian:	0	0	0	0	0	0	0	0
American Indian/Alaskan Native:	0	0	0	0	0	0	36	0
Native Hawaiian/Other Pacific Islander:	0	0	0	0	0	0	0	0
American Indian/Alaskan Native & White:	0	0	0	0	0	0	22	0
Asian White:	0	0	0	0	0	0	0	0
Black/African American & White:	0	0	0	0	0	0	0	0
American Indian/Alaskan Native & Black/African American:	0	0	0	0	0	0	1	0
Other multi-racial:	0	0	0	0	0	0	13	0
Asian/Pacific Islander:	0	0	0	0	0	0	0	0
Hispanic:	0	0	0	0	0	0	0	0
Total:	0	0	0	0	0	0	457	0
Female-headed Households:	0		0		0			

Income Category:	Owner	Renter	Total	Persor
Extremely Low	0	0	0	0
Low Mod	0	0	0	0
Moderate	0	0	0	457
Non Low Moderate	0	0	0	0
Total	0	0	0	457
Percent Low/Mod				100.0%

Annual Accomplishments

Years	•	Narrative				# Benefitting		
2012	Accomplishment Narrative # Benefitting 211 HelpLine Center provided FY2012 referrals to the following presumed low income clientele: Domestic Violence: Apr#16; May#10; Jun#14; Jul#7; Aug#8; Sepl#9; Oct#10; Nov#8; Dec#4; Jan#8; Feb#6; Mar#8; YTD Total:108 Elderly services: Apr#10; May#6; Jun#13; Jul#8; Aug#12; Sepl#9; Oct#7; Nov#5; Dec#4; Jan#3; Feb#1; Mar#0; YTD Total:73 Disabled services: Apr#1; May#4; Jun#7; Jul#10; Aug#4; Sepl#0; Oct#7; Nov#5; Dec#0; Jan#3; Feb#3; Mar#1; YTD Total:34 Homeless service/shelter: Apr#12; May#6; Jun#19; Jul#14; Aug#6; Sepl#3; Oct#26; Nov#11; Dec#16; Jan#14; Feb#16; Mar#16; YTD Total:236 Literacy services: Apr#1; May#0; Jun#0; Jul#0; Aug#0; Sepl#0; Oct#0; Nov#1; Dec#1; Jan#1; Feb#0; Mar#0; YTD Total:4 AIDS services: Apr#0; May#0; Jun#0; Jul#1; Aug#0; Sepl#0; Oct#0; Nov#0; Dec#0; Jan#0; Jan#0; Mar#0; YTD Total:1 Migrant Farm: Apr#1; May#0; Jul#0; Jul#0; Jul#0; Sepl#0; Oct#0; Nov#0; Dec#0; Jan#0; Feb#0; Mar#0; YTD Total:1							
PGM Year:	2012							
Project:	0016 - Salvation Army							
IDIS Activity:	399 - Salvation Army - Utility Assistance							
Status: Location:	Open 405 N Cherry Ave	Rapid City, SD 57701-1600	Objective: Outcome: Matrix Code:	Provide decent affordable housing Affordability Subsistence Payment (05Q)	National Objective:	LMC		
Initial Funding Date: 09/11/2012 Financing		Description: Funding will b	e used to provide utility assistance to low	v-to-moderate income househ	olds.			

Funded Amount 8,000.00 Drawn Thru Program Year: 7,919.74 Drawn In Program Year: 7,919.74

Proposed Accomplishments People (General): 80

Actual Accomplishments

Number assisted: White: Black/African American: Asian: American Indian/Alaskan Native: Native Hawailan/Other Pacific Islander: American Indian/Alaskan Native & White: Asian White: Asian White: Black/African American & White: American Indian/Alaskan Native & Black/African American: Other multi-racial: Asian/Pacific Islander: Hispanic:	Owner		Renter		Total		Person	
Number assisted:	Total	Hispanic	Total	Hispanic	Total	Hispanic	Total	Hispanic
White:	0	0	0	0	0	0	27	0
Black/African American:	0	0	0	0	0	0	0	0
Asian:	0	0	0	0	0	0	0	0
American Indian/Alaskan Native:	0	0	0	0	0	0	34	0
Native Hawaiian/Other Pacific Islander:	0	0	0	0	0	0	0	0
American Indian/Alaskan Native & White:	0	0	0	0	0	0	0	0
Asian White:	0	0	0	0	0	0	0	0
Black/African American & White:	0	0	0	0	0	0	0	0
American Indian/Alaskan Native & Biack/African American:	0	0	0	0	0	0	0	0
Other multi-radal:	0	0	0	0	0	0	1	0
Asian/Pacific Islander:	0	0	0	0	0	0	0	0
Hispanic:	0	0	0	0	0	0	0	0
Total:	0	0	0	0	0	0	62	0

Female-headed Households:

Income Category:	Owner	Renter	Total	Person
Extremely Low	0	0	0	56
Low Mod	0	0	0	3
Moderate	0	0	0	3
Non Low Moderate	0	0	0	0
Total	0	0	0	62
Percent Low/Mod				100.0%

Annual Accomplishments

Benefitting Accomplishment Narrative

2012

Clients assisted with utility assistance:
May 2012- 8/51066.88; Jun 2012- 5/5555.51; Jul 2012- 16/51759.27; Aug 2012- 22/53274.96; Sept 2012- 11/\$1293.08; Oct 2012-0; Nov 2012-0; Dec. 2012-0; Jan 2013-0; Feb 2013-0; Mar 2013-0; YTD total for CDBG Funded Assistance = 62

Salvation Army used CDBG funds to leverage other local funds to assist a total of 102 households with delinquent utility bills and 2 households with delinquent rent.

PGM Year: 2012

Project: 0017 - Volunteers of America - Dakotas IDIS Activity: 400 - VOA Rent Assistance Program

Status: Completed 2/5/2013 12:00:00 AM

24 E New York St Rapid City, SD 57701-1566 Location:

Objective: Provide decent affordable housing

Outcome: Affordability

Matrix Code: Subsistence Payment (05Q) National Objective: LMC

Description:

Funding will be used to provide rent assistance to help homeless access housing or to prevent homelessness due to delinquent rent for low-to-moderate income households.

Initial Funding Date: 09/11/2012

Financing

Funded Amount 6,519.00 Drawn Thru Program Year: 6,519.00 Drawn In Program Year: 6,519.00

Proposed Accomplishments

People (General): 8 Actual Accomplishments

Actual Accomplishments)wner	Rent	er ne		Total	Pr	erson
Number assisted:	Total	Hispanic	Total	Hispanic	Total	Hispanic	Total	Hispanic
White:	0	0	0	0	0	0	2	0
Black/African American:	0	0	0	0	0	0	1	0
Asian:	0	0	0	0	0	0	0	0
American Indian/Alaskan Native:	0	0	0	0	0	0	4	0
Native Hawaiian/Other Pacific Islander:	0	0	0	0	0	0	0	0
American Indian/Alaskan Native & White:	0	0	0	0	0	0	0	0
Asian White:	0	0	0	0	0	0	0	0
Black/African American & White:	0	0	0	0	0	0	0	0
American Indian/Alaskan Native & Black/African American:	0	0	0	0	0	0	0	0
Other multi-racial:	0	0	0	0	0	0	0	0
Asian/Pacific Islander:	0	0	0	0	0	0	0	0
Hispanic:	0	0	0	0	0	0	0	0
Total:	0	0	0	0	0	0	7	0
Female-headed Households:	0		0		0			

Female-headed Households:

Income Category:

	Owner	Renter	Total	Person
Extremely Low	0	0	0	5
Low Mod	0	0	0	2
Moderate	0	0	0	0
Non Low Moderate	0	0	0	0
Total	0	0	0	7
Percent Low/Mod				100.0%

Annual Accomplishments

Benefitting Years Accomplishment Narrative

Description:

2012 Receiving Assistance - Totals: Oct#2; Nov#3; Dec#2; Jan#0; Feb#0; Mar#0; YTD Total = 7

PGM Year:

Project: 0018 - Working Against Violence, Inc. (WAVI)

IDIS Activity: 401 - WAVI - Shelter Services

Completed 1/3/2013 12:00:00 AM Status: Objective: Provide decent affordable housing

Location: 527 Quincy St Rapid City, SD 57701-3627 Outcome: Affordability

Matrix Code: Battered and Abused Spouses (05G) National Objective: LMC

Funding will be used for salaries for shelter case managers providing services and referrals to victims of domestic violence.

Initial Funding Date: 09/11/2012

Financing

Funded Amount 5,000.00 Drawn Thru Program Year: 5,000.00

5,000.00 Drawn In Program Year:

Proposed Accomplishments People (General): 2,296

Actual Accomplishments

Winite: White: Black/African American: Asian: American Indian/Alaskan Native: Native Hawailan/Other Pacific Islander: American Indian/Alaskan Native & White: Asian White: Black/African American & White: American Indian/Alaskan Native & Black/African American: Other multi-racial: Asian/Pacific Islander: Hispanic: Total:	Owner Renter		Total		Person			
Number assisted:	Total	Hispanic	Total	Hispanic	Total	Hispanic	Total	Hispanic
White:	0	0	0	0	0	0	623	9
Black/African American:	0	0	0	0	0	0	26	1
Asian:	0	0	0	0	0	0	5	0
American Indian/Alaskan Native:	0	0	0	0	0	0	1,090	16
Native Hawaiian/Other Pacific Islander:	0	0	0	0	0	0	21	0
American Indian/Alaskan Native & White:	0	0	0	0	0	0	0	0
Asian White:	0	0	0	0	0	0	0	0
Black/African American & White:	0	0	0	0	0	0	0	0
American Indian/Alaskan Native & Black/African American:	0	0	0	0	0	0	0	0
Other multi-racial:	0	0	0	0	0	0	155	0
Asian/Pacific Islander:	0	0	0	0	0	0	0	0
Hispanic:	0	0	0	0	0	0	0	0
Total:	0	0	0	0	0	0	1,920	26
Female-headed Households:	0		0		0			

Female-headed Households:

Income Category: Total Person Extremely Low 0 0 0 1,920 0 Low Mod 0 0 0 Moderate 0 0 Non Low Moderate 0 0

183

Total 0 0 0 1,920 Percent Low/Mod 100.0%

Annual Accomplishments

Years Accomplishment Narrative # Benefitting 2012 April 2012 - Assistance provided to 104 domestic violence clients. May 2012 - Assistance provided to 98 domestic violence clients. June 2012 - Assistance provided to 134 domestic violence clients.
July 1-14 2012 - Assistance provided to 78 domestic violence clients.
July 1-14 2012 - Assistance provided to 78 domestic violence clients.
July 15-Sept. 16,2012 - Assistance provided to 224 domestic violence clients.
Sept 17-30,2012 - Assistance provided to 46 domestic violence clients. Oct 1-30,2012 - Assistance provided to 243 domestic violence clients. Nov 1-18,2012 - Assistance provided to 145 domestic violence clients. Nov 19-30,2012 - Assistance provided to 93 domestic violence clients. Dec, 2012 - Assistance provided to 241 domestic violence clients. Jan, 2013 - Assistance provided to 186 domestic violence clients. Feb, 2013 - Assistance provided to 151 domestic violence clients.

Mar, 2013 - Assistance provided to 177 domestic violence clients YTD Total 1920 Intake forms completed.

YTD Total 505 receiving shelter for domestic violence.

YTD 7158 People have received education about domestic violence.

PGM Year:

Project: 0019 - Youth & Family Services

IDIS Activity: 402 - YFS - Counseling and Intervention Services

Completed 2/20/2013 12:00:00 AM Status:

Location: 202 E Adams St Rapid City, SD 57701-1261

Objective: Create suitable living environments Outcome: Affordability

Matrix Code: Youth Services (05D)

National Objective: LMC

Description: Initial Funding Date: 08/14/2012 Funding will be used to provide counseling and intervention services for youth and their families.

Financing

5,000.00

Funded Amount Drawn Thru Program Year: 5,000.00 Drawn In Program Year: 5.000.00

Proposed Accomplishments

People (General): 30

Actual Accomplianments						_			
Number assisted:	(Owner	Rent	er		Total	P	erson	
Number assisted.	Total	Hispanic	Total	Hispanic	Total	Hispanic	Total	Hispanic	
White:	0	0	0	0	0	0	23	1	
Black/African American:	0	0	0	0	0	0	0	0	
Asian:	0	0	0	0	0	0	0	0	
American Indian/Alaskan Native:	0	0	0	0	0	0	0	0	
Native Hawaiian/Other Pacific Islander:	0	0	0	0	0	0	0	0	
American Indian/Alaskan Native & White:	0	0	0	0	0	0	0	0	

Asian White:	0	0	0	0	0	0	0	0
Black/African American & White:	0	0	0	0	0	0	0	0
American Indian/Alaskan Native & Black/African American:	0	0	0	0	0	0	0	0
Other multi-radal:	0	0	0	0	0	0	0	0
Asian/Pacific Islander:	0	0	0	0	0	0	0	0
Hispanic:	0	0	0	0	0	0	0	0
Total:	0	0	0	0	0	0	23	1
	_		_		_			

Female-headed Households:

Income Category:	Owner	Renter	Total	Person
Extremely Low	0	0	0	8
Low Mod	0	0	0	15
Moderate	0	0	0	0
Non Low Moderate	0	0	0	0
Total	0	0	0	23
Percent Low/Mod				100.0%

Annual Accomplishments

Years	Accomplishment Narrative	# Benefitting				
2012	July 2012 - Counseling provided for 2 clients; August 2012 - Counseling provided for 4 clients; Sept 2012 - Counseling provided for 3 clients; Oct 2012 - Counseling provided for 5 clients; Nov 2012 - Counseling provided for 5 clients;					
	Dec 2012 - Counseling provided for 5 clients; Jan 2013 - Counseling provided for 5 clients; Jeb 2013 - No Clients Listed - Funding Complete Mar 2013 - No Clients Listed - Funding Complete					

Total Funded Amount: \$5,976,343.54

Total Drawn Thru Program Year: \$5,761,047.37

Total Drawn In Program Year: \$653,069.26

IDIS U.S. DEPARTMENT OF HOUSING AND URBAN DEVELOPMENT

DATE: 7/1/2013

TIME: 3:03:29 PM

OFFICE OF COMMUNITY PLANNING AND DEVELOPMENT

PAGE: 1/4

PR06 - Summary of Consolidated Plan Projects for Report

Year

		Year					
Plan IDIS Year Projec	of Project Title and Description		Program	Project Estimate	Committed Amount	Amount Drawn Thru Report Year	Amount Available to Draw
2012 1	Administration	Program administration of Community Development Block Grant Funds.	CDBG	\$93,986.00	\$107,646.00	\$43,004.01	\$64,641.99
2	Neighborhood Restoration Loan Program	Rehabilitation Loan/Grant program for low-to- moderate income owner occupied properties within the corporate limits of Rapid City, SD.	CDBG	\$56,000.00	\$56,000.00	\$23,179.06	\$32,820.94
3	Black Hills Area Habitat for Humanity	Property acquisition and/or infrastructure costs for construction/rehab of housing for low to moderate income households.	CDBG	\$0.00	\$35,000.00	\$23,397.00	\$11,603.00
4	Dakota Land Trust	Property acquisition for new construction of low-to- moderate income housing to be placed in the Dakota Land Trust to preserve long term affordability.	CDBG	\$0.00	\$55,000.00	\$42,522.75	\$12,477.25
5	Rapid City Community Development Corporation	on Down payment and closing cost assistance for home purchase, property acquisition for construction, or rehabilitation of properties for sale to low income households.	CDBG	\$5,250.00	\$35,000.00	\$5,250.00	\$29,750.00
6	Teton Coalition	Down payment and closing cost assistance for home purchases for low income households.	CDBG	\$0.00	\$35,000.00	\$0.00	\$35,000.00
7	Canyon Lake Senior Center	Funds will be used to replace deteriorating wooden framed windows in the main room and annex with more energy efficient double pane windows.	CDBG	\$0.00	\$50,000.00	\$48,386.51	\$1,613.49
8	Corner Stone Rescue Mission	Replacement of the lift station for water/sewer line.	CDBG	\$0.00	\$112,690.71	\$112,690.71	\$0.00
9	Goodwill Industries - Wall Street Mission	Install new handicap accessible entrance and/or electrical work for new vestibule lighting and outlets.	CDBG	\$5,000.00	\$5,000.00	\$5,000.00	\$0.00
10	Lutheran Social Services - Stepping Stones	Rehab apartments to install energy efficient windows and new airconditioners.	CDBG	\$0.00	\$6,445.00	\$6,445.00	\$0.00
11	Minneluzahan Senior Center	Funding will be used to replace five (5) rooftop air conditioners and heating units.	CDBG	\$70,000.00	\$70,000.00	\$60,183.25	\$9,816.75
12	Working Against Violence, Inc. (WAVI)	Funds will be used for salaries for shelter advocates, and/or utilities, and/or printing costs for Survivors Handbooks.	CDBG	\$0.00	\$1,970.64	\$1,970.64	\$0.00
13	Behavior Management Systems	THE FUNDS WILL BE USED TO PROVIDE A FTE TO APPLY FOR GRANTS FROM THE PHARMACUETICAL COMPANIES FOR MEDICATIONS FOR THE HOMELESS AND MENTALLY ILL WHO NEED PRESCRIPTION DRUGS AND CAN NOT AFFORD THEM.	CDBG		\$42,574.00	\$38,099.53	• • • • • • • • • • • • • • • • • • • •
14	Dakota Plains Legal Services	Provide civil legal services to low income, elderly, victims of domestic violence and homeless people.	CDBG	\$0.00	\$5,000.00	\$5,000.00	\$0.00

IDIS

Dakota Land Trust

Teton Coalition

8 9

Canyon Lake Senior Center

Comer Stone Rescue Mission

12 Working Against Violence, Inc. (WAVI)

11 Minneluzahan Senior Center

13 Behavlor Management Systems

14 Dakota Plains Legal Services

Goodwill Industries - Wall Street Mission

Lutheran Social Services - Stepping Stones

U.S. DEPARTMENT OF HOUSING AND URBAN DEVELOPMENT

DATE: 7/1/2013

TIME: 3:03:29 PM

PAGE: 2/4

OFFICE OF COMMUNITY PLANNING AND DEVELOPMENT

PR06 - Summary of Consolidated Plan Projects for Report

		Year				
Plan IDI8 Year Proj	 eot Project Title and Description		Program	Amount Drawn in Report Year		
2012 1	Administration	Program administration of Community Development Block Grant Funds.	CDBG	\$43,004.01		
2	Neighborhood Restoration Loan Program	Rehabilitation Loan/Grant program for low-to- moderate income owner occupied properties within the corporate limits of Rapid City, SD.	CDBG	\$23,179.06		
	Disck Lille Area Unblist for Liveanity	Property acquisition and/or infrastructure costs for	CDBG	\$23,397,00		

PHARMACUETICAL COMPANIES FOR MEDICATIONS FOR THE HOMELESS AND MENTALLY ILL WHO NEED PRESCRIPTION DRUGS AND CAN NOT AFFORD THEM.

Provide civil legal services to low income, elderly, CDBG

victims of domestic violence and homeless people.

\$5,000.00

U.S. DEPARTMENT OF HOUSING AND URBAN DATE: 7/1/2013
DEVELOPMENT

OFFICE OF COMMUNITY PLANNING AND DEVELOPMENT

IDIS

TIME: 3:03:29 PM

PAGE: 3/4

PR06 - Summary of Consolidated Plan Projects for Report

Year

Plan IDIS Year Proje	ot Project Title and Description		Program	Project Estimate	Committed Amount	Amount Drawn Thru Report Year	Amount Available to Draw
2012 15	HELP! Line Center - 211	Provides resource information on non-profit organizations, social services and government programs to help low to moderate income people access needed services.	CDBG	\$0.00	\$5,000.00	\$5,000.00	\$0.00
16	Salvation Army	Provide rent, past due rent and mortgage payments, deposits, and utility funds to prevent or end homelessness.	CDBG	\$0.00	\$8,000.00	\$7,919.74	\$80.26
17	Volunteers of America - Dakotas	Funding will provide short-term rental assistance to low-to-moderate income people to prevent homelessness or provide housing for homeless people.	CDBG	\$6,519.00	\$6,519.00	\$6,519.00	\$0.00
18	Working Against Violence, Inc. (WAVI)	Funds will be used for salaries for shelter advocates, and/or utilities, and/or printing costs for Survivors Handbooks.	CDBG	\$0.00	\$5,000.00	\$5,000.00	\$0.00
19	Youth & Family Services	Counseling fees to assistance clients who lack insurance or other coverage and cannot afford to pay the full fee.	CDBG	\$0.00	\$5,000.00	\$5,000.00	\$0.00

IDIS U.S. DEPARTMENT OF HOUSING AND URBAN DATE: 7/1/2013

DEVELOPMENT

TIME: 3:03:29 PM

OFFICE OF COMMUNITY PLANNING AND DEVELOPMENT

PAGE: 4/4

PR06 - Summary of Consolidated Plan Projects for Report

Year

Plan IDIS Year Proje	ect Project Title and Description		Program	Amount Drawn In Report Year
2012 15	HELP! Line Center - 211	Provides resource information on non-profit organizations, social services and government programs to help low to moderate income people access needed services.	CDBG	\$5,000.00
16	Salvation Army	Provide rent, past due rent and mortgage payments, deposits, and utility funds to prevent or end homelessness.	CDBG	\$7,919.74
17	Volunteers of America - Dakotas	Funding will provide short-term rental assistance to low-to-moderate income people to prevent homelessness or provide housing for homeless people.	CDBG	\$6,519.00
18	Working Against Violence, Inc. (WAVI)	Funds will be used for salaries for shelter advocates, and/or utilities, and/or printing costs for Survivors Handbooks.	CDBG	\$5,000.00
19	Youth & Family Services	Counseling fees to assistance clients who lack insurance or other coverage and cannot afford to pay the full fee.	CDBG	\$5,000.00



U.S. Department of Housing and Urban Development Office of Community Planning and Development Integrated Disbursement and Information System CDBG Summary of Accomplishments Program Year: 2012

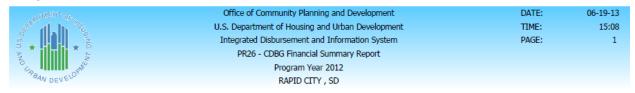
06-13-13 DATE: TIME PAGE:

14:34

RAPID CITY

Count of CDBG Activities with Disbursements by Activity Group & Matrix Code

Activity Group	Activity Category	Underway Count	Underway Activities Disbursed	Completed Count	Completed Activities Disbursed	Program Year Count	Total Activities Disbursed
Acquisition	Acquisition of Real Property (01)	12	\$121,169.75	1	\$0.00	13	\$121,169.75
	Total Acquisition	12	\$121,169.75	1	\$0.00	13	\$121,169.75
Housing	Direct Homeownership Assistance (13)	5	\$36,725.67	1	\$0.00	6	\$36,725.67
	Rehab; Single-Unit Residential (14A)	4	\$45,832.70	2	\$11,557.92	6	\$57,390.62
	Rehab; Multi-Unit Residential (148)	0	\$0.00	3	\$5,703.00	3	\$5,703.00
	Rehabilitation Administration (14H)	1	\$0.00	0	\$0.00	1	\$0.00
	Total Housing	10	\$82,558.37	6	\$17,260.92	16	\$99,819.29
Public Facilities and Improvement	Public Facilities and Improvement (General) (03)	0	\$0.00	2	\$5,000.00	2	\$5,000.00
	Senior Centers (03A)	1	\$60,183.25	2	\$48,386.51	3	\$108,569.76
	Homeless Facilities (not operating costs) (03C)	0	\$0.00	4	\$121,106.38	4	\$121,106.35
	Abused and Neglected Children Facilities (03Q)	1	\$4,855.00	0	\$0.00	1	\$4,855.00
	Total Public Facilities and Improvements	2	\$65,038.25	8	\$174,492.86	10	\$239,531.11
Public Services	Public Services (General) (05)	0	\$0.00	2	\$5,000.00	2	\$5,000.00
	Legal Services (05C)	0	\$0.00	2	\$5,000.00	2	\$5,000.00
	Youth Services (05D)	0	\$0.00	4	\$5,083.75	4	\$5,083.75
	Battered and Abused Spouses (DSG)	0	\$0.00	2	\$5,000.00	2	\$5,000.00
	Health Services (05M)	0	\$0.00	1	\$0.00	1	\$0.00
	Mental Health Services (050)	1	\$38,099.53	1	\$2,251.82	2	\$40,351.35
	Subsistence Payment (05Q)	2	\$13,021.14	3	\$6,519.00	5	\$19,540.14
	Homeownership Assistance (not direct) (DSR)	0	\$0.00	1	\$0.00	1	\$0.00
	Total Public Services	3	\$51,120.67	16	\$28,854.57	19	\$79,975.24
General Administration and	General Program Administration (21A)	2	\$112,573.87	1	\$0.00	3	\$112,573.87
Planning	Submissions or Applications for Federal Program (21E)	1	\$0.00	0	\$0.00	1	\$0.00
	Total General Administration and Planning	3	\$112,573.87	1	\$0.00	4	\$112,573.87
Grand Total		30	\$432,460.91	32	\$220,608.35	62	\$653,069.26



PART I: SUMMARY OF CDBG RESOURCES	
01 UNEXPENDED CDBG FUNDS AT END OF PREVIOUS PROGRAM YEAR	440,552.73
02 ENTITLEMENT GRANT	465,934.00
03 SURPLUS URBAN RENEWAL	0.00
04 SECTION 108 GUARANTEED LOAN FUNDS	0.00
05 CURRENT YEAR PROGRAM INCOME	100,263.15
05a CURRENT YEAR SECTION 108 PROGRAM INCOME (FOR SI TYPE)	0.00
06 RETURNS	0.00
07 ADJUSTMENT TO COMPUTE TOTAL AVAILABLE	0.00
08 TOTAL AVAILABLE (SUM, LINES 01-07)	1,006,749.88
PART II: SUMMARY OF CDBG EXPENDITURES	
09 DISBURSEMENTS OTHER THAN SECTION 108 REPAYMENTS AND PLANNING/ADMINISTRATION	540,495.39
10 ADJUSTMENT TO COMPUTE TOTAL AMOUNT SUBJECT TO LOW/MOD BENEFIT	0.00
11 AMOUNT SUBJECT TO LOW/MOD BENEFIT (LINE 09 + LINE 10)	540,495.39
12 DISBURSED IN IDIS FOR PLANNING/ADMINISTRATION	112,573.87
13 DISBURSED IN IDIS FOR SECTION 108 REPAYMENTS	0.00
14 ADJUSTMENT TO COMPUTE TOTAL EXPENDITURES	0.00
15 TOTAL EXPENDITURES (SUM, LINES 11-14)	653,069.26
16 UNEXPENDED BALANCE (LINE 08 - LINE 15)	353,680.62
PART III: LOWMOD BENEFIT THIS REPORTING PERIOD	
17 EXPENDED FOR LOW/MOD HOUSING IN SPECIAL AREAS	0.00
18 EXPENDED FOR LOW/MOD MULTI-UNIT HOUSING	0.00
19 DISBURSED FOR OTHER LOW/MOD ACTIVITIES	534,792.39
20 ADJUSTMENT TO COMPUTE TOTAL LOW/MOD CREDIT	0.00
21 TOTAL LOW/MOD CREDIT (SUM, LINES 17-20)	534,792.39
22 PERCENT LOW/MOD CREDIT (LINE 21/LINE 11)	98.94%
LOW/MOD BENEFIT FOR MULTI-YEAR CERTIFICATIONS	
23 PROGRAM YEARS(PY) COVERED IN CERTIFICATION	PY: 2012 PY: PY:
23 PROGRAM YEARS(PY) COVERED IN CERTIFICATION 24 CUMULATIVE NET EXPENDITURES SUBJECT TO LOW/MOD BENEFIT CALCULATION	0.00
23 PROGRAM YEARS(PY) COVERED IN CERTIFICATION 24 CUMULATIVE NET EXPENDITURES SUBJECT TO LOW/MOD BENEFIT CALCULATION 25 CUMULATIVE EXPENDITURES BENEFITING LOW/MOD PERSONS	0.00 0.00
23 PROGRAM YEARS(PY) COVERED IN CERTIFICATION 24 CUMULATIVE NET EXPENDITURES SUBJECT TO LOW/MOD BENEFIT CALCULATION 25 CUMULATIVE EXPENDITURES BENEFITING LOW/MOD PERSONS 26 PERCENT BENEFIT TO LOW/MOD PERSONS (LINE 25/LINE 24)	0.00
23 PROGRAM YEARS(PY) COVERED IN CERTIFICATION 24 CUMULATIVE NET EXPENDITURES SUBJECT TO LOW/MOD BENEFIT CALCULATION 25 CUMULATIVE EXPENDITURES BENEFITING LOW/MOD PERSONS 26 PERCENT BENEFIT TO LOW/MOD PERSONS (LINE 25/LINE 24) PART IV: PUBLIC SERVICE (PS) CAP CALCULATIONS	0.00 0.00 0.00%
23 PROGRAM YEARS(PY) COVERED IN CERTIFICATION 24 CUMULATIVE NET EXPENDITURES SUBJECT TO LOW/MOD BENEFIT CALCULATION 25 CUMULATIVE EXPENDITURES BENEFITING LOW/MOD PERSONS 26 PERCENT BENEFIT TO LOW/MOD PERSONS (LINE 25/LINE 24) PART IV: PUBLIC SERVICE (PS) CAP CALCULATIONS 27 DISBURSED IN IDIS FOR PUBLIC SERVICES	0.00 0.00 0.00% 79,975.24
23 PROGRAM YEARS(PY) COVERED IN CERTIFICATION 24 CUMULATIVE NET EXPENDITURES SUBJECT TO LOW/MOD BENEFIT CALCULATION 25 CUMULATIVE EXPENDITURES BENEFITING LOW/MOD PERSONS 26 PERCENT BENEFIT TO LOW/MOD PERSONS (LINE 25/LINE 24) PART IV: PUBLIC SERVICE (PS) CAP CALCULATIONS 27 DISBURSED IN IDIS FOR PUBLIC SERVICES 28 PS UNLIQUIDATED OBLIGATIONS AT END OF CURRENT PROGRAM YEAR	0.00 0.00 0.00% 79,975.24 8,019.89
23 PROGRAM YEARS(PY) COVERED IN CERTIFICATION 24 CUMULATIVE NET EXPENDITURES SUBJECT TO LOW/MOD BENEFIT CALCULATION 25 CUMULATIVE EXPENDITURES BENEFITING LOW/MOD PERSONS 26 PERCENT BENEFIT TO LOW/MOD PERSONS (LINE 25/LINE 24) PART IV: PUBLIC SERVICE (PS) CAP CALCULATIONS 27 DISBURSED IN IDIS FOR PUBLIC SERVICES 28 PS UNLIQUIDATED OBLIGATIONS AT END OF CURRENT PROGRAM YEAR 29 PS UNLIQUIDATED OBLIGATIONS AT END OF PREVIOUS PROGRAM YEAR	0.00 0.00 0.00% 79,975.24 8,019.89 16,415.36
23 PROGRAM YEARS(PY) COVERED IN CERTIFICATION 24 CUMULATIVE NET EXPENDITURES SUBJECT TO LOW/MOD BENEFIT CALCULATION 25 CUMULATIVE EXPENDITURES BENEFITING LOW/MOD PERSONS 26 PERCENT BENEFIT TO LOW/MOD PERSONS (LINE 25/LINE 24) PART IV: PUBLIC SERVICE (PS) CAP CALCULATIONS 27 DISBURSED IN IDIS FOR PUBLIC SERVICES 28 PS UNLIQUIDATED OBLIGATIONS AT END OF CURRENT PROGRAM YEAR 29 PS UNLIQUIDATED OBLIGATIONS AT END OF PREVIOUS PROGRAM YEAR 30 ADJUSTMENT TO COMPUTE TOTAL PS OBLIGATIONS	0.00 0.00 0.00% 79,975.24 8,019.89 16,415.36 0.00
23 PROGRAM YEARS(PY) COVERED IN CERTIFICATION 24 CUMULATIVE NET EXPENDITURES SUBJECT TO LOW/MOD BENEFIT CALCULATION 25 CUMULATIVE EXPENDITURES BENEFITING LOW/MOD PERSONS 26 PERCENT BENEFIT TO LOW/MOD PERSONS (LINE 25/LINE 24) PART IV: PUBLIC SERVICE (PS) CAP CALCULATIONS 27 DISBURSED IN IDIS FOR PUBLIC SERVICES 28 PS UNLIQUIDATED OBLIGATIONS AT END OF CURRENT PROGRAM YEAR 29 PS UNLIQUIDATED OBLIGATIONS AT END OF PREVIOUS PROGRAM YEAR 30 ADJUSTMENT TO COMPUTE TOTAL PS OBLIGATIONS 31 TOTAL PS OBLIGATIONS (LINE 27 + LINE 28 - LINE 29 + LINE 30)	0.00 0.00 0.00% 79,975.24 8,019.89 16,415.36 0.00 71,579.77
23 PROGRAM YEARS(PY) COVERED IN CERTIFICATION 24 CUMULATIVE NET EXPENDITURES SUBJECT TO LOW/MOD BENEFIT CALCULATION 25 CUMULATIVE EXPENDITURES BENEFITING LOW/MOD PERSONS 26 PERCENT BENEFIT TO LOW/MOD PERSONS (LINE 25/LINE 24) PART IV: PUBLIC SERVICE (PS) CAP CALCULATIONS 27 DISBURSED IN IDIS FOR PUBLIC SERVICES 28 PS UNLIQUIDATED OBLIGATIONS AT END OF CURRENT PROGRAM YEAR 29 PS UNLIQUIDATED OBLIGATIONS AT END OF PREVIOUS PROGRAM YEAR 30 ADJUSTMENT TO COMPUTE TOTAL PS OBLIGATIONS 31 TOTAL PS OBLIGATIONS (LINE 27 + LINE 28 - LINE 29 + LINE 30) 32 ENTITLEMENT GRANT	0.00 0.00 0.00% 79,975.24 8,019.89 16,415.36 0.00 71,579.77 465,934.00
23 PROGRAM YEARS(PY) COVERED IN CERTIFICATION 24 CUMULATIVE NET EXPENDITURES SUBJECT TO LOW/MOD BENEFIT CALCULATION 25 CUMULATIVE EXPENDITURES BENEFITING LOW/MOD PERSONS 26 PERCENT BENEFIT TO LOW/MOD PERSONS (LINE 25/LINE 24) PART IV: PUBLIC SERVICE (PS) CAP CALCULATIONS 27 DISBURSED IN IDIS FOR PUBLIC SERVICES 28 PS UNLIQUIDATED OBLIGATIONS AT END OF CURRENT PROGRAM YEAR 29 PS UNLIQUIDATED OBLIGATIONS AT END OF PREVIOUS PROGRAM YEAR 30 ADJUSTMENT TO COMPUTE TOTAL PS OBLIGATIONS 31 TOTAL PS OBLIGATIONS (LINE 27 + LINE 28 - LINE 29 + LINE 30) 32 ENTITLEMENT GRANT 33 PRIOR YEAR PROGRAM INCOME	0.00 0.00 0.00% 79,975.24 8,019.89 16,415.36 0.00 71,579.77 465,934.00 10,869.53
23 PROGRAM YEARS(PY) COVERED IN CERTIFICATION 24 CUMULATIVE NET EXPENDITURES SUBJECT TO LOW/MOD BENEFIT CALCULATION 25 CUMULATIVE EXPENDITURES BENEFITING LOW/MOD PERSONS 26 PERCENT BENEFIT TO LOW/MOD PERSONS (LINE 25/LINE 24) PART IV: PUBLIC SERVICE (PS) CAP CALCULATIONS 27 DISBURSED IN IDIS FOR PUBLIC SERVICES 28 PS UNLIQUIDATED OBLIGATIONS AT END OF CURRENT PROGRAM YEAR 29 PS UNLIQUIDATED OBLIGATIONS AT END OF PREVIOUS PROGRAM YEAR 30 ADJUSTMENT TO COMPUTE TOTAL PS OBLIGATIONS 31 TOTAL PS OBLIGATIONS (LINE 27 + LINE 28 - LINE 29 + LINE 30) 32 ENTITLEMENT GRANT 33 PRIOR YEAR PROGRAM INCOME 34 ADJUSTMENT TO COMPUTE TOTAL SUBJECT TO PS CAP	0.00 0.00 0.00% 79,975.24 8,019.89 16,415.36 0.00 71,579.77 465,934.00 10,869.53 (80.26)
23 PROGRAM YEARS(PY) COVERED IN CERTIFICATION 24 CUMULATIVE NET EXPENDITURES SUBJECT TO LOW/MOD BENEFIT CALCULATION 25 CUMULATIVE EXPENDITURES BENEFITING LOW/MOD PERSONS 26 PERCENT BENEFIT TO LOW/MOD PERSONS (LINE 25/LINE 24) PART IV: PUBLIC SERVICE (PS) CAP CALCULATIONS 27 DISBURSED IN IDIS FOR PUBLIC SERVICES 28 PS UNLIQUIDATED OBLIGATIONS AT END OF CURRENT PROGRAM YEAR 29 PS UNLIQUIDATED OBLIGATIONS AT END OF PREVIOUS PROGRAM YEAR 30 ADJUSTMENT TO COMPUTE TOTAL PS OBLIGATIONS 31 TOTAL PS OBLIGATIONS (LINE 27 + LINE 28 - LINE 29 + LINE 30) 32 ENTITLEMENT GRANT 33 PRIOR YEAR PROGRAM INCOME 34 ADJUSTMENT TO COMPUTE TOTAL SUBJECT TO PS CAP 35 TOTAL SUBJECT TO PS CAP (SUM, LINES 32-34)	0.00 0.00 0.00% 79,975.24 8,019.89 16,415.36 0.00 71,579.77 465,934.00 10,869.53 (80.26) 476,723.27
23 PROGRAM YEARS(PY) COVERED IN CERTIFICATION 24 CUMULATIVE NET EXPENDITURES SUBJECT TO LOW/MOD BENEFIT CALCULATION 25 CUMULATIVE EXPENDITURES BENEFITING LOW/MOD PERSONS 26 PERCENT BENEFIT TO LOW/MOD PERSONS (LINE 25/LINE 24) PART IV: PUBLIC SERVICE (PS) CAP CALCULATIONS 27 DISBURSED IN IDIS FOR PUBLIC SERVICES 28 PS UNLIQUIDATED OBLIGATIONS AT END OF CURRENT PROGRAM YEAR 29 PS UNLIQUIDATED OBLIGATIONS AT END OF PREVIOUS PROGRAM YEAR 30 ADJUSTMENT TO COMPUTE TOTAL PS OBLIGATIONS 31 TOTAL PS OBLIGATIONS (LINE 27 + LINE 28 - LINE 29 + LINE 30) 32 ENTITLEMENT GRANT 33 PRIOR YEAR PROGRAM INCOME 34 ADJUSTMENT TO COMPUTE TOTAL SUBJECT TO PS CAP 35 TOTAL SUBJECT TO PS CAP (SUM, LINES 32-34) 36 PERCENT FUNDS OBLIGATED FOR PS ACTIVITIES (LINE 31/LINE 35)	0.00 0.00 0.00% 79,975.24 8,019.89 16,415.36 0.00 71,579.77 465,934.00 10,869.53 (80.26)
23 PROGRAM YEARS(PY) COVERED IN CERTIFICATION 24 CUMULATIVE NET EXPENDITURES SUBJECT TO LOW/MOD BENEFIT CALCULATION 25 CUMULATIVE EXPENDITURES BENEFITING LOW/MOD PERSONS 26 PERCENT BENEFIT TO LOW/MOD PERSONS (LINE 25/LINE 24) PART IV: PUBLIC SERVICE (PS) CAP CALCULATIONS 27 DISBURSED IN IDIS FOR PUBLIC SERVICES 28 PS UNLIQUIDATED OBLIGATIONS AT END OF CURRENT PROGRAM YEAR 29 PS UNLIQUIDATED OBLIGATIONS AT END OF PREVIOUS PROGRAM YEAR 30 ADJUSTMENT TO COMPUTE TOTAL PS OBLIGATIONS 31 TOTAL PS OBLIGATIONS (LINE 27 + LINE 28 - LINE 29 + LINE 30) 32 ENTITLEMENT GRANT 33 PRIOR YEAR PROGRAM INCOME 34 ADJUSTMENT TO COMPUTE TOTAL SUBJECT TO PS CAP 35 TOTAL SUBJECT TO PS CAP (SUM, LINES 32-34) 36 PERCENT FUNDS OBLIGATED FOR PS ACTIVITIES (LINE 31/LINE 35) PART V: PLANNING AND ADMINISTRATION (PA) CAP	0.00 0.00 0.00% 79,975.24 8,019.89 16,415.36 0.00 71,579.77 465,934.00 10,869.53 (80.26) 476,723.27 15.01%
23 PROGRAM YEARS(PY) COVERED IN CERTIFICATION 24 CUMULATIVE NET EXPENDITURES SUBJECT TO LOW/MOD BENEFIT CALCULATION 25 CUMULATIVE EXPENDITURES BENEFITING LOW/MOD PERSONS 26 PERCENT BENEFIT TO LOW/MOD PERSONS (LINE 25/LINE 24) PART IV: PUBLIC SERVICE (PS) CAP CALCULATIONS 27 DISBURSED IN IDIS FOR PUBLIC SERVICES 28 PS UNLIQUIDATED OBLIGATIONS AT END OF CURRENT PROGRAM YEAR 29 PS UNLIQUIDATED OBLIGATIONS AT END OF PREVIOUS PROGRAM YEAR 30 ADJUSTMENT TO COMPUTE TOTAL PS OBLIGATIONS 31 TOTAL PS OBLIGATIONS (LINE 27 + LINE 28 - LINE 29 + LINE 30) 32 ENTITLEMENT GRANT 33 PRIOR YEAR PROGRAM INCOME 34 ADJUSTMENT TO COMPUTE TOTAL SUBJECT TO PS CAP 35 TOTAL SUBJECT TO PS CAP (SUM, LINES 32-34) 36 PERCENT FUNDS OBLIGATED FOR PS ACTIVITIES (LINE 31/LINE 35) PART V: PLANNING AND ADMINISTRATION (PA) CAP 37 DISBURSED IN IDIS FOR PLANNING/ADMINISTRATION	0.00 0.00 0.00% 79,975.24 8,019.89 16,415.36 0.00 71,579.77 465,934.00 10,869.53 (80.26) 476,723.27 15.01%
23 PROGRAM YEARS(PY) COVERED IN CERTIFICATION 24 CUMULATIVE NET EXPENDITURES SUBJECT TO LOW/MOD BENEFIT CALCULATION 25 CUMULATIVE EXPENDITURES BENEFITING LOW/MOD PERSONS 26 PERCENT BENEFIT TO LOW/MOD PERSONS (LINE 25/LINE 24) PART IV: PUBLIC SERVICE (PS) CAP CALCULATIONS 27 DISBURSED IN IDIS FOR PUBLIC SERVICES 28 PS UNLIQUIDATED OBLIGATIONS AT END OF CURRENT PROGRAM YEAR 29 PS UNLIQUIDATED OBLIGATIONS AT END OF PREVIOUS PROGRAM YEAR 30 ADJUSTMENT TO COMPUTE TOTAL PS OBLIGATIONS 31 TOTAL PS OBLIGATIONS (LINE 27 + LINE 28 - LINE 29 + LINE 30) 32 ENTITLEMENT GRANT 33 PRIOR YEAR PROGRAM INCOME 34 ADJUSTMENT TO COMPUTE TOTAL SUBJECT TO PS CAP 35 TOTAL SUBJECT TO PS CAP (SUM, LINES 32-34) 36 PERCENT FUNDS OBLIGATED FOR PS ACTIVITIES (LINE 31/LINE 35) PART V: PLANNING AND ADMINISTRATION (PA) CAP 37 DISBURSED IN IDIS FOR PLANNING/ADMINISTRATION 38 PA UNLIQUIDATED OBLIGATIONS AT END OF CURRENT PROGRAM YEAR	0.00 0.00 0.00% 79,975.24 8,019.89 16,415.36 0.00 71,579.77 465,934.00 10,869.53 (80.26) 476,723.27 15.01% 112,573.87 33,649.23
23 PROGRAM YEARS(PY) COVERED IN CERTIFICATION 24 CUMULATIVE NET EXPENDITURES SUBJECT TO LOW/MOD BENEFIT CALCULATION 25 CUMULATIVE EXPENDITURES BENEFITING LOW/MOD PERSONS 26 PERCENT BENEFIT TO LOW/MOD PERSONS (LINE 25/LINE 24) PART IV: PUBLIC SERVICE (PS) CAP CALCULATIONS 27 DISBURSED IN IDIS FOR PUBLIC SERVICES 28 PS UNLIQUIDATED OBLIGATIONS AT END OF CURRENT PROGRAM YEAR 29 PS UNLIQUIDATED OBLIGATIONS AT END OF PREVIOUS PROGRAM YEAR 30 ADJUSTMENT TO COMPUTE TOTAL PS OBLIGATIONS 31 TOTAL PS OBLIGATIONS (LINE 27 + LINE 28 - LINE 29 + LINE 30) 32 ENTITLEMENT GRANT 33 PRIOR YEAR PROGRAM INCOME 34 ADJUSTMENT TO COMPUTE TOTAL SUBJECT TO PS CAP 35 TOTAL SUBJECT TO PS CAP (SUM, LINES 32-34) 36 PERCENT FUNDS OBLIGATED FOR PS ACTIVITIES (LINE 31/LINE 35) PART V: PLANNING AND ADMINISTRATION (PA) CAP 37 DISBURSED IN IDIS FOR PLANNING/ADMINISTRATION 38 PA UNLIQUIDATED OBLIGATIONS AT END OF CURRENT PROGRAM YEAR	0.00 0.00 0.00% 79,975.24 8,019.89 16,415.36 0.00 71,579.77 465,934.00 10,869.53 (80.26) 476,723.27 15.01% 112,573.87 33,649.23 46,131.06
23 PROGRAM YEARS(PY) COVERED IN CERTIFICATION 24 CUMULATIVE NET EXPENDITURES SUBJECT TO LOW/MOD BENEFIT CALCULATION 25 CUMULATIVE EXPENDITURES BENEFITING LOW/MOD PERSONS 26 PERCENT BENEFIT TO LOW/MOD PERSONS (LINE 25/LINE 24) PART IV: PUBLIC SERVICE (PS) CAP CALCULATIONS 27 DISBURSED IN IDIS FOR PUBLIC SERVICES 28 PS UNLIQUIDATED OBLIGATIONS AT END OF CURRENT PROGRAM YEAR 29 PS UNLIQUIDATED OBLIGATIONS AT END OF PREVIOUS PROGRAM YEAR 30 ADJUSTMENT TO COMPUTE TOTAL PS OBLIGATIONS 31 TOTAL PS OBLIGATIONS (LINE 27 + LINE 28 - LINE 29 + LINE 30) 32 ENTITLEMENT GRANT 33 PRIOR YEAR PROGRAM INCOME 34 ADJUSTMENT TO COMPUTE TOTAL SUBJECT TO PS CAP 35 TOTAL SUBJECT TO PS CAP (SUM, LINES 32-34) 36 PERCENT FUNDS OBLIGATED FOR PS ACTIVITIES (LINE 31/LINE 35) PART V: PLANNING AND ADMINISTRATION (PA) CAP 37 DISBURSED IN IDIS FOR PLANNING/ADMINISTRATION 38 PA UNLIQUIDATED OBLIGATIONS AT END OF CURRENT PROGRAM YEAR 40 ADJUSTMENT TO COMPUTE TOTAL PA OBLIGATIONS	0.00 0.00 0.00% 79,975.24 8,019.89 16,415.36 0.00 71,579.77 465,934.00 10,869.53 (80.26) 476,723.27 15.01% 112,573.87 33,649.23 46,131.06 0.00
23 PROGRAM YEARS(PY) COVERED IN CERTIFICATION 24 CUMULATIVE NET EXPENDITURES SUBJECT TO LOW/MOD BENEFIT CALCULATION 25 CUMULATIVE EXPENDITURES BENEFITING LOW/MOD PERSONS 26 PERCENT BENEFIT TO LOW/MOD PERSONS (LINE 25/LINE 24) PART IV: PUBLIC SERVICE (PS) CAP CALCULATIONS 27 DISBURSED IN IDIS FOR PUBLIC SERVICES 28 PS UNLIQUIDATED OBLIGATIONS AT END OF CURRENT PROGRAM YEAR 29 PS UNLIQUIDATED OBLIGATIONS AT END OF PREVIOUS PROGRAM YEAR 30 ADJUSTMENT TO COMPUTE TOTAL PS OBLIGATIONS 31 TOTAL PS OBLIGATIONS (LINE 27 + LINE 28 - LINE 29 + LINE 30) 32 ENTITLEMENT GRANT 33 PRIOR YEAR PROGRAM INCOME 34 ADJUSTMENT TO COMPUTE TOTAL SUBJECT TO PS CAP 35 TOTAL SUBJECT TO PS CAP (SUM, LINES 32-34) 36 PERCENT FUNDS OBLIGATED FOR PS ACTIVITIES (LINE 31/LINE 35) PART V: PLANNING AND ADMINISTRATION (PA) CAP 37 DISBURSED IN IDIS FOR PLANNING/ADMINISTRATION 38 PA UNLIQUIDATED OBLIGATIONS AT END OF CURRENT PROGRAM YEAR 40 ADJUSTMENT TO COMPUTE TOTAL PA OBLIGATIONS 41 TOTAL PA OBLIGATIONS (LINE 37 + LINE 39 + LINE 40)	0.00 0.00 0.00% 79,975.24 8,019.89 16,415.36 0.00 71,579.77 465,934.00 10,869.53 (80.26) 476,723.27 15.01% 112,573.87 33,649.23 46,131.06 0.00 100,092.04
23 PROGRAM YEARS(PY) COVERED IN CERTIFICATION 24 CUMULATIVE NET EXPENDITURES SUBJECT TO LOW/MOD BENEFIT CALCULATION 25 CUMULATIVE EXPENDITURES BENEFITING LOW/MOD PERSONS 26 PERCENT BENEFIT TO LOW/MOD PERSONS (LINE 25/LINE 24) PART IV: PUBLIC SERVICE (PS) CAP CALCULATIONS 27 DISBURSED IN IDIS FOR PUBLIC SERVICES 28 PS UNLIQUIDATED OBLIGATIONS AT END OF CURRENT PROGRAM YEAR 29 PS UNLIQUIDATED OBLIGATIONS AT END OF PREVIOUS PROGRAM YEAR 30 ADJUSTMENT TO COMPUTE TOTAL PS OBLIGATIONS 31 TOTAL PS OBLIGATIONS (LINE 27 + LINE 28 - LINE 29 + LINE 30) 32 ENTITLEMENT GRANT 33 PRIOR YEAR PROGRAM INCOME 34 ADJUSTMENT TO COMPUTE TOTAL SUBJECT TO PS CAP 35 TOTAL SUBJECT TO PS CAP (SUM, LINES 32-34) 36 PERCENT FUNDS OBLIGATED FOR PS ACTIVITIES (LINE 31/LINE 35) PART V: PLANNING AND ADMINISTRATION (PA) CAP 37 DISBURSED IN IDIS FOR PLANNING/ADMINISTRATION 38 PA UNLIQUIDATED OBLIGATIONS AT END OF CURRENT PROGRAM YEAR 40 ADJUSTMENT TO COMPUTE TOTAL PA OBLIGATIONS 41 TOTAL PA OBLIGATIONS (LINE 37 + LINE 38 - LINE 39 +LINE 40) 42 ENTITLEMENT GRANT	0.00 0.00 0.00% 79,975.24 8,019.89 16,415.36 0.00 71,579.77 465,934.00 10,869.53 (80.26) 476,723.27 15.01% 112,573.87 33,649.23 46,131.06 0.00 100,092.04 465,934.00
23 PROGRAM YEARS(PY) COVERED IN CERTIFICATION 24 CUMULATIVE NET EXPENDITURES SUBJECT TO LOW/MOD BENEFIT CALCULATION 25 CUMULATIVE EXPENDITURES BENEFITING LOW/MOD PERSONS 26 PERCENT BENEFIT TO LOW/MOD PERSONS (LINE 25/LINE 24) PART IV: PUBLIC SERVICE (PS) CAP CALCULATIONS 27 DISBURSED IN IDIS FOR PUBLIC SERVICES 28 PS UNLIQUIDATED OBLIGATIONS AT END OF CURRENT PROGRAM YEAR 29 PS UNLIQUIDATED OBLIGATIONS AT END OF PREVIOUS PROGRAM YEAR 30 ADJUSTMENT TO COMPUTE TOTAL PS OBLIGATIONS 31 TOTAL PS OBLIGATIONS (LINE 27 + LINE 28 - LINE 29 + LINE 30) 32 ENTITLEMENT GRANT 33 PRIOR YEAR PROGRAM INCOME 34 ADJUSTMENT TO COMPUTE TOTAL SUBJECT TO PS CAP 35 TOTAL SUBJECT TO PS CAP (SUM, LINES 32-34) 36 PERCENT FUNDS OBLIGATED FOR PS ACTIVITIES (LINE 31/LINE 35) PART V: PLANNING AND ADMINISTRATION (PA) CAP 37 DISBURSED IN IDIS FOR PLANNING/ADMINISTRATION 38 PA UNLIQUIDATED OBLIGATIONS AT END OF PREVIOUS PROGRAM YEAR 40 ADJUSTMENT TO COMPUTE TOTAL PA OBLIGATIONS 41 TOTAL PA OBLIGATIONS (LINE 37 + LINE 38 - LINE 39 +LINE 40) 42 ENTITLEMENT GRANT 43 CURRENT YEAR PROGRAM INCOME	0.00 0.00 0.00% 79,975.24 8,019.89 16,415.36 0.00 71,579.77 465,934.00 10,869.53 (80.26) 476,723.27 15.01% 112,573.87 33,649.23 46,131.06 0.00 100,092.04 465,934.00 100,263.15
23 PROGRAM YEARS(PY) COVERED IN CERTIFICATION 24 CUMULATIVE NET EXPENDITURES SUBJECT TO LOW/MOD BENEFIT CALCULATION 25 CUMULATIVE EXPENDITURES BENEFITING LOW/MOD PERSONS 26 PERCENT BENEFIT TO LOW/MOD PERSONS (LINE 25/LINE 24) PART IV: PUBLIC SERVICE (PS) CAP CALCULATIONS 27 DISBURSED IN IDIS FOR PUBLIC SERVICES 28 PS UNLIQUIDATED OBLIGATIONS AT END OF CURRENT PROGRAM YEAR 29 PS UNLIQUIDATED OBLIGATIONS AT END OF PREVIOUS PROGRAM YEAR 30 ADJUSTMENT TO COMPUTE TOTAL PS OBLIGATIONS 31 TOTAL PS OBLIGATIONS (LINE 27 + LINE 28 - LINE 29 + LINE 30) 32 ENTITILEMENT GRANT 33 PRIOR YEAR PROGRAM INCOME 34 ADJUSTMENT TO COMPUTE TOTAL SUBJECT TO PS CAP 35 TOTAL SUBJECT TO PS CAP (SUM, LINES 32-34) 36 PERCENT FUNDS OBLIGATED FOR PS ACTIVITIES (LINE 31/LINE 35) PART V: PLANNING AND ADMINISTRATION (PA) CAP 37 DISBURSED IN IDIS FOR PLANNING/ADMINISTRATION 38 PA UNLIQUIDATED OBLIGATIONS AT END OF CURRENT PROGRAM YEAR 39 PA UNLIQUIDATED OBLIGATIONS AT END OF PREVIOUS PROGRAM YEAR 40 ADJUSTMENT TO COMPUTE TOTAL PA OBLIGATIONS 41 TOTAL PA OBLIGATIONS (LINE 37 + LINE 38 - LINE 39 + LINE 40) 42 ENTITILEMENT GRANT 43 CURRENT YEAR PROGRAM INCOME 44 ADJUSTMENT TO COMPUTE TOTAL SUBJECT TO PA CAP	0.00 0.00 0.00% 79,975.24 8,019.89 16,415.36 0.00 71,579.77 465,934.00 10,869.53 (80.26) 476,723.27 15.01% 112,573.87 33,649.23 46,131.06 0.00 100,092.04 465,934.00 100,263.15 0.00
23 PROGRAM YEARS(PY) COVERED IN CERTIFICATION 24 CUMULATIVE NET EXPENDITURES SUBJECT TO LOW/MOD BENEFIT CALCULATION 25 CUMULATIVE EXPENDITURES BENEFITING LOW/MOD PERSONS 26 PERCENT BENEFIT TO LOW/MOD PERSONS (LINE 25/LINE 24) PART IV: PUBLIC SERVICE (PS) CAP CALCULATIONS 27 DISBURSED IN IDIS FOR PUBLIC SERVICES 28 PS UNLIQUIDATED OBLIGATIONS AT END OF CURRENT PROGRAM YEAR 29 PS UNLIQUIDATED OBLIGATIONS AT END OF PREVIOUS PROGRAM YEAR 30 ADJUSTMENT TO COMPUTE TOTAL PS OBLIGATIONS 31 TOTAL PS OBLIGATIONS (LINE 27 + LINE 28 - LINE 29 + LINE 30) 32 ENTITLEMENT GRANT 33 PRIOR YEAR PROGRAM INCOME 34 ADJUSTMENT TO COMPUTE TOTAL SUBJECT TO PS CAP 35 TOTAL SUBJECT TO PS CAP (SUM, LINES 32-34) 36 PERCENT FUNDS OBLIGATED FOR PS ACTIVITIES (LINE 31/LINE 35) PART V: PLANNING AND ADMINISTRATION (PA) CAP 37 DISBURSED IN IDIS FOR PLANNING/ADMINISTRATION 38 PA UNLIQUIDATED OBLIGATIONS AT END OF PREVIOUS PROGRAM YEAR 40 ADJUSTMENT TO COMPUTE TOTAL PA OBLIGATIONS 41 TOTAL PA OBLIGATIONS (LINE 37 + LINE 38 - LINE 39 +LINE 40) 42 ENTITLEMENT GRANT 43 CURRENT YEAR PROGRAM INCOME	0.00 0.00 0.00% 79,975.24 8,019.89 16,415.36 0.00 71,579.77 465,934.00 10,869.53 (80.26) 476,723.27 15.01% 112,573.87 33,649.23 46,131.06 0.00 100,092.04 465,934.00 100,263.15



Office of Community Planning and Development U.S. Department of Housing and Urban Development Integrated Disbursement and Information System

grated Disbursement and Information System PR26 - CDBG Financial Summary Report DATE:

TIME:

PAGE:

06-19-13

15:08

2

Program Year 2012 RAPID CITY , SD

LINE 17 DETAIL: ACTIVITIES TO CONSIDER IN DETERMINING THE AMOUNT TO ENTER ON LINE 17

Report returned no data.

LINE 18 DETAIL: ACTIVITIES TO CONSIDER IN DETERMINING THE AMOUNT TO ENTER ON LINE 18

Plan Year	IDIS Project	IDIS Activity	Activity Name	Matrix Code	National Objective	Drawn Amount
2011	4	372	Replace roof on apartment building	14B	LMH	\$5,703.00
Total						\$5,703.00

LINE 19 DETAIL: ACTIVITIES INCLUDED IN THE COMPUTATION OF LINE 19

Plan Year	IDIS Project	IDIS Activity	Voucher Number	Activity Name	Matrix Code	National Objective	Drawn Amount
2010	2	328	5421615	City of Rapid City - Neighborhood Rest Loan	14A	LMH	\$6,936.00
2010	2	328	5444829	City of Rapid City - Neighborhood Rest Loan	14A	LMH	\$6,236.74
2010	2	328	5450485	City of Rapid City - Neighborhood Rest Loan	14A	LMH	\$4,880.70
2010	2	328	5469579	City of Rapid City - Neighborhood Rest Loan	14A	LMH	\$4,600.20
2010	4	331	5519002	RCCDC-Down Payment/Closing Cost & Acquisition	13	LMH	\$20,929.04
2010	4	332	5519002	RCCDC-Program Delivery Costs	13	LMH	\$484.51
2010	10	340	5450485	WELLSPRING-provide two activity rooms	03Q	LMC	\$4,855.00
2011	3	359	5485732	Dakota Land Trust - Property acquisition	01	LMH	\$34,248.00
2011	3	359	5534938	Dakota Land Trust - Property acquisition	01	LMH	\$15,752.00
2011	5	361	5421615	Teton - Down Payment and Closing Cost Assistance	13	LMH	\$10,618.48
2011	5	361	5492229	Teton - Down Payment and Closing Cost Assistance	13	LMH	\$4,693.64
2011	6	363	5432609	Handicap Accessibility Rehab Projects	14A	LMH	\$11,557.92
2011	8	365	5421615	BMS - Prescription Medication Program	050	LMC	\$2,251.82
2011	11	368	5421615	Rent, mortgage and utility bill and deposit assistance	05Q	LMC	\$4,447.19
2011	11	368	5427625	Rent, mortgage and utility bill and deposit assistance	05Q	LMC	\$622.25
2011	11	368	5480178	Rent, mortgage and utility bill and deposit assistance	05Q	LMC	\$31.96
2011	13	370	5421615	YFS - Counseling Fees	05D	LMC	\$83.75
2012	2	375	5492229	NRLP Rehab Loans and Grants	14A	LMH	\$789.75
2012	2	376	5485732	Rehabilitation Loan Program - 0% interest	14A	LMH	\$7,000.00
2012	2	376	5492229	Rehabilitation Loan Program - 0% interest	14A	LMH	\$13,902.16
2012	2	377	5485732	Rehabilitation Loans - 3%	14A	LMH	\$1,487.15
2012	3	379	5496117	Habitat - Property Acquisition	01	LMH	\$23,397.00
2012	4	382	5534938	DLT - Property acquisition	01	LMH	\$42,522.75
2012	5	387	5519002	RCCDC - Program Delivery Costs	01	LMH	\$5,250.00
2012	7	390	5524088	CLSC - Lighting/Air Conditioner/Wall Rehab	03A	LMC	\$48,386.51
2012	8	391	5510848	Cornerstone Kitchen Remodel	03C	LMC	\$36,343.13
2012	8	391	5519002	Cornerstone Kitchen Remodel	03C	LMC	\$76,347.58
2012	9	392	5534938	Goodwill Industries - Handicap Accessible Door	03	LMC	\$5,000.00
2012	10	393	5510848	LSS/SS - Central Fire Alarm System	03C	LMC	\$6,445.00
2012	11	394	5492229	Minneluzahan - Airconditioning/Heating Units	03A	LMC	\$60,183.25
2012	12	395	5507536	WAVI - Drainage Foundation Repair	03C	LMC	\$1,970.64
2012	13	396	5492229	BMS - Medications Program	050	LMC	\$20,660.88
2012	13	396	5502252	BMS - Medications Program	050	LMC	\$3,746.25
2012	13	396	5510848	BMS - Medications Program	050	LMC	\$3,394.13
2012	13	396	5524088	BMS - Medications Program	050	LMC	\$3,387.54
2012	13	396	5534938	BMS - Medications Program	050	LMC	\$3,723.79
2012	13	396	5545741	BMS - Medications Program	050	LMC	\$3,186.94
2012	14	397	5469579	DPLS - Civil Legal Services for LMI People	05C	LMC	\$1,699.25
2012	14	397	5485732	DPLS - Civil Legal Services for LMI People	05C	LMC	\$1,536.50
2012	14	397	5496117	DPLS - Civil Legal Services for LMI People	05C	LMC	\$306.00
2012	14	397	5524088	DPLS - Civil Legal Services for LMI People	05C	LMC	\$1,458.25
2012	15	398	5480178	HelpLine 211 Service	05	LMC	\$2,779.57
2012	15	398	5492229	HelpLine 211 Service	05	LMC	\$511.72
2012	15	398	5496117	HelpLine 211 Service	05	LMC	\$511.72



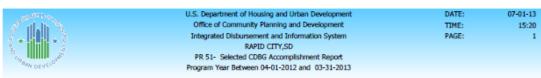
Office of Community Planning and Development U.S. Department of Housing and Urban Development Integrated Disbursement and Information System PR26 - CDBG Financial Summary Report

DATE: 06-19-13 TIME: 15:08 PAGE:

Program Year 2012 RAPID CITY, SD

Plan Year	IDIS Project	IDIS Activity	Voucher Number	Activity Name	Matrix Code	National Objective	Drawn Amount
2012	15	398	5510848	HelpLine 211 Service	05	LMC	\$290.75
2012	15	398	5519002	HelpLine 211 Service	05	LMC	\$290.75
2012	15	398	5534938	HelpLine 211 Service	05	LMC	\$337.27
2012	15	398	5545741	HelpLine 211 Service	05	LMC	\$278.22
2012	16	399	5480178	Salvation Army - Utility Assistance	05Q	LMC	\$3,243.00
2012	16	399	5492229	Salvation Army - Utility Assistance	05Q	LMC	\$4,676.74
2012	17	400	5502252	VOA Rent Assistance Program	05Q	LMC	\$1,528.00
2012	17	400	5519002	VOA Rent Assistance Program	05Q	LMC	\$160.36
2012	17	400	5519003	VOA Rent Assistance Program	05Q	LMC	\$4,830.64
2012	18	401	5507536	WAVI - Shelter Services	05G	LMC	\$5,000.00
2012	19	402	5464536	YFS - Counseling and Intervention Services	05D	LMC	\$760.00
2012	19	402	5485732	YFS - Counseling and Intervention Services	05D	LMC	\$760.00
2012	19	402	5496117	YFS - Counseling and Intervention Services	05D	LMC	\$950.00
2012	19	402	5510848	YFS - Counseling and Intervention Services	05D	LMC	\$1,330.00
2012	19	402	5519002	YFS - Counseling and Intervention Services	05D	LMC	\$760.00
2012	19	402	5528799	YFS - Counseling and Intervention Services	05D	LMC	\$440.00
Total							\$534,792.39

192



		HOUSING	
Matrix Code	Eligible Activity	Number of Househo	lds Assisted
13	Direct Homeownership Assistance		11
14A	Rehab; Single-Unit Residential		7
14B	Rehab; Multi-Unit Residential		16
		Total Number of Households Assisted:	34
		PUBLIC SERVICES	
Matrix Code	Eligible Activity	Number of Persons	Benefitting
05	Public Services (General)		457
05C	Legal Services		123
05D	Youth Services		23
05G	Battered and Abused Spouses		1,920
050	Mental Health Services		748
05Q	Subsistence Payment		69
		Total Number of Persons Benefitting:	3,340
		PUBLIC IMPROVEMENTS	
Matrix Code	Eligible Activity	Number of Persons	Benefitting
03	Public Facilities and Improvement (General)		6,919
03A	Senior Centers		6,976
03C	Homeless Facilities (not operating costs)		13,059

Total Number of Persons Benefitting:

26,954

* I	ENT _{Oe}	Office of Community Planning and Development		DATE:	06-13-13
88 M	1 h. **	U.S. Department of Housing and Urban Development		TIME:	14:4
g (1)		Integrated Disbursement and Information System		PAGE:	
⊃ ★	* 0	Expenditure Report			
3	<u></u>	Use of CDBG Funds by RAPID CITY,SD			
URBAN	DEVELOPE	from 04-01-2012 to 03-31-2013			
	DL.	110111 04 01 2012 10 03 31 2013			
Matrix	Activity			Percent	
Code	Group	Matrix Code Name	Disbursements	of Total	
01	AC	Acquisition of Real Property	121,169.75	18.55%	
Subtota	al for : Acqu	isition	121,169.75	18.55%	
13	HR	Direct Homeownership Assistance	36,725.67	5.62%	
14A	HR	Rehab; Single-Unit Residential	57,390.62	8.79%	
14B	HR	Rehab; Multi-Unit Residential	5,703.00	0.87%	
Subtota	al for : Hous	ing	99,819.29	15.28%	
03	PI	Public Facilities and Improvement (General)	5,000.00	0.77%	
03A	PI	Senior Centers	108,569.76	16.62%	
03C	PI	Homeless Facilities (not operating costs)	121,106.35	18.54%	
030	PI	Abused and Neglected Children Facilities	4,855.00	0.74%	
_		c Facilities and Improvements	239,531.11	36.68%	
		•			
05	PS	Public Services (General)	5,000.00	0.77%	
05C	PS	Legal Services	5,000.00	0.77%	
05D	PS	Youth Services	5,083.75	0.78%	
05G	PS	Battered and Abused Spouses	5,000.00	0.77%	
050	PS	Mental Health Services	40,351.35	6.18%	
05Q	PS	Subsistence Payment	19,540.14	2.99%	
Subtota	al for : Publi	c Services	79,975.24	12.25%	
21A	AP	General Program Administration	112,573.87	17.24%	
Subtota	al for : Gene	ral Administration and Planning	112,573.87	17.24%	
Total D	isbursemen	ts	653,069.26	100.00%	



U.S. Department of Housing and Urban Development Office of Community Planning and Development Integrated Disbursement and Information System CDBG Community Development Block Grant Performance Profile

PR54 - RAPID CITY,SD

Program Year From 04-01-2012 To 03-31-2013

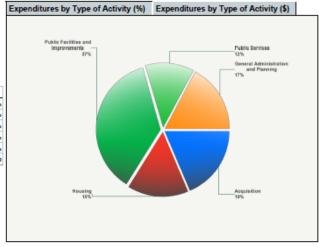
Program Year 2012 Funds

2012 CDBG Allocation	\$465,934.00
Program Income Receipted During Program Year 2012	\$100,263.15

Total Available 1 \$566,197.15

Expenditures²

Type of Activity	Expenditure	Percentage
Acquisition	\$121,169.75	18.55%
Housing	\$99,819.29	15.28%
Public Facilities and Improvements	\$239,531.11	36.68%
Public Services	\$79,975.24	12.25%
General Administration and Planning	\$112,573.87	17.24%
Total	\$653,069.26	100.00%



DATE:

TIME:

PAGE:

07-01-13

15:27

Timeliness

Timeliness Ratio - unexpended funds as percent of 2012 allocation 0.69

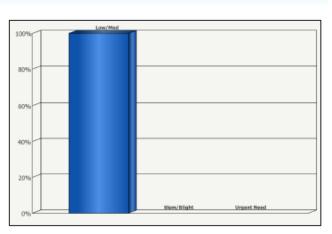


U.S. Department of Housing and Urban Development Office of Community Planning and Development Integrated Disbursement and Information System CDBG Community Development Block Grant Performance Profile PR54 - RAPID CITY,SD

Program Year From 04-01-2012 To 03-31-2013

Program Targeting

Percentage of Expenditures Assisting Low- and Moderate-Income Persons and Households Either Directly or On an Area Basis ³	100.00%
2 -Percentage of Expenditures That Benefit Low/Mod Income Areas	0.00%
3 -Percentage of Expenditures That Aid in The Prevention or Elimination of Slum or Blight	0.00%
4 -Percentage of Expenditures Addressing Urgent Needs	0.00%
5 -Funds Expended in Neighborhood (Community For State) Revitalization Strategy Areas and by Community Development Financial Institution. 6 -Percentage of Funds Expended in Neighborhood (Community For State)	\$0.00
Revitalization Strategy Areas and by Community Development Financial Institution	0.00%



DATE:

TIME:

PAGE:

07-01-13

15:27



U.S. Department of Housing and Urban Development Office of Community Planning and Development Integrated Disbursement and Information System CDBG Community Development Block Grant Performance Profile PR54 - RAPID CITY,SD

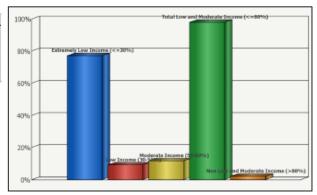
Program Year From 04-01-2012 To 03-31-2013

CDBG Beneficiaries by Racial/Ethnic Category⁴

Race	Total	Hispanic
White	60.68%	49.02%
Black/African American	1.63%	0.78%
Asian	0.56%	0.00%
American Indian/Alaskan Native	32.40%	35.69%
Native Hawaiian/Other Pacific Islander	0.21%	0.00%
American Indian/Alaskan Native & White	2.97%	14.51%
Asian & White	0.01%	0.00%
Black/African American & White	0.12%	0.00%
Amer. Indian/Alaskan Native & Black/African Amer.	0.07%	0.00%
Other multi-racial	1.34%	0.00%
Asian/Pacific Islander (valid until 03-31-04)	0.00%	0.00%
Hispanic (valid until 03-31-04)	0.00%	0.00%

Income of CDBG Beneficiaries

Income Level	Percentage
Extremely Low Income (<=30%)	77.14%
Low Income (30-50%)	9.10%
Moderate Income (50-80%)	11.69%
Total Low and Moderate Income (<=80%)	97.93%
Non Low and Moderate Income (>80%)	2.07%



07-01-13

15:27

DATE:

TIME:

PAGE:

Program Year 2012 Accomplishments



U.S. Department of Housing and Urban Development Office of Community Planning and Development Integrated Disbursement and Information System

CDBG Community Development Block Grant Performance Profile

DATE:

TIME:

PAGE:

07-01-13

15:27

PR54 - RAPID CITY,SD

Program Year From 04-01-2012 To 03-31-2013

Accomplishment	Number
Actual Jobs Created or Retained	0
Households Receiving Housing Assistance	41
Persons Assisted Directly, Primarily By Public Services and Public Facilities	24,795
Persons for Whom Services and Facilities were Available	0
Units Rehabilitated-Single Units	7
Units Rehabilitated-Multi Unit Housing	16

Funds Leveraged for Activities Completed

\$220,608.35

Notes

- 1 Also, additional funds may have been available from prior years.
- 2 The return of grant funds is not reflected in these expenditures.
- 3 Derived by dividing annual expenditures for low-and moderate-income activities by the total expenditures for all activities (excluding planning and administration, except when State planning activities have a national objective) during the program year.
- 4 For entitlement communities, these data are only for those activities that directly benefit low- and moderate-income persons or households. They do not include data for activities that provide assistance to low- and moderate-income persons on an area basis, activities that aid in the prevention and elimination of slums and blight, and activities that address urgent needs. For states, these data are reported for all activities that benefit low- and moderate-income persons or households, aid in the prevention and elimination of slums and blight, and address urgent needs.
- 5 This number represents the total number of persons/households for whom services/facilities were available for [in many cases] multiple area benefit activities as reported by grantees. A service or facility meeting the national objective of benefiting low- and moderate-income persons on an area basis is available to all residents of the area served by the activity. If one or more activities had the same or overlapping service areas, the number of persons served by each activity was used to calculate the total number served; e.g., if two activities providing different services had the same service area, the number of persons in the service area would be counted twice; once for each activity.


DEVELOPMENT CDBG - FY 2013

SF - 40 Community Partners Listing

Name	Select	Туре	Geographic Area
South Dakota Dept of			
Social Services	Public Institution	Public Service	State
Local Developers	Development	Planning/Public Housing	Landa di Salana
Black Hills Crisis Care	Developers	Planning/Public Housing	Jurisdiction
	РНД	D. A.K. Sandan	Jurisdiction
Center	РПА	Public Service	Jurisdiction
211 HelpLine! Center	Nonprofit	Public Service	Jurisdiction
Rapid City Economic			
Development Partnership	Nonprofit	Housing/Planning	Jurisdiction
Black Hills Regional			
Homeless Coalition	Nonprofit	Housing/Planning	Jurisdiction
		Neighborhood	
		Improvements/Public	
Churches	Other-Religion	Services	Jurisdiction
Love, Inc.	Nonprofit	Public Service	Jurisdiction
	<u> </u>		
United Way	Nonprofit	Public Service	State
Community Services			
Connections	Nonprofit	Public Service	Jurisdiction
Volunteers of America			
Dakotas	Nonprofit	Housing/Public Services	State
Goodwill Industries	Nonprofit	Education/Public Services	State
Veterans Administration	Public Institution	Planning/Public Services	Nation
Rapid City Regional		PHA/Planning/Public	
Hospital	Public Institution	Facilities	Regional
		Public	
		Services/Neighborhood	
		Improvements/	
Rapid City Police Dept.	Planning	homelessness	Jurisdiction

		Housing/Public	
		Services/Public Facilities,	
		Homeslessness,	
		Neighborhood	
Rapid City Fire Dept.	Planning	Improvements/Housing	Jurisdiction
		Public	
		Services/Neighborhood	
Horse Play Production		Improvements/	
Healing Center	Planning	homelessness	Jurisdiction
		Public	
		Services/Neighborhood	
		Improvements/	
Eagle Ridge Developers	Planning	homelessness	Jurisdiction
		Public	
		Services/Neighborhood	
Pennington County Sheriffs		Improvements/	
Dept.	Planning	homelessness	

CITIZEN PARTICIPATION PLAN



CITY OF RAPID CITY

COMMUNITY DEVELOPMENT BLOCK GRANT PROGRAM

City of Rapid City
300 Sixth Street
Rapid City, South Dakota 57701-2724
Phone (605) 394-4181

April, 2013

City of Rapid City, South Dakota

Page 1

CITIZEN PARTICIPATION PLAN FOR THE

CITY OF RAPID CITY

Table of Contents

I.	Introduction
II.	Adequate Information
III.	Submission of Views and Proposals
IV.	Consolidated Plan and Strategy
v.	Planning Process
VI.	Notice of Hearings/Meetings
VII.	Non-English Speaking – Hearing Impaired Residents
VIII.	Technical Assistance to Citizen Participants
IX.	Response to Proposals Submitted
x.	Responsibility for Conducting Hearings
XI.	Response to Complaints by Citizens
XII.	Amendments to Community Development Program
XIII.	Emergency Projects
XIV.	Monitoring and Evaluation of Community Development Program
XV.	Availability of Program and Related Information

Modification to Citizen Participation Plan

XVI.

I. THE CITIZEN PARTICIPANT PLAN

What is the Citizen Participation Plan?

The City of Rapid City utilizes the programs of various Federal and State agencies, including the U.S. Department of Housing and Urban Development to implement housing and community development related activities.

Rapid City recognizes the obligation to provide adequate information to citizens regarding those programs through which it may seek funding. Therefore, the City will insure that adequate information is provided to local citizens to evaluate various proposals. The City will create and maintain a proper forum to obtain citizen views on housing and community development related issues.

The City receives an annual CDBG grant from the U.S. Department of housing and Urban Development, resulting from its classification as an "entitlement" community. The City is also eligible to apply for supplemental funds under the Section 108 Loan Guarantee Program. The City may exercise its option to apply for Section 108 Loan Guarantee Program funding, and in so doing, will follow the procedures outlined in this Citizen Participation Plan. From time to time, the City may also apply for other forms of financial assistance in support of housing and community development initiatives, including federal HOME funds. In these circumstances, the City will follow the procedures outlined in this document.

The City recognizes that persons affected by public action should have a voice in policy formulation. Although the various housing and community development related activities are designed to have a long term beneficial effect on the community, these activities may also have an adverse impact on some individuals. Therefore, it is important that citizens know what is being planned and given an opportunity to present their views.

The City recognizes the need to consult and coordinate with appropriate public, nonprofit, and private agencies, such as the state and local jurisdictions, local public housing agencies participating in an approved Capital Fund Program, and among its own departments, to assure that its programs and plans are comprehensive and address all statutory requirements. It will also confer with social services agencies regarding the housing needs of children, elderly persons, persons with disabilities, homeless persons, and other categories of residents. The City will consult with the state and local health and child welfare agencies, and examine existing data on hazards and poisonings, including health department data on the addresses of housing units in which children have been identified as lead poisoned.

In order to comply with the spirit of program requirements relative to citizen participation, the City has developed this Citizen Participation Plan. Generally, the plan is designed to insure the involvement of affected persons and other concerned citizens, the openness and freedom of access to information, the adequate and timely presentation of pertinent data, the submission of views and proposals, and the continuity of citizen participation through each stage of the planning and execution of CDBG activities.

II. ADEQUATE INFORMATION

What kind of information does it provide?

The City shall provide for full public access of information pertaining to the CDBG program to citizens, public agencies, and other interested parties, including those most affected by proposed activities. Affirmative efforts will be made to make adequate information available to citizens, especially to those of low, very low, and extremely low income and to those residing in slum and blighted areas and in areas where funds from federal or state programs are proposed to be used. At the time the City initiates the process to seek specific funding, the following program information shall be provided:

- The total amount of funds expected to be available to the City for housing and community development activities;
- The range of eligible activities that may be undertaken with these funds;
- C. The estimated amount of funds proposed to be used for activities that will benefit low, very low, and extremely low income persons;
- The possibility of residential and/or commercial displacement resulting from program implementation and the plans for minimizing such displacement, and;
- E. The types and levels of assistance to be made available to persons displaced by contemplated activities.

Upon completion of an application for funding and submission of the application to the appropriate agency, the City shall publish a notice in a newspaper of general circulation if program regulation so require. The notice shall appear in both the *Rapid City Journal* and the *Native Sun*. The notice will indicate that the application has been submitted and is available to interested parties upon request. The City shall make copies of the appropriate documentation available at the C/SAC Building, 300 Sixth Street, Rapid City, South Dakota 57701-2724.

III. SUBMISSION OF VIEWS AND PROPOSALS

Who may comment on the information?

The City shall provide for and encourage the submission of citizens' views and proposals regarding the Community Development Program; particularly low and moderate income persons, residents of identified blighted areas, and residents of public housing. This includes submission of such views:

- A. Directly to the City during the planning period, and
- At other informal meetings if scheduled by the City prior to formal public hearings;
 and

C. At formal public hearings.

The City shall provide timely responses to all written proposal stating the reasons for the actions taken by the City on the proposal.

Whenever possible, the City will respond within fifteen (15) working days and, whenever practical, responses will be made prior to the consideration and action on the Community Development Program by the City Council of the City of Rapid City.

IV. THE CONSOLIDATED PLAN AND STRATEGY

What is the Consolidated Plan?

The Consolidated Plan and Strategy will address affordable housing, economic and community development needs, conservation of neighborhoods, economic stimulation, provision of public improvements and facilities, public services and related issues. The planning process will provide an opportunity for citizen participation in identifying and prioritizing needs and the development of an overall strategy in addressing said needs. Specific projects and activities designed to address needs will be incorporated in an annual plan for use of entitlement CDBG funds.

V. PLANNING PROCESS

What is the CP Planning Process?

The planning and preparation of the City's Consolidated Plan, along with the proposed use of annual entitlement funds, shall be carried out in accordance with applicable HUD requirements and will include the following:

- A. The assembly of affordable housing and community development information will be carried out as an on-going process to identify and prioritize City needs. Prior to the consolidated plan being presented to the public it will receive approval from the City Council.
- B. Conduct a minimum of two (2) public hearings during each consolidated program year to obtain the views of citizens and organizations prior to the commencement date of the City's consolidated program year. The first hearing shall be conducted to solicit citizen input for development of the proposed consolidated plan. The second hearing shall afford citizens an opportunity to comment and offer suggestions on the proposed consolidated plan prior to the action of the City Council and subsequent submission to HUD.

The hearings will be conducted at locations and times that provide ease of access for citizen attendance. Information presented by those in attendance will be used to identify and prioritize housing and community development needs and plan proposed projects and activities to address said needs.

- Conduct public meetings with local citizens and local agencies to review housing and community development needs.
- D. Meet with and/or communicate with public, nonprofit, and private agencies which may offer input on needs and/or projects and activities to address said needs.
- E. Provide a thirty (30) day review period on the proposed consolidated plan and strategy which include projects and activities to be undertaken with CDBG funds. The public notice shall identify locations where the proposed consolidated plan will be available for citizen review. During the review period, citizens may provide comments in writing to the City of Rapid City, 300 Sixth Street, Rapid City, South Dakota 57701-2724.
- F. A public hearing shall be conducted on the proposed consolidated plan and strategy (including the use of annual entitlement CDBG funds) during or following the thirty (30) day review period and shall contain a summary of the Proposed Consolidated Plan and annual entitlement submission. The notice shall also provide the expected date for action by the Rapid City governing body. All citizen comments shall be presented in writing prior to the public hearing or during the public hearing. Adequate time will be reserved to modify the proposed consolidated plan based on citizen comment prior to action of the City Council and submittal of the consolidated plan to HUD.
- G. The City may act on the consolidated plan and use of entitlement funds at any time following the thirty (30) day review period and after the second public hearing and prior to submittal of the consolidated plan and strategy to HUD.
- H. It is the policy of the City of Rapid City to carry out its Community Development Block Grant Program in a manner that minimizes the displacement of residents and businesses. However, in instances where displacement is unavoidable, information on the types and levels of assistance to be made available to persons displaced will be made available at the C/SAC Building.

VI. NOTICE OF HEARING AND MEETING

What opportunities are there for citizen's comments?

An initial hearing will be held to obtain the views of interested citizens and organizations regarding overall community development and housing needs, development of proposed activities, and a review of program performance. The second hearing will be held to obtain the views of interested citizens and organizations on the proposed use of CDBG funds and other elements of the consolidated plan.

Generally, hearings shall be held at the City/School Administration Center building.

However, the City has the option of conducting hearings in local neighborhood meeting places, such as local churches. Such hearings will be duly advertised. All public hearings will

be held in facilities that afford accessibility for persons with disabilities. At least fourteen (14) calendar days prior to any hearing, a notice shall be published in the non-legal section of a paper of general circulation. The notice will give the date, time, place and topics to be considered at the hearing.

Notices will also be sent to social service agencies and other public and semi-public groups which may have particular interest in or be affected by the proposed program. The City will work through these agencies and groups to encourage participation in the hearing process on the part of low, very low, and extremely low income persons who reside in areas where funds will be spent.

The City will also work with these agencies and groups to involve persons who reside in low, very low, or extremely low income neighborhoods. All notices of the second hearing will also contain a detailed description of the area or areas affected by the project activities in an effort to alert the residents of these areas of such proposals and to encourage their participation in the hearing process.

Copies of Plans will be made available at no cost to the public for review on the city web-site www.rcgov.org/pdfs/Community-Development and at the following locations:

Pennington County Housing and Redevelopment Commission 1805 Fulton St., Rapid City, SD 57702

Rapid City Public Library 610 Quincy St., Rapid City, SD 57701

Rapid City Public Library North General Beadle School, 10 Van Buren St., Rapid City, SD 57701

City/School Administration Center Information Desk, 300 6th Street, Rapid City, SD 57701

Community Development Division 333 6th St. Rapid City, SD 57701

The City encourages all organizations or groups representing affected residents to become involved in the citizen participation process. The City shall place such organizations or groups on its mailing list of representative groups and organizations. The City shall be responsible for maintaining a list of representative groups and organizations. This list shall be updated at the beginning of each program year. Additions to the list may be made by written request to the City stating the nature of the organizations services and why it should be included on the City's list of representative groups.

The City shall have the responsibility for calling meetings and hearings with citizens likely to be affected by activities undertaken by the City. The City shall also develop procedures for meetings and hearings for moderating such meetings.

VII. NON-ENGLISH SPEAKING AND PHYSICALLY DISABLED RESIDENTS

What is the City doing for non-English speaking residents and physically disabled residents?

The City will take such measures as are appropriate to accommodate the needs of non-English speaking and hearing impaired residents in the case of public hearings where a majority of the participants at the hearing are expected to be non-English speaking or hearing impaired residents. At a minimum, all handout material prepared for such hearings will be bi-lingual to accommodate the needs of the attendees. Secondly, the City may engage the services of a bi-lingual person to assist in presenting relevant information at the hearing, if such services are requested. In addition, the City will publish the Telephone Device for the Deaf (TDD) number so hearing impaired residents may have access to the information.

All meeting locations will be accessible to persons with disabilities. Materials will also be delivered in writing by mail to persons with disabilities, and may be delivered to the home if time is of essence, upon request. Persons requiring assistance, or interpretive services should contact the City at least five (5) days prior to the meeting date.

VIII. TECHNICAL ASSISTANCE

Is technical assistance available?

Technical assistance from the City or third party contractors to the City or its agencies will be provided to citizen participants, low, very low, and extremely low income groups or persons in order to enable them to understand the federal requirements associated with the CDBG program, such as Davis-Bacon Federal Labor Standards provisions, environmental policies, equal opportunity requirements, relocation provisions, etc. Technical assistance will also be provided to groups representative of persons of low, very low, and extremely low income, and extremely low income that request assistance in developing proposals. Such assistance will be made available upon request by interested citizens or organizations to the City. In addition, the City, through the public hearings, will review such program requirements and will have available for interested parties handout material dealing with technical program requirements so as to assure understanding. Furthermore, the City will provide interpretation services to any non-speaking person or hearing impaired persons who may require such assistance in understanding a particular program being planned or administered by the city.

IX. RESPONSE TO PROPOSALS SUBMITTED

How will the City respond to proposals submitted?

The City of Rapid City will respond in writing to all proposals submitted verbally or in writing at public hearings or meetings. The City's response to a request for activities or projects shall be made within fifteen (15) days from the date of the hearing or meeting, or prior to the meeting of the City Council to consider approval of the use of annual entitlements funds.

X. RESPONSIBILITY FOR CONDUCTING HEARINGS OR MEETINGS

Who is responsible for conducting hearings?

The City shall have the responsibility for conducting meetings and hearings relative to the Community Development Block Grant program. The City shall also develop procedures for meetings and hearings.

XI. RESPONSE TO COMPLAINTS SUBMITTED BY CITIZENS

How will the City respond to complaints by citizens?

The City of Rapid City will respond in writing to written citizen complaints related to the Community Development Program within fifteen (15) working days from receipt of such complaint.

All correspondence should be directed to:

City of Rapid City 300 Sixth Street Rapid City, SD 57701-2724

XII. AMENDMENT PROCESS

Can the city amend its programs?

The City must amend its approved program based upon one of the following decisions:

- A. To make substantial change in its allocation priorities; A substantial change in allocation priorities is defined as:
 - 1) A 50% change in the project if the project is funded at \$25,000 or less.
 - 2) A 25% change in the project if the project is funded at \$25,001 or more.
- B. To undertake an activity, using program funds (including program income), which was not previously described in an action plan or funding application.
- C. To not carry out an activity for which funding is approved; or
- D. To substantially change the purpose, scope, location or beneficiaries of an activity.

A substantial change is defined as the increase or decrease of more than 25% in the service area and/or class of beneficiaries.

In such instance, the City of Rapid City shall provide citizens with reasonable notice of, and opportunity to comment on, such proposed changes in its use of funds. The City will publish a notice in the non-legal section of a paper of general circulation of the proposed program change and give interested or affected citizens at least thirty (30) calendar days to submit comments on the amendment, prior to taking such amendment action. The City will notify the appropriate funding agency of the proposal and provide a description of any changes.

XIII. EMERGENCY PROJECTS

For emergency activities, it is the policy of the City Council of the City of Rapid City to grant a temporary waiver for the thirty (30) day "Citizen Review and Comment Period". The City will advertise the project for citizen comment concurrent with the start of the project.

In keeping with federal regulations, an emergency project can be defined as an emergency activity of recent origin in which existing conditions poses a serious and immediate threat to the health, safety, or welfare of the community. A subrecipient must submit certification from a qualified official stating the nature of the emergency and that it poses a serious threat to the community.

XIV. MONITORING AND EVALUATION OF COMMUNITY DEVELOPMENT PERFORMANCE

How will the Community Development Program be evaluated?

The City will provide full public access to program information. The City shall maintain the following data:

- A. Mailing and promotional material related to the Citizen Participation Process.
- B. Record of Hearing
- C. Key documents including prior statements, consolidated plan and strategy, approval letters, performance reports, evaluation reports, and other documents required by the Department of Housing and Urban Development.
- D. Copies of regulations and policy statements issued by the Department of Housing and Urban Development. All of the above data is available for inspection at the Community Development office at 333 6th Street, Rapid City, SD.

XV. MODIFICATION OF PLAN

Can this Plan be modified?

The citizen participation plan may be modified from time to time by the City provided such revisions are consistent with federal and state law, HUD's CDBG regulations, and administrative requirements covering citizen participation. Prior to any modification of the citizen participation plan, the City will publish a notice of modification of the plan in sufficient time to permit citizens to comment prior to approval by the City Council. The

notice shall be published in local newspapers of general circulation at least fourteen (14) days prior to the adoption of the modification by the City Council.

Any questions or comments on this plan or request for information should be directed to:

City of Rapid City Community Development Division 300 6th Street (Mail) 333 6th Street (Office) Rapid City, SD 57701-2724 (605) 394-4181

AFFIDAVIT OF PUBLICATION OF NEWSPAPER NOTICE OF PUBLIC HEARING

THE STATE OF SOUTH DAKOTA
COUNTY OF Penning ton
BEFORE ME, the undersigned authority, on this day personally appeared Christy Tillitts , publisher (OR REPRESENTATIVE) of Native Sun News , who, being by me duly sworn, upon oath deposes and says:
That the attached NOTICE OF PUBLIC HEARING was published in the NATIVE SUN NEWS, a newspaper published in the English language and of general circulation in the City of RAPID CITY, SOUTH DAKOTA and in the territory proposed to be annexed, which said territory is described in said NOTICE OF PUBLIC HEARING, in the following issue: 4/ 1/0/lane / , 20/3, and that the attached newspaper clipping is a true and correct copy of said published notice.
Signed: Cheity Tillett
SWORN TO AND SUBSCRIBED BEFORE ME, this the 23 day of January,
- Mahlfaldon
Notary Public in and for Pennington County, South Dakota
(SEANIGHELE L. HUOSON Notary Public SEAL South Dakots

PUBLIC NOTICE

30 Day Public Comment Period for Approval of the Recommended CDBG FY 2013 Annual Action Plan Funding Allocations

FY 2013 Community Development Block Grant Program Annual Action Plan Funding Allocations

City Council has given preliminary approval for funding allocations for the FY 2013 Community Development Block Grant Program. The City received funding requests totaling \$860,586. Allocations are based on receiving an estimated \$430,000 in CDBG funds and \$4,000 in program income. Allocation awards are based upon a formula using Census Data that is based on number of homeless people, number of people living below the poverty level, percentage of minority population and aging housing stock. Federal regulations allow the City to use up to 15% of their entitlement for public service activities (\$71,703). The City can approve less than this amount or may choose not to fund public service activities. Administration costs for the CDBG program may not exceed 20% of the entitlement grant (\$86,800). Comments on the City's proposed funding proposals for the CDBG FY 2013 Annual Action Plan will be received until 4:00 p.m. on February 7, 2013, at which time all comments received will be considered and any changes warranted will be made to the plan at the Legal & Finance meeting on February 13, 2013, prior to final approval of the City Council on February 18, 2013. Copies of the allocations for the FY 2013 CDBG Annual Action Plan are available on the City web site at www.rcgov.org, at the Community Resources Department, 300 6th St., Rapid City, SD 57701; the Community Development Division office at 333 6th St., Rapid City, SD 57701, and is on file for reference at the Rapid City Public Library and at the Pennington County Housing and Redevelopment Commission, 1805 Fulton, Rapid City, SD 57702. Any questions regarding the proposed Amendment to the FY 2013 Annual Action Plan or the FY 2011 Annual Action Plan should be directed to the Community Development Division at 394-4181.

Your window to Indian country

Affidavit of Publication

STATE OF SOUTH DAKOTA

County of Pennington

SS:

Brandyn Crawford being first duly sworn, upon his/her oath says: That he/she is now and was at all time hereinafter mentioned, an employee of the RAPID CITY JOURNAL, a corporation of Rapid City, South Dakota, the owner and publisher of the RAPID CITY JOURNAL, a legal and daily newspaper printed and published in Rapid City, in said County of Pennington, and has full and personal knowledge of all the facts herein stated as follows: that said newspaper is and at all of the times herein mentioned has been a legal and daily newspaper with a bonafide paid circulation of at least Two Hundred copies daily, and has been printed and published in the English language, at and within an office maintained by the owner and publisher thereof, at Rapid City, in said Pennington County, and has been admitted to the United States mail under the second class mailing privilege for at least one year prior to the publication herein mentioned; that the advertisement, a printed copy of which, taken from said Rapid City Journal, the paper in which the same was published, is attached to this sheet and made a part of this affidavit, was published in said paper once each successive the first publication of being on the that the fees charged for the bublication there of are Subscribed and sworn to before me this 🔄 Notary public

Display Ad

PUBLIC NOTICE

30 Day Public Comment Period for Approval of the Recommended CDBG FY 2013 Annual Action Plan Funding Allocations

FY 2013 Community Development Block Grant Program Annual Action Plan Funding Allocations

City Council has given preliminary approval for funding allocations for the FY 2013 Community Development Block Grant Program. The City received funding requests totaling \$860,586. Allocations are based on receiving an estimated \$430,000 in CDBG funds and \$4,000 in program income. Allocation awards are based upon a formula using Census Data that is based on number of homeless people, number of people living below the poverty level, percentage of minority population and aging housing stock. Federal regulations allow the City to use up to 15% of their entitlement for public service activities (\$71,703). The City can approve less than this amount or may choose not to fund public service activities. Administration costs for the CDBG program may not exceed 20% of the entitlement grant (\$86,800). Comments on the City's proposed funding proposals for the CDBG FY 2013 Annual Action Plan will be received until 4:00 p.m. on February 8, 2013, at which time all comments received will be considered and any changes warranted will be made to the plan at the Legal & Finance meeting on February 13, 2013, prior to final approval of the City Council on February 18, 2013. Copies of the allocations for the FY 2013 CDBG Annual Action Plan are available on the City web site at www.rcgov.org, at the Community Resources Department, 300 6th St., Rapid City, SD 57701; the Community Development Division office at 333 6th St., Rapid City, SD 57701, and is on file for reference at the Rapid City Public Library and at the Pennington County Housing and Redevelopment Commission, 1805 Fulton, Rapid City, SD 57702. Any questions regarding the proposed Amendment to the FY 2013 Annual Action Plan or the FY 2011 Annual Action Plan should be directed to the Community Development Division at 394-4181.

PUBLIC NOTICE COMMUNITY DEVELOPMENT BLOCK GRANT (CDBG) FUNDING APPLICATION TRAINING CLASS FOR FY 2013 FUNDING

Administration Center, 300 Sixth Street, 1st Floor Community Room, Rapid City, SD, from 19:00 a.m., to 11:00 a.m., for those persons wishing to learn more about the CDBG application process and how to apply for CDBG funds. The class will cover the National Objectives of the Flousing and Community Development Act of 1992, what types of activities are eligition is needed, how the applications how to fill out the application form, what information is needed, how the applications are reviewed, how to set goals and develop a logic model/file maintenance and review, and reporting requirements. There is no charge for this training class. Seating is limited so please RSVP to: Barbara Garcia, Community Development Manager, Community Development Division by phone, (605) 394-4181, or by email: barbara.garcia@rcgov.org by August 27, 2012.

THE CITY OF RAPID CITY IS ACCEPTING APPLICATIONS FOR COMMUNITY DEVELOPMENT BLOCK GRANT (CDBG) FUNDING FOR FISCAL YEAR 2013

The Community Development Division for the City of Rapid City will be accepting applications for the use of Community Development Block Grant funds for FY13. Projects or activities funded must meet the National Objectives of the Housing and Community Development Act of 1992, and be an eligible activity defined by the federal regulations. Funds can be utilized for projects and programs that benefit low- and moderate-income persons or to eliminate slums and blight. Eligible activities consist of, but are not limited to, acquisition, demolition or disposition of real property; relocation of individuals and businesses when federal funds are used for acquisition of publicly and privately owned property; special economic development activities; public service activities (limited to 15% of the City's entitlement grant); and, construction, reconstruction, rehabilitation or installation of public facilities and improvements. The City of Rapid City estimates that the FY13 Community Development Block Grant funds available will be \$450,000. Funding applications must be received by the City by 4:00 p.m. Monday, October 1, 2013. Interested perties having questions or desiring an application should contact the Community Development Division, 300 Sixth Street, Rapid City, SD 57701, at (605) 394-4181, or www.barbara.garcia@rcgov.org, or download the application from the City website: www.regov.org - Community Resources/Community Development Division/Applications.

(Published once at the approximate cost: \$134.61).

Aug. 18, 2012 - L20717559



Council Action

APPENDIX A Glossary of Terms

Affordable Housing: Under State and federal statutes, housing which costs no more than 30 percent of gross household income. Housing costs include rent or mortgage payments, utilities, taxes, insurance, homeowner association fees, and related costs.

AIDS and Related Diseases: The disease of acquired immunodeficiency syndrome or any conditions arising from the etiologic agent for acquired immunodeficiency syndrome.

Assisted Household or Person: For the purpose of identification of goals, an assisted household or person is one which during the period covered by the annual plan will receive benefits through the Federal funds, either alone or in conjunction with the investment of other public or private funds. The program funds providing the benefit(s) may be from any funding year or combined funding years.

- A renter is benefited fi the person takes occupancy of affordable housing that is newly acquired, newly rehabilitated, or newly constructed, and/or receives rental assistance through new budget authority.
- An existing homeowner is benefited during the year if the home's rehabilitation is completed.
- A first-time homebuyer is benefited if a home is purchased during the year.
- A homeless person is benefited during the year if the person becomes an occupant of transitional or permanent housing.
- A non-homeless person with special needs is considered as being benefited, however, only if the provision of supportive services is linked to the acquisition, rehabilitation, or new construction of a housing unit and/or the provision of rental assistance during the year.
- Households or persons who will benefit from more than one program activity must be counted only once.

To be included in the goals, the housing unit must, at a minimum, satisfy the HUD Section 8 Housing Quality Standards (see 24 CFR sections 5.703 and 982.401). See also, instructions for completing Table 3B of the CHAS and Table 1 of the Annual Performance Report.

Assisted Housing: Housing that has received subsidies (such as low interest loans, density bonuses, direct financial assistance, etc.) by federal, state, or local housing programs in exchange for restrictions requiring a certain number of housing units to be affordable to very low, low, and moderate income households.

At-Risk Housing: Assisted rental housing that is at risk of losing its status as housing affordable for very low, low, and moderate income residents due to the expiration of federal, state or local agreements.

Barrier Free: The term used to describe housing that complies with 1986 ANSI Standard A.117.1 which includes federal and private construction systems. This

reference is made because, unlike handicap accessible, barrier-free indicates that the home is fully accessible to an individual who utilizes a wheelchair.

Certification: A written assertion, based on supporting evidence, that must be kept available for inspection by HUD, but he Inspector General of HUD and by the public. The assertion shall be deemed to be accurate unless HUD determines otherwise, after inspecting the evidence and providing due notice an opportunity for comment.

CHAS: The Comprehensive Housing Affordability Strategy. Now combined with HUD program applications to comprise the Consolidated Plan.

CHDO (Community Housing Development Organization): A non-profit community-based and low-income community service organization that has, or intends to retain, staff with the capacity to develop affordable housing for the community it serves.

CIP - Capital Improvement Program

COC: Continuum of Care.

Committed: Generally means there has been a legally binding commitment of funds to a specific project to undertake specific activities.

Community Development Division: The City division responsible for administering the Community Development Block Grant Entitlement funds received from HUD.

Census: The official United States decennial enumeration of the population conducted by the federal government.

Chronic Homeless: A chronically homeless person is one who has been continuously homeless for one year or more or has been homeless four or more times within the past three years.

Community Development Block Grant (CDBG): A grant program administered by the U.S. Department of Housing and Urban Development (HUD). This grant allots money to cities and counties for housing rehabilitation and community development activities, including public facilities and economic development.

Condominium: A building or group of buildings in which units are owned individually, but the structure, common areas and facilities are owned by all owners on a proportional, undivided basis.

Consistent with the Consolidated Plan: A determination made by the governing jurisdiction that a program application meets the following criterion:

- The Annual Plan for that fiscal year's funding indicates the jurisdiction planned to apply for the program or was willing to support an application by another entity for the program;
- The location of activities is consistent with the geographic areas as specified in the plan; and
- The activities benefit a category of residents for which the jurisdiction's fiveyear strategy shows a priority.

Cost Burden > 30%: The extent to which gross housing costs, including utility costs, exceed 30 percent of gross income, based on data published by the U.S. Census Bureau.

Cost Burden > 50%: The extent to which gross housing costs, including utility costs, exceed 50 percent of gross income, based on data published by the U.S. Census Bureau.

Density: The number of dwelling units per unit of land. Density usually is expressed "per acre," e.g., a development with 100 units located on 20 acres has density of 5.0 units per acre.

Density Bonus: The allowance of additional residential units beyond the maximum for which the parcel is otherwise permitted usually in exchange for the provision or preservation of affordable housing units at the same site or at another location.

Development Impact Fees: A fee or charge imposed on developers to pay for a jurisdiction's costs of providing services to new development.

Development Right: The right granted to a land owner or other authorized party to improve a property. Such right is usually expressed in terms of a use and intensity allowed under existing zoning regulation. For example, a development right may specify the maximum number of residential dwelling units permitted per acre of land.

Dwelling Unit: One or more rooms, designed, occupied or intended for occupancy as separate living quarters, with cooking, sleeping and sanitary facilities provided within the unit for the exclusive use of a household.

Dwelling, Multi-family: A building containing two or more dwelling units for the use of individual households; an apartment or condominium building is an example of this dwelling unit type.

Dwelling, Single-family Attached: A one-family dwelling attached to one or more other one-family dwellings by a common vertical wall. Row houses and town homes are examples of this dwelling unit type.

Dwelling, Single-family Detached: A dwelling, not attached to any other dwelling, which is designed for and occupied by not more than one family and surrounded by open space or yards.

Economic Independence and Self-Sufficiency Programs: Programs undertaken by Public Housing Agencies (PHAs) to promote economic independence and self-sufficiency for participating families. Such programs may include Project Self-Sufficiency and Operation Bootstrap programs that originated under earlier Section 8 rental certificate and rental voucher initiatives, as well as the Family Self-Sufficiency program. In addition, PHAs may operate locally-developed programs or conduct a variety of special projects designed to promote economic independence and self-sufficiency.

Elderly Household: For HUD rental programs, elderly households are households of one- or two persons in which the head of the household or spouse is at least 62 years of age.

Elderly Person: A person who is at least 62 years of age.

Employer Mortgage Assistance Program (EMAP): This program provides down payment and closing cost assistance in the form of a second mortgage for homebuyers employed with a participating employer.

Emergency Shelter: An emergency shelter is a facility that provides shelter to homeless families and/or homeless individuals on a limited short-term basis.

Entitlement Cities: Metropolitan cities with a population of 50,000 or more who meet criteria, set by a formula, to apply for federal funds. An example of this is the Community Development Block Grant (CDBG) funds. In South Dakota Rapid City and Sioux Falls are Entitlement cities.

Existing Homeowner: An owner-occupant of residential property who holds legal title to the property and who uses the property as his/her principal residence.

Extremely Low-Income: Households whose incomes do not exceed 30 percent of the median household income for the area, as determined by HUD.

Fair Market Rent (FMR): Fair Market Rents (FMRs) are freely set rental rates defined by HUD as the median gross rents charged for available standard units in a county or Standard Metropolitan Statistical Area (SMSA). Fair Market Rents are used for the Section 8 Rental Program and other HUD programs.

Family: See definition in 24 CFR 5.403 (The National Affordable Housing Act definition required to be used in the CHAS rule differs from the Census definition). The Bureau of Census defines a family as a householder (head of household) and one or more other persons living in the same household who are related by birth, marriage or adoption. The term "household" is used in combination with the term "related" in the CHAS instructions, such as for Table 2, when compatibility with the Census definition of family (for reports and data available from the Census based upon that definition) is dictated. (See also Homeless Family)

Family Self-Sufficiency (FSS) Program: A program enacted by Section 554 of the National Affordable Housing Act which directs Public Housing Agencies (PHAs) and Indian Housing Authorities (IHAs) to use Section 8 assistance under the rental certificate and rental voucher programs, together with public and private resources to provide supportive services, to enable participating families to achieve economic independence and self-sufficiency.

Federal Preference for Admission: The preference given to otherwise eligible applicants under HUD's rental assistance programs who, at the time they seek housing assistance, are involuntarily displaced, living in substandard housing, or paying more than 50 percent of family income for rent. (see, for example, 24 CFR 92.253.)

First-Time Homebuyer: An individual or family who has not owned a home during the three-year period preceding the HUD-assisted purchase of a home that must be used as the principal residence of the homebuyer, except that any individual who is a displaced homemaker (as defined in 24 CFR 5.403) or a single parent (as defined in 24 CFR 92) may not be excluded from consideration as a first-time homebuyer on the basis that the individual, while a homemaker or married, owned a home with his or her spouse or resided in a home owned by the spouse.

Floor Area Ratio (FAR): The gross floor area of all buildings on a lot divided by the lot area; usually expressed as a numerical value (e.g., a building having 10,000 square feet of gross floor area located on a lot of 5,000 square feet in area has a floor area ratio of 2:1).

FmHA (Farmers Home Administration): The Farmers Home Administration, or programs it administers. FmHA has been reorganized and is now operating under the name USDA Rural Development (RD). It operated under the name Rural Economic and Community Development (RECD) for a period of time.

FMR (Fair Market Rent): See Fair Market Rent.

For Rent: Year round housing units which are vacant and offered/available for rent. (U.S. Census Definition)

For Sale: Year round housing units which are vacant and offered/available for sale only. (U.S. Census Definition)

Frail Elderly: An elderly person who has one or more limitations of Activities of Daily Living (ADL), i.e. eating, dressing, bathing, grooming, and household management activities. (See 24 CFR 891.205.)

Group Quarters: A facility which houses groups of unrelated persons not living in households (U.S. Census definition). Examples of group quarters include institutions, dormitories, shelters, military barracks, prisons, nursing homes,

assisted living facilities and other quarters, including single-room occupancy (SRO) housing, where 10 or more unrelated individuals are housed.

Home Mortgage Disclosure Act (HMDA): The Home Mortgage Disclosure Act requires larger lending institutions making home mortgage loans to publicly disclose the location and disposition of home purchase, refinance and improvement loans. Institutions subject to HMDA must also disclose the gender, race, and income of loan applicants.

HOME Program: The HOME Investment Partnership Act, Title II of the National Affordable Housing Act of 1990. HOME is a Federal program administered by HUD which provides formula grants to States and localities to fund activities that build, buy, and/or rehabilitate affordable housing for rent or home ownership or provide direct rental assistance to low-income people.

Homeless: Unsheltered homeless are families and individuals whose primary nighttime residence is a public or private place not designed for, or ordinarily used as, a regular sleeping accommodation for human beings (e.g., the street, sidewalks, cars, vacant and abandoned buildings). Sheltered homeless are families and persons whose primary nighttime residence is a supervised publicly or privately operated shelter (e.g., emergency, transitional, battered women, and homeless youth shelters; and commercial hotels or motels used to house the homeless).

Homeless Family: Family that includes at least one parent or guardian and one child under the age of 18, a homeless pregnant woman, or a homeless person in the process of securing legal custody of a person under the age of 18.

Homeless Individual: An unaccompanied youth (17 years or younger) or an adult (18 years or older) without children.

Homeless Youth: Un accompanied person 17 years of age or younger who is living in a situation described by terms "sheltered" or "unsheltered".

HOPE 1: The HOPE for Public and Indian Housing Homeownership Program, which is authorized by Title IV, Subtitle A of the National Affordable Housing Act.

HOPE 2: The HOPE for Homeownership of Multifamily Units Program, which is authorized by Title IV, Subtitle B of the National Affordable Housing Act.

HOPE 3: The HOPE for Homeownership of Single Family Homes Program, which is authorized by Title IV, Subtitle C of the National Affordable Housing Act.

HOPE 6: The HOPE VI Program was developed for severely distressed public housing to change the physical shape of public housing, establish positive incentives for resident self-sufficiency and comprehensive services that empower residents, lessen concentrations of poverty by promoting mixed-income communities, and forge partnerships with other agencies, local governments, non-profit organizations, and private business to leverage support.

Household: The US Census Bureau defines a household as all persons living in a housing unit whether or not they are related. A single person living in an apartment as well as a family living in a house is considered a household. Household does not include individuals living in dormitories, prisons, convalescent homes, or other group quarters.

Household Income: The total income of all the persons living in a household. Household income is commonly grouped into income categories based upon household size, and income, relative to the regional median family income. The following categories are used in the Housing Element:

- Extremely Low: Households earning less than 30% of County median family income;
- Very low: Households earning less than 50% of County median family income;
- Low: Households earning 51% to 80% of the County median family income;
- Moderate: Households earning 81% to 120% of County median family income;
- Above Moderate: Households earning above 120% of County median family income.

Housing Problems: Defined by HUD as a household which: (1) occupies a unit with physical defects (lacks complete kitchen or bathroom); (2) meets the definition of overcrowded; or (3) spends more than 30% of income on housing cost.

Housing Subsidy: Housing subsidies refer to government assistance aimed at reducing housing sales or rent prices to more affordable levels. Two general types of housing subsidy exist. Where a housing subsidy is linked to a particular house or apartment, housing subsidy is "project" or "unit" based. In Section 8 rental assistance programs the subsidy is provided to the family (called "tenant-based") who can then use the assistance to find suitable housing in the housing unit of their choice.

Housing Unit: A room, or group of rooms used by one or more individuals living separately from others in the structure, with direct access to the outside or to a public hall and containing separate toilet and kitchen facilities.

Housing Unit (U.S. Census definition): An occupied, or vacant house, apartment, or single room (SRO housing) that is intended as separate living quarters.

HTC: (Federal) Housing Tax Credit.

HUD: – Housing and Urban Development. See U.S. Department of Housing and Urban Development.

IMPACT: Individualized and Mobile Program of Assertive Community Treatment Program (IMPACT) is administered by the South Dakota Department of Hman Services' Division of Mental Health.

Institutions/Institutional: Group quarters for persons under care or custody.
(U.S. Census definition.)

Inclusionary Unit: An ownership or rental dwelling unit which is affordable (as defined by city council) as households with moderate, low or very-low incomes in perpetuity.

Large Household: A household with 5 or more members.

Large Related Household: Household of 5 or more persons which includes at least one person related to the householder by blood, marriage or adoption.

Lead-Based Paint Hazard: Any condition that causes exposure to lead from lead-contaminated dust, lead-contaminated soil, lead-contaminated paint that is deteriorated or present in accessible surfaces, friction surfaces, or impact surfaces that would result in adverse human health effects as established by the appropriate Federal agency. (Residential Lead-based Paint Hazard Reduction Act of 1992 definition.)

LMI Benefit: The number of Low-to-Moderate Income people to benefit from a project. Low-to-Moderate Income for the CDBG program is defined as persons with income below 80% of the HUD median income for household size for the area.

Low-Income: Households whose incomes do not exceed 80 percent of the median income for the area, as determined by HUD with adjustments for smaller and larger families, except that HUD may establish income ceilings higher or lower than 80 percent of the median for the area on the basis of HUD's findings that such variations are necessary because of prevailing levels of construction costs or fair market rents, or unusually high or low family incomes. NOTE: HUD income limits are updated annually and are available from the local HUD office.

Manufactured Housing: Housing that is constructed of manufactured components, assembled partly at the site rather than totally at the site. Also referred to as modular housing.

Market-Rate Housing: Housing which is available on the open market without any subsidy. The price for housing is determined by the market forces of supply and demand and varies by location.

Median Income: The annual income for each household size within a region which is defined annually by HUD. Half of the households in the region have incomes above the median and half have incomes below the median.

Metropolitan Area: A Metropolitan Statistical Area (MSA) as established by the Office of Management and Budget. This includes metropolitan cities and urban counties. In South Dakota this is Rapid City/Pennington County and Sioux Falls/Minnehaha and Lincoln County.

Metropolitan Statistical Area (MSA): See definition above for Metropolitan Area.

Mobile Home: A structure, transportable in one or more sections, which is at least 8 feet in width and 32 feet in length, is built on a permanent chassis and designed to be used as a dwelling unit when connected to the required utilities, either with or without a permanent foundation.

Moderate Income: Households whose incomes are between 81 percent and 95 percent of the median income for the area as determined by HUD, with adjustments for smaller or larger families, except that HUD may establish income ceilings higher or lower than 95 percent of the median for the area on the basis of HUD's findings that such variations are necessary because of prevailing levels of construction costs or fair market rents, or unusually high or low family incomes. (This definition is different than that for the CDBG program).

Moderate Income – CDBG Program: Households whose incomes are between 51 percent and 80 percent of the median income for the area as determined for household size by HUD.

Mortgage Revenue Bond (MRB): A state, county or city program providing financing for the development of housing through the sale of tax-exempt bonds.

MSA (Metropolitan Statistical Area): A Metropolitan Statistical Area (MSA) as established by the Office of Management and Budget. This includes metropolitan cities and urban counties. In South Dakota this is Rapid City/Pennington County and Sioux Falls/Minnehaha and Lincoln County.

Non-Elderly Household: A household which does not meet the definition of "Elderly Household", as defined above.

Non-Homeless Persons with Special Needs: Includes frail elderly persons, persons with AIDS, families with a person with a disability and families participating in organized programs to achieve economic self-sufficiency.

Non-Institutional: Group quarters for person not under care or custody. (U.S. Census definition used.)

Non-Metropolitan Area: An area which is not a metropolitan city and is not included as part of an urban county. This term applies to every community in South Dakota with the exception of Rapid City/Pennington County and Sioux Falls/Minnehaha County.

Non-Recreational Units: Those housing units which are considered a primary residence.

Occupied Housing Unit: A housing unit that is the usual place of residence of the occupant(s).

Other Household: A household of one or more persons that does not meet the definition of a Small Related household, Large Related household or Elderly household.

Other Income: Households whose incomes are between 51 percent and 80 percent of the median income for the area, as determined by HUD, with adjustments for smaller and larger families, except that HUD may establish income ceilings higher or lower than 80 percent of the median for the area on the basis of HUD's findings that such variations are necessary because of prevailing levels of construction costs or fair market rents, or unusually high or low family incomes.

Other Vacant: Vacant year round housing units that are not "For Rent" or "For Sale". This category would include "Awaiting Occupancy" or "Held".

Overcrowded: As defined by the U.S. Census, a household with greater than 1.01 persons per room, excluding bathrooms, kitchens, hallways, and porches. Severe overcrowding is defined as households with greater than 1.51 persons per room.

Overpayment: The extent to which gross housing costs, including utility costs, exceed 30 percent of gross household income, based on data published by the U.S. Census Bureau. Severe overpayment, or cost burden, exists if gross housing costs exceed 50 percent of gross income.

Owner: A household that owns the housing unit it occupies. (U.S. Census definition.)

Parcel: The basic unit of land entitlement. A designated area of land established by plat, subdivision, or otherwise legally defined and permitted to be used, or built upon.

PATH (Projects in the Assistance for the Transition from Homelessness Program): A federal program administered by the State Division of Mental Health targeted to individuals with severe mental illness. Recipients must be homeless or at-risk of becoming homeless.

Person with a Disability: A household composed of one or more persons, at least one of whom is an adult (a person of at least 18 years of age) who has a disability. A person shall be considered to have a disability if the person is determined to have a physical, mental or emotional impairment that:

- is expected to be of long-continued and indefinite duration;
- substantially impedes ability to live independently, and

 is of such a nature that the ability could be improved by more suitable housing conditions.

A person shall also be considered to have a disability if he or she has a developmental disability as defined in the Developmental Disabilities Assistance and Bill of Rights Act (42 U.S.C. 6001-6006). The term also includes the surviving member or members of any household described in the first sentence of this paragraph who were living in an assisted unit with the deceased member of the household at the time of his or her death.

Physical Defects: A housing unit lacking complete kitchen or bathroom (U.S. Census Definition). Jurisdictions may expand upon the Census definition.

Project-based (Rental) Assistance: Rental assistance provided for a project, not for a specific tenant. Tenants receiving project-based rental assistance give up the right to that assistance upon moving from the project.

Public Housing: A project-based low-rent housing program operated by independent local public housing authorities. A low-income family applies to the local public housing authority in the area in which they want to live.

RECD: Rural Economic and Community Development, formerly the Farmers Home Administration (FmHA), now the USDA Rural Development (RD).

Recreational Units: Those housing units which are not considered a primary residence but are constructed for recreational purposes. They are established as seasonal housing such as a cabin at a lake or a cabin in the Hills.

Rehabilitation: The upgrading of a building previously in a dilapidated or substandard condition for human habitation or use.

Rent Burden > 30% (Cost Burden): The extent to which gross rents, including utility costs, exceed 30 percent of gross income, based on data published by the U.S. Census Bureau.

Rent Burden > 50% (Severe Cost Burden): The extent to which gross rents, including utility costs, exceed 50 percent of gross income, based on data published by the U.S. Census Bureau.

Rental Assistance: Rental assistance payments provided as either project-based rental assistance or tenant-based rental assistance.

Renter: A household that rents the housing unit it occupies, including both units rented for cash and units occupied without cash payment of rent. (U.S. Census Definition)

Renter Occupied Unit: Any occupied housing unit that is not owner occupied, including units rented for cash and those occupied without payment of cash rent.

Section 215: Section 215 of Title II of the National Affordable Housing Act. Section 215 defines "affordable" housing projects under the HOME program.

Section 8 Rental Voucher/Certificate Program: A tenant-based rental assistance program that subsidizes a family's rent in a privately owned house or apartment. The program is administered by local public housing authorities. Assistance payments are based on 30 percent of household annual income. Households with incomes of 50 percent or below the area median income are eligible to participate in the program.

Senior: The Census Bureau defines a senior as a person who is 65 years or older. For persons of social security eligibility, a senior is defined as a person age 62 and older. Other age limits may be used for eligibility for housing assistance or retired communities.

Service Needs: The particular services required by special populations, typically including needs such as transportation, personal care, housekeeping, counseling, meals, case management, personal emergency response, and other services preventing premature institutionalization and assisting individuals to continue living independently.

Severe Cost Burden: See Cost Burden > 50%.

Severe Persistent Mental Illness (SPMI): A serious and persistent mental or emotional impairment that significantly limits a person's ability to live independently.

Sheltered & Sheltered homeless: Families and persons whose primary nighttime residence is a supervised publicly or privately operated shelter (e.g., emergency, transitional, battered women, and homeless youth shelters; and commercial hotels or motels used to house the homeless).

Small Household: Pursuant to HUD definition, a small household consists of two to four non-elderly persons.

Small Related: A household of 2 to 4 persons that includes at least one person related to the householder by birth, marriage, or adoption.

Special Needs Groups: Those segments of the population which have a more difficult time finding decent affordable housing due to special circumstances. Under California Housing Element statutes, these special needs groups consist of the elderly, people with disabilities, large families with five or more members, single-parent families with children, farm workers and the homeless. A jurisdiction may also choose to consider additional special needs groups in the Housing Element, such as students, military households, other groups present in their community.

Substandard Housing: Housing which does not meet the minimum standards in the State Housing Code. Jurisdictions may adopt more stringent local definitions of substandard housing. Substandard units which are structurally sound and for which the cost of rehabilitation is economically warranted are considered suitable for rehabilitation. Substandard units which are structurally unsound and for which the cost of rehabilitation is considered infeasible are considered in need of replacement.

Substantial Amendment: A major change in an approved housing strategy. It involves a change to the five-year strategy, which may be occasioned by a decision to undertake activities or programs inconsistent with that strategy.

Substantial Rehabilitation: Rehabilitation of residential property at an average cost for the project in excess of \$25,000 per dwelling unit.

Supportive Housing: Housing, including Housing Units and Group Quarters, that have a supportive environment and includes a planned service component.

Supportive Services: Services provided to residents of supportive housing for the purpose of facilitating the independence of residents. Some examples are case management, medical or psychological counseling and supervision, child care, transportation, and job training.

Supportive Service Need in Family Self Sufficiency (FSS) Plan: Services provided to residents of supportive housing for the purpose of facilitating the independence of residents. Some examples are case management, medical or psychological counseling and supervision, child care, transportation, remedial education, education for completion of secondary or post secondary schooling, preparation and counseling, substance abuse treatment and counseling, training in homemaking and parenting skills, money management, household management, counseling for homeownership, job development and placement follow-up assistance after job placement, job training, and other appropriate services.

Tenant-Based Rental Assistance: A form of rental assistance in which the assisted tenant may move from a dwelling unit with a right to continued assistance. The assistance is provided for the tenant, not for the project.

Total Vacant Housing Units: Unoccupied year round housing units. (U.S. Census definition)

Transitional Housing: Transitional housing is temporary (often six months to two years) housing for a homeless individual or family who is transitioning to permanent housing. Transitional housing often includes a supportive services component (e.g. job skills training, rehabilitation counseling, etc.) to allow individuals to gain necessary life skills in support of independent living.

Unsheltered: Families and individuals whose primary nighttime residence is a public or private place not designed for, or ordinarily used as, a regular sleeping accommodation for human beings (e.g. streets, parks, alleys).

U.S. Department of Housing and Urban Development (HUD): The cabinet level department of the federal government responsible for housing, housing assistance, and urban development at the national level. Housing programs administered through HUD include Community Development Block Grant (CDBG), HOME and Section 8, among others.

Vacant "Awaiting Occupancy" or "Held": Vacant year round housing units that have been rented or sold and are currently awaiting occupancy, and vacant year round housing units that are held by owners or renters for occasional use. (U.S. Census definition)

Vacant Housing Unit: Unoccupied year-round housing units that are available or intended for occupancy at any time during the year.

Very Low-Income: Households whose incomes do not exceed 50 percent of the median area income for the area, as determined by HUD, with adjustments for smaller and larger families and for areas with unusually high or low-incomes or where needed because of prevailing levels of construction costs or fair market rents. This term corresponds to low-income households in the CDBG Program. For the purposes of further distinguishing needs within this category, two subgroups - 0 to 30% (extremely low) and 31 to 50% (very low) of MHI have been established in the CHAS tables and narratives.

Worst-Case Needs: Unassisted, very low-income renter households who pay more than half of their income for rent, live in seriously substandard housing (which includes homeless people) or have been involuntarily displaced.

Year Round Housing Units: Occupied and vacant housing units intended for year round use. (U.S. Census definition) Housing units for seasonal or migratory use are excluded.

Zoning: A land use regulatory measure enacted by local government. Zoning district regulations governing lot size, building bulk, placement, and other development standards vary from district to district, but must be uniform within the same district. Each city and county adopts a zoning ordinance specifying these regulations.